# AEMO Operations Technology Roadmap

Executive Summary Document June 2022







#### **Important Notice**

#### Purpose

AEMO publishes this document for information purposes in connection with its Australian electricity system and market operation functions. The operational capability needs identified in this document are based on projections of power system development consistent with AEMO's most recent forecasting and planning reports prior to the time of publication.

#### **Disclaimer**

AEMO and CSIRO have made reasonable efforts to ensure the quality of the information in this document but cannot guarantee the accuracy or completeness of the information, forecasts and assumptions on which it is based. Anyone proposing to use the information in the publication should independently verify its accuracy, completeness and suitability for their purposes, and obtain advice from appropriate experts.

Accordingly, to the maximum extent permitted by law, AEMO, CSIRO and their officers, employees and consultants involved in the preparation of this document:

- Make no representation or warranty, express or implied, as to the currency, accuracy, reliability or completeness of the information in this document; and
- Are not liable (whether by reason of negligence or otherwise) for any statements, opinions or other matters contained in or derived from this document, or any omissions from it, or in respect of a person's use of or reliance on it.

#### Introduction





#### Setting the Context for the Operations Technology Roadmap

The Australian electricity sector is unique in its current status leading the world in terms of renewable and distributed renewable integration while also projecting radical and transformative levels of growth in renewable energy in the decade ahead.

The roadmap identifies the system and market operations capability needs to enable this transformative change while maintaining electricity system reliability, security and resilience.

#### Acknowledgements

- AEMO and CSIRO acknowledge the input and contribution from a wide range of internal and external industry stakeholders in developing the 2022 Operations Technology Roadmap, in particular:
- EPRI including supporting partners Strategen, GridOptimize and Hoffman Power Consulting.
- System Operators from the Global Power System Transformation Consortium: ERCOT, Energinet, California ISO, Eirgrid and National Grid ESO.

All acronyms are defined at the end of this report.

#### OTR Project Scope, Team, Structure and Engagement



In late 2021 AEMO and CSIRO (Commonwealth Scientific and Industrial Research Organisation) engaged EPRI (Electric Power Research Institute) and a team of consultants from Strategen, GridOptimize and Hoffman Power Consulting to work with a dedicated AEMO National Electricity Market (NEM) and Wholesale Electricity Market (WEM) project team to develop an Operations Technology Roadmap for AEMO. The roadmap is intended to build on work carried out by EPRI and Strategen for CSIRO in 2021 as part of the Global Power System Transformation (G-PST) initiative. The project team sought and received input from the founding system operators of the G-PST to ensure the proposals were aligned with international best practices.

The project was split into five workstreams, structured around the EPRI control room of the future framework. An engagement plan was developed around a broad workshop in December 2021 with the full range of AEMO stakeholders, followed by targeted follow up engagements with individual subject matter experts (SMEs).

The OTR is required to uplift operational capability to allow AEMO manage the complex system of the future. It is tied in directly to ongoing AEMO initiatives, in particular, the Engineering Framework (EF), by linking the EF gaps to OTR gaps (WS1), as well as the AEMO future state architecture project, by collaborating on a business capability model (WS2). The project team also collaborated extensively with the AEMO NEM2025 and WA Market Reform teams and experts.

The OTR is an expansive and ambitious vision and guideline for the future of operations technology in AEMO. Due to the uncertainty in future trajectory, it may evolve or diverge in the years ahead to meet the future system requirements and decisions made about the operating model in the Australian electricity sector. The OTR should be routinely reviewed and be refined as the needs change.



#### Vision Statement

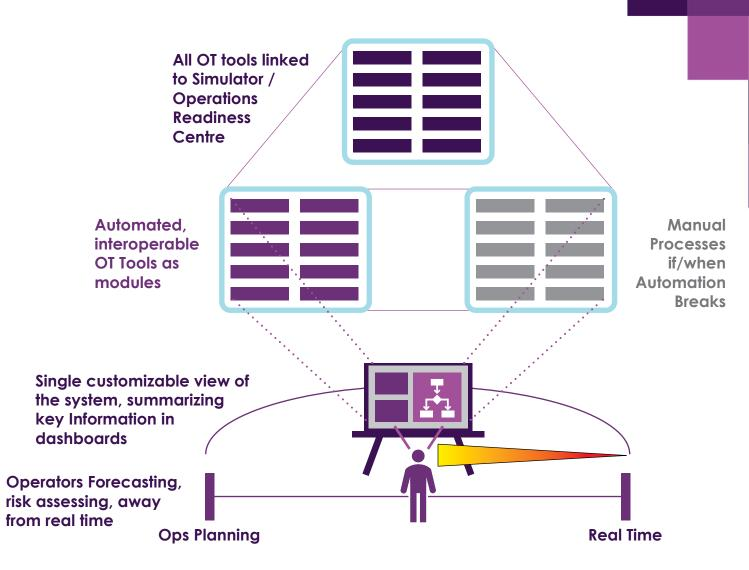




### **EPRI Control Room of the Future Framework**

EPRI has an established methodology and framework when developing roadmaps and research associated with transmission system control rooms of the future (CROF). This is a complex, interconnected model, with four foundations and eleven pillars all supporting the purpose and vision for the CROF. This was developed in consultation with key stakeholders during the development process.

The framework establishes a pathway to develop a future system operations vision, shown right. In this vision of future operations, operators engage with OT tools via a streamlined interface. They act further from real time, risk assessing the system trajectory based on forecasts. The OT tools are interoperable and while automated processes dominate, manual backup is available at all times. All OT tools are mirrored in a training simulator or operations readiness centre environment.



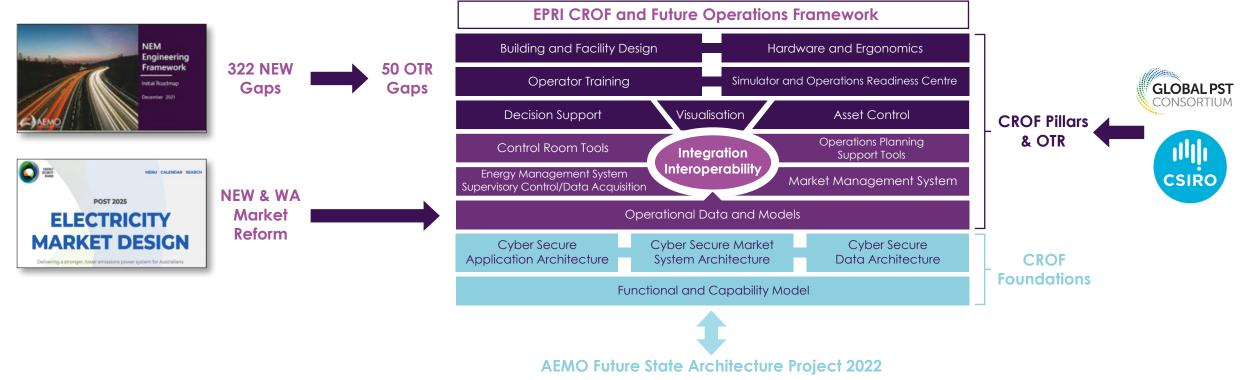
AEMO

#### OTR Gaps Mapped to Control Room of the Future Foundations and Pillars



Having a well-structured framework and vision for future control room operations and the operations planning function is helpful for mapping the gaps identified. The OTR can be developed in a structured manner, where the OTR gaps can be linked to foundations or pillars of the framework. A framework for the study of the future control room needs in the Australian context was developed by EPRI for CSIRO in 2021 and aligns with the G-PST initiative. The framework is shown below.

The OTR project was structured on the CROF framework with the foundations (capability model and architecture) the data and OT tools and the building, hardware and human factors. Key inputs include the engineering framework, ongoing market reform initiatives in NEM and WEM and the AEMO future state architecture project.



Source: Developed by EPRI for CSIRO as part of the Australian Research Plan for the Global Power Systems Transformation (G-PST) program in 2021

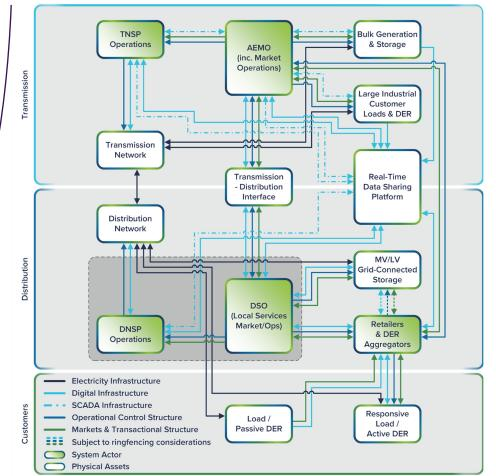
### Illustrative Step Change Architecture

A power system with very high levels of variable renewable energy is more dynamic and complex. AEMO's Step Change scenario describes such a future and would require shifts in the system architecture. The 'Network of Structures' architecture diagram (right) illustrates how the many interdependent links between the various subsystems and actors may evolve for the needs of 2030+.

**Important to Note** - This diagram is illustrative only.

- It is not intended to be prescriptive or provide a single vision of the 2030+ future.
- It primarily illustrates the deep interdependencies of the many subsystems and actors in a modern power system and the importance of considering the entire 'Network of Structures' in any future system design.
- This particular illustration is informed by the 'hybrid model' currently being demonstrated and tested in Project Symphony and Project Edge.
- It also highlights the anticipated need for a real-time data sharing platform, for SCADA and market data, that can be accessed by AEMO and NSPs under any future architecture option (but does not detail all data categories shared).
- The actual enduring DER orchestration and Australian electricity sector operating models will be decided by regulators and stakeholders in the years ahead.
- The link between DNSP operations and a potential future DSO, which may be the same entity, is also highlighted (although its enduring architecture is yet to be determined).
- Illustrative architectures developed by Strategen build on the CSIRO G-PST Australian Research Roadmap - Phase 1 (2021) and further detail is expected to be developed in subsequent phases.

#### System Design Complexity



All Functional Lavers – Step Change Future State

Copyright 2022, Strategen Consulting (Australia) Pty Ltd - Illustrative systems architecture option for AEMO Step Change future state.

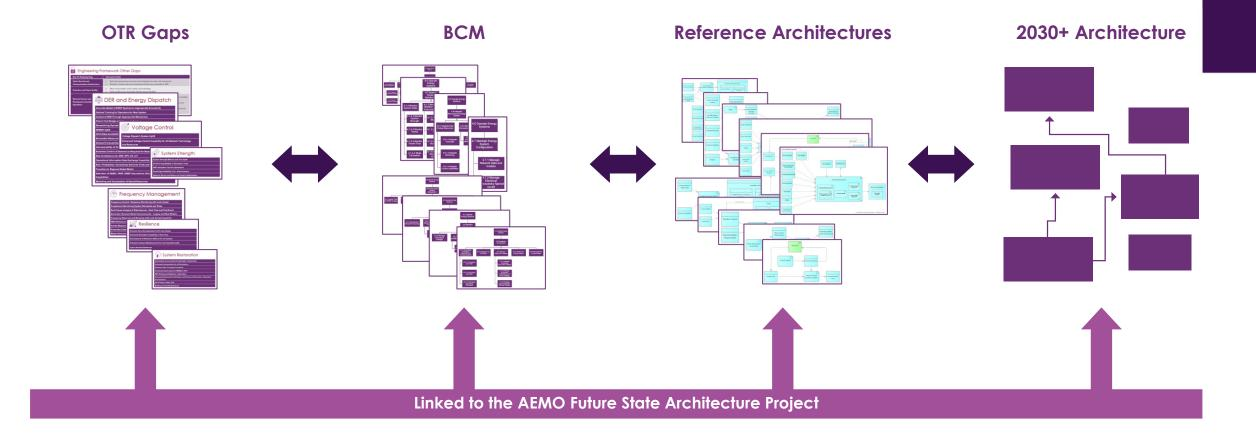
#### 2022 2025 2030 NEM and WEM Reform State Current State Architecture

- Future State Architecture Project
- Hybrid Model for DER Orchestration

- Step Change Scenario
- Illustrative Network of Structures Architecture

### Linking System Architecture Initiatives

Identifying the OT gaps at an early stage allowed a detailed business capability model for AEMO network operations to be developed in partnership with the AEMO future state architecture project team. This foundational work will be the basis for establishing the OT tool requirements needed to meet the capabilities for the system of the future. A set of reference architectures for the OT tools can be utilised as OT tools are specified. Additionally, a 2030+ illustrative architecture, using the network of structures concept, shows how the systems may evolve beyond 2025 towards 2030+ to deliver the projected *Step Change* scenario.

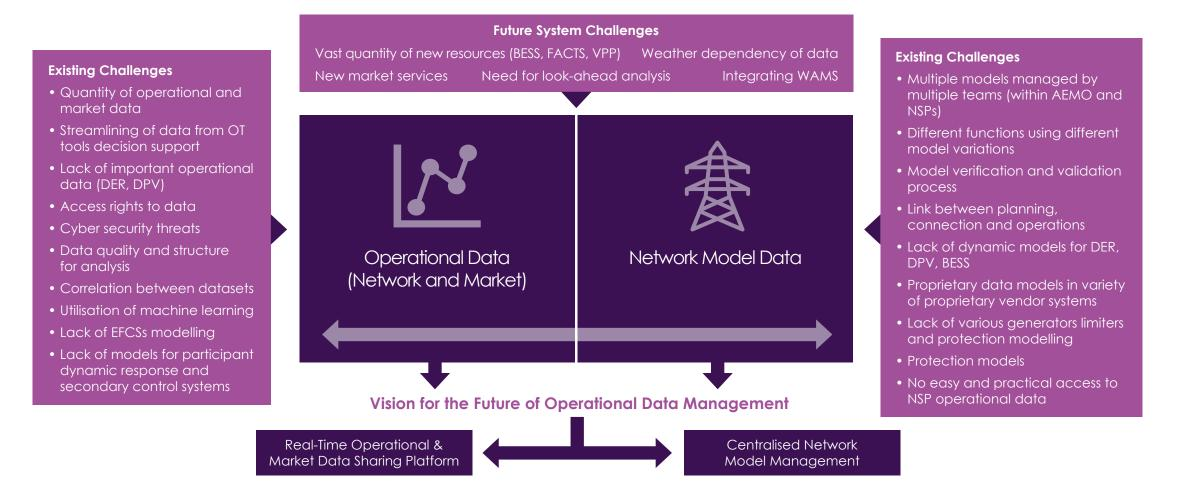


AEMO

### **Current Data Process and Flow**

AEMO

Given the exponential growth in resources and observable data points, the operational data domain faces multiple challenges today and for the future. To address this, it is proposed that the first step on the roadmap for data is to develop a vision for the future of data management for AEMO operations. This vision should completely map the operational and model dataflows and the modelling needs across AEMO while adressing legacy model issues. It should assesses the future needs, with exploration of a real-time operational market data sharing platform and a centralised model management process, platform or system.

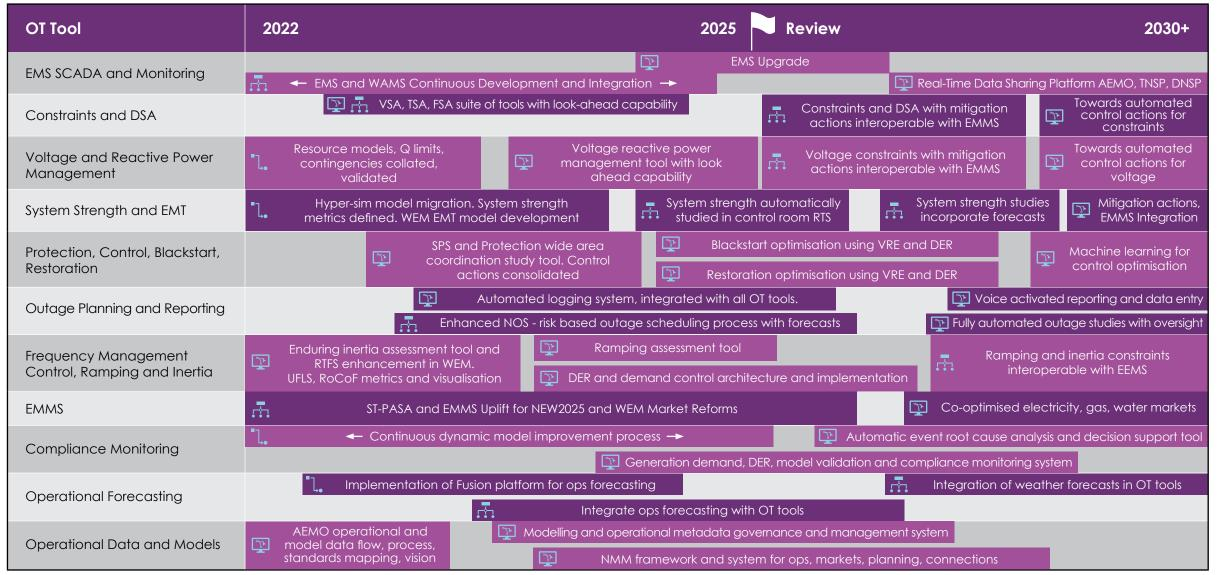


# Operations Technology Tools



#### **OT Tools Proposed Projects and Initiatives, Including Important Existing Projects**

Key: New Tool/Process Enhanced 😰 Enhanced Existing Tool 🚠 Existing Process/Project 📜



Note: A number of tools will be introduced into WEM operations as part of WEM reform in the coming years.

### **OT Tools Project Cost Ranges**

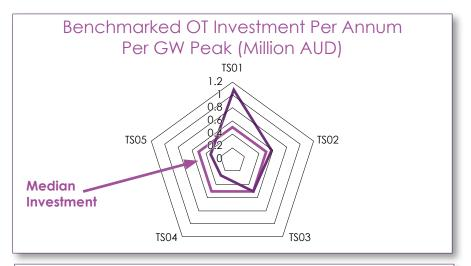
Developing Cost estimates or ranges for delivery of the complex program of tools, process improvements and systems is inherently challenging, especially when developing a long duration roadmap. The reasons why include:

- Lack of access to vendor cost data for commercial reasons.
- Lack of information sharing between similar operator entities on costs of tools, even if they are of equivalent size.
- Combination of large monolithic vendor systems and smaller niche software system and platforms.
- Some tools developed in-house with smaller capital outlay and larger human resource investment for development.
- Scope of tools is visionary in nature and in some cases may not be possible without the box solutions, so its difficult to precisely cost at the outset.

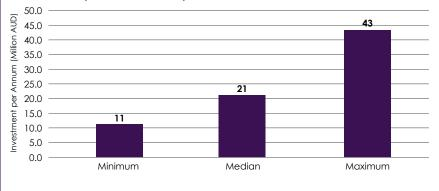
All system and market operators, regardless of their location or functions, are undergoing similar radical shifts in their model of operation and are performing similar exercises to project ahead where architecture, data and tools will be required to operate the system of the future.

The OTR team developed estimates by comparing publicly available projected investment in control room and operational tools by five major system operators in the years ahead and baselining off their peak demand served or the transmission network footprint under control.

Investment includes business as usual costs, and human and capital resources, such as EMS, MMS upgrades, and should be read as a guideline.



Benchmarked OT Investment Projections Per Annum (Million AUD) Based on GW Peak



Among five major TSOs, the median investment in OT tools is 0.53 Million AUD per GW peak per annum. Applying to AEMO NEM and WEM gives a range of 11-43 Million AUD per Annum, with a median estimate at 21.2 Million AUD Among five major TSOs, the median investment in OT tools is 0.32 Million AUD per 1000 km of network per annum.

### Summary



The Australian power system is likely to undergo radical transformation to at least 2030 due to decarbonisation and decentralisation. The AEMO operations core capabilities will need to be equipped with the tools to manage the system in these scenarios.



The OTR was developed to address gaps identified by internal AEMO stakeholders (workshops and briefings) and external stakeholder input (AEMO's Engineering Framework). This gap analysis process can be replicated in the years ahead, as the OTR gets reviewed. {\$}

\$



The OTR was developed with the best available information from early 2022. In the years ahead the OTR is flexible enough to evolve and adjust to regulatory changes, new roles and responsibilities. The OTR should be regularly reviewed for this purpose.



A business capability model was developed for AEMO to baseline the capabilities in operations. This work feeds into the future state architecture development and is a foundational process to identify and address needs in the years ahead.



An illustrative architecture was developed, based on the 'network of structures' concept, to illustrate how key subsystems are likely to become increasingly interlinked in the power system from 2030 onward. An operational data and model roadmap was developed. This illustrates key needs for the future of data management in AEMO, in particular associated with operational data and network models management.

The sharing and standardisation of model and operational data will require extensive engagement between AEMO and the NSPs, to ensure the processes are streamlined and duplication of engineering effort is minimised. This will enable operators in all NSPs to have the best quality data available at all times to ensure optimal decision making.

Detailed roadmaps for 10 OT tools were developed. Each roadmap extends to 2030 and includes a future vision, drivers for change, risk assessment, high-level cost benefit, data requirements and OT tool requirements. An indicative timeline for development to 2030 is also included, with review in 2025-26.

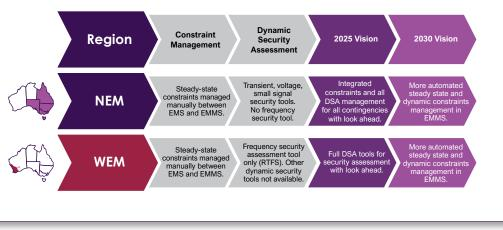
Roadmaps for aspects related to operator human factors, buildings and facility design and hardware and equipment are also developed as key components of the OTR. It is noted that AEMO currently has very advanced capability in these areas.

Important aspects of OT tool development such as cyber security, software development processes and the use of artificial intelligence are discussed with reference to the roadmaps. An indicative investment estimate is provided, based on benchmarking with equivalent system operators internationally, outlining the scale of investment required to implement the roadmaps.



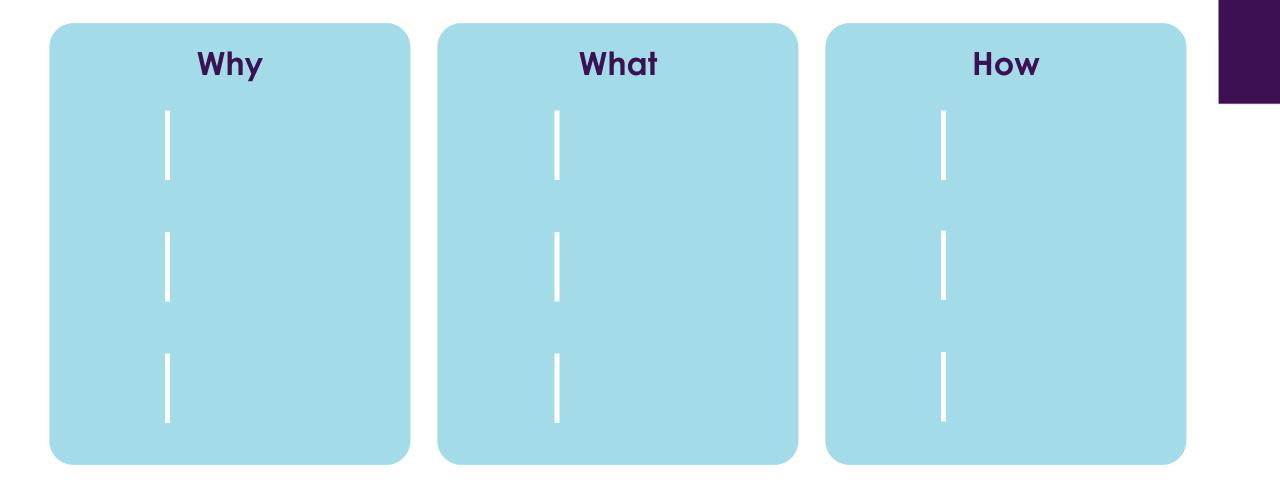
#### How to Interact with the Roadmap AEMO OT Tools Roadmaps are in interactive PDF format. Why What The Current State **Business Capability** and Future Vision Model Nodes 2) The corresponding graphic will popup How the Operational Data Need is Changing – EF रे 🔴 Requirements **Operational Conditions** The Current State and Future Vision (NEM and WEM) r÷Ċ+ Key Drivers for Change OT Tool (EF and OTR Gaps) Requirements 3) Click the X to exit and Actions Dynamic Constraint Region 2025 Vision 2030 Vision Security Management Assessment

1) Click on any of the 9 icons



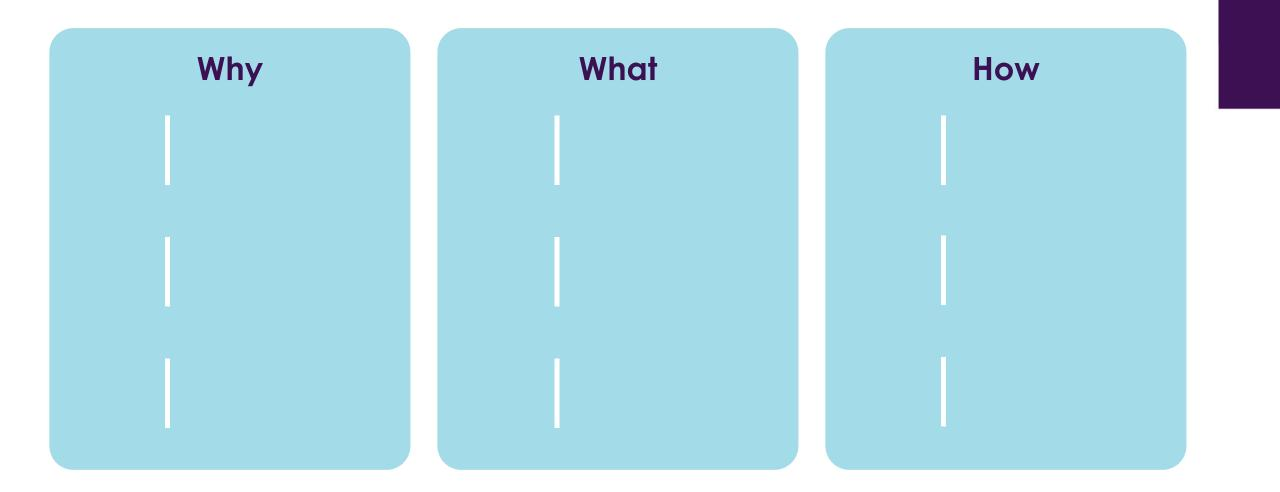
#### **Operational Data and Models**





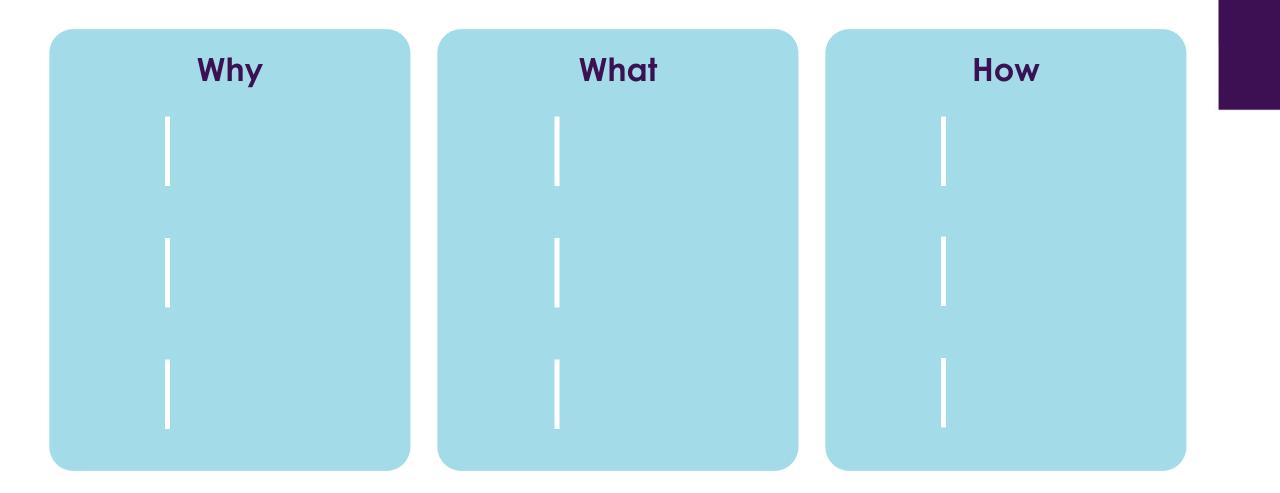
#### **Operational Forecasting**





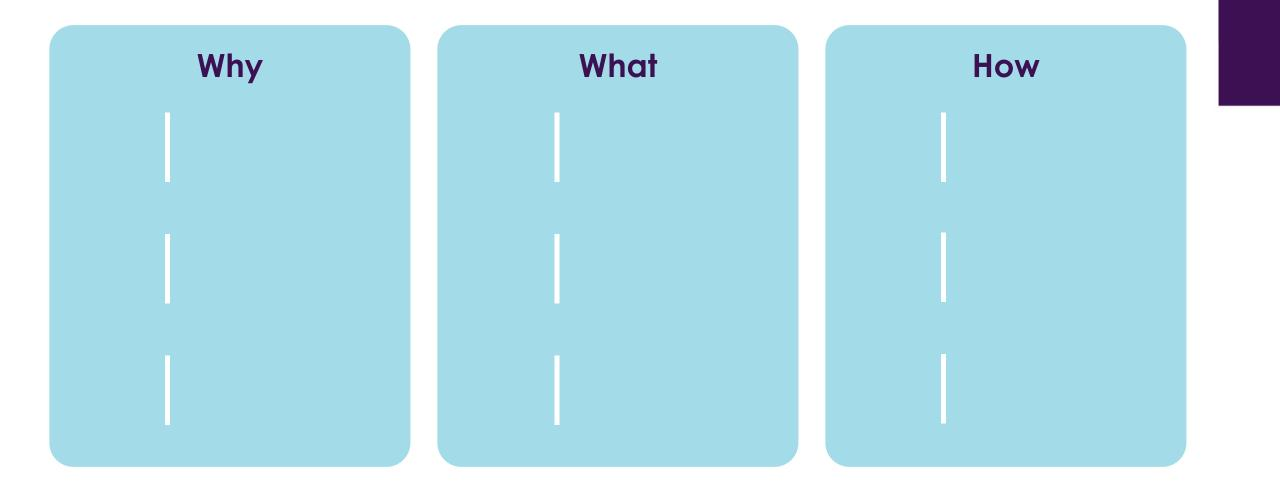
### **Compliance Monitoring**



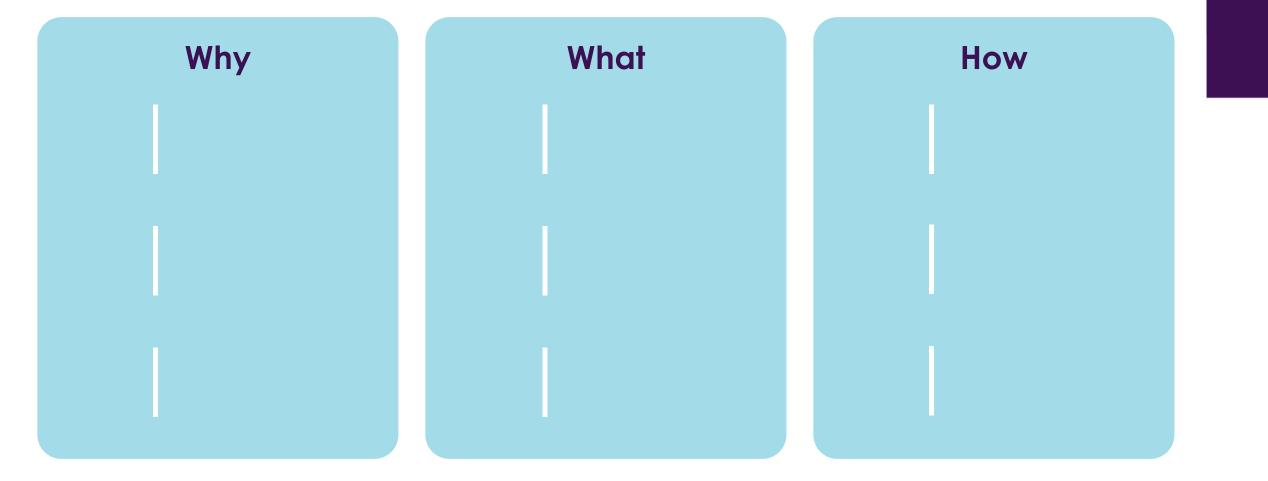


#### **EMS SCADA and System Monitoring**






#### Dynamic Security Assessment and Constraints – Incorporating Transient, Voltage and Small Signal Stability



AFM

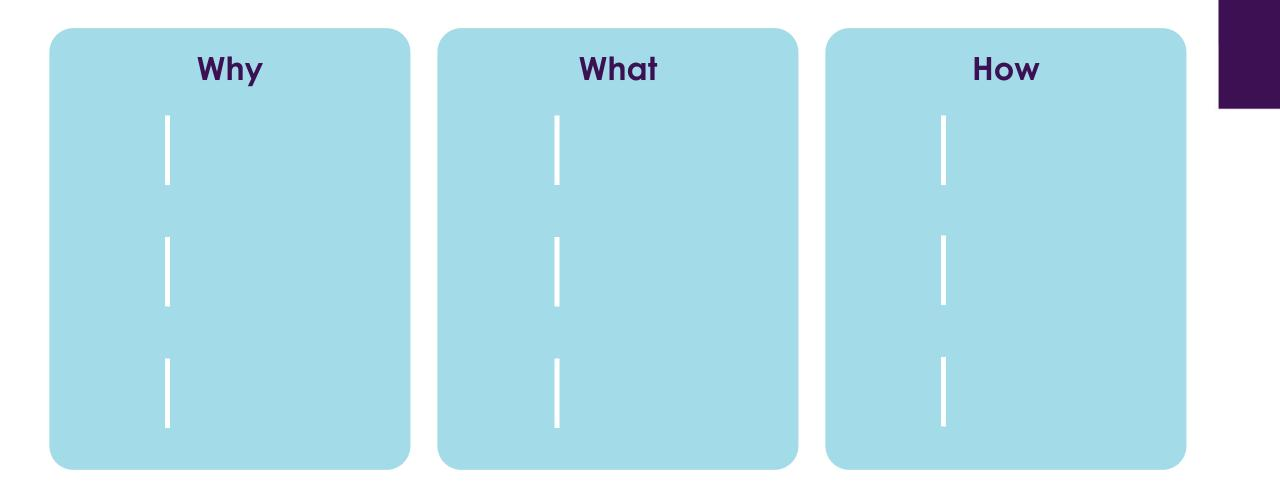
#### System Strength and Electro-magnetic Transient





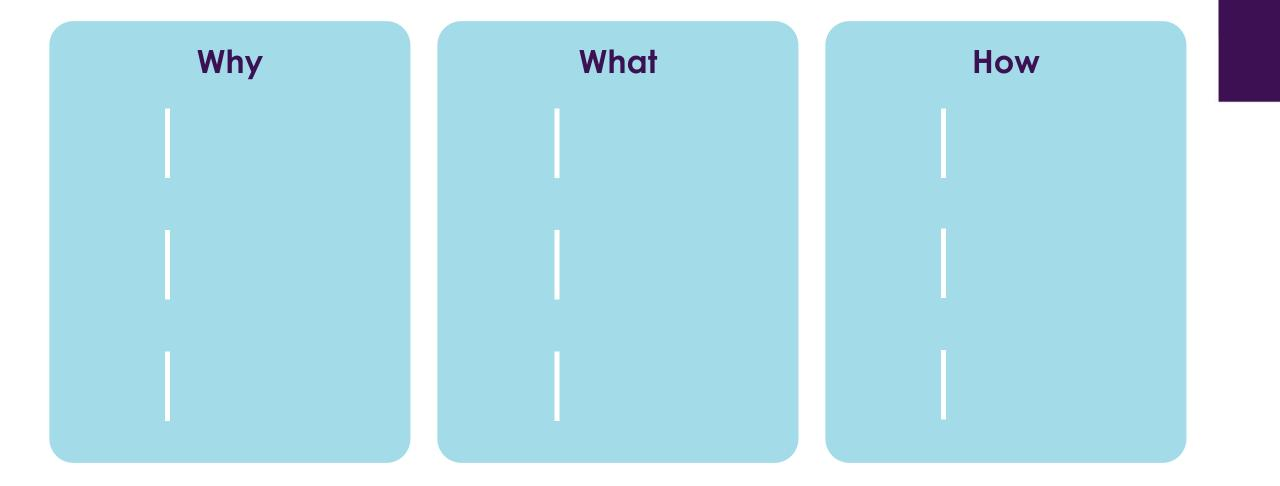
#### Voltage and Reactive Power Management

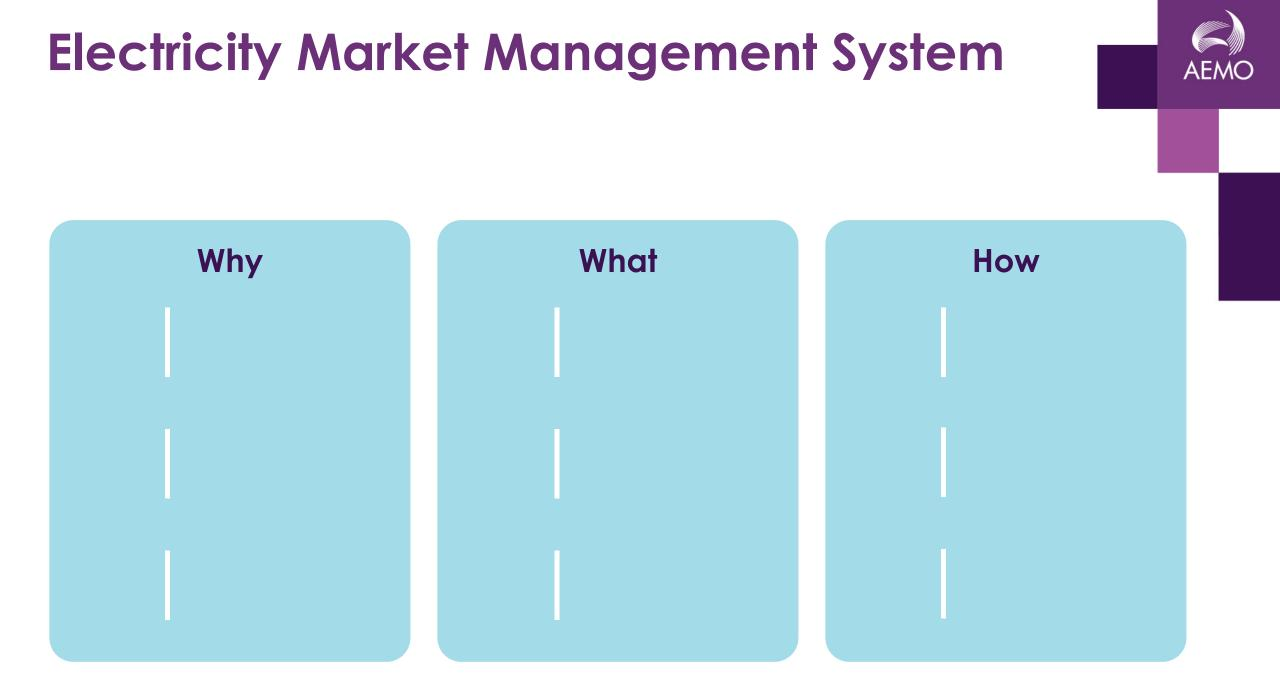




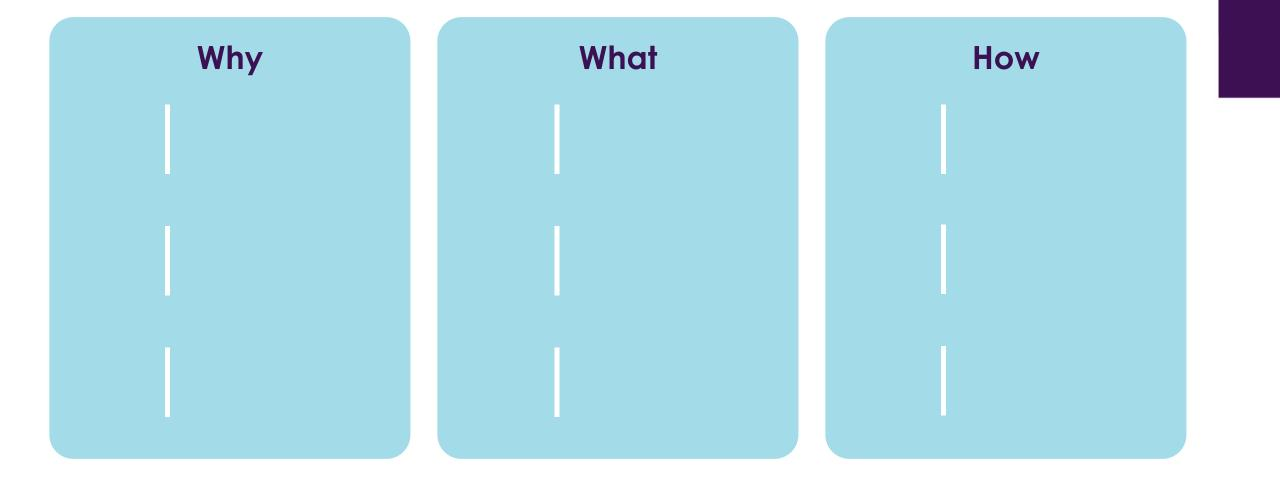
#### Protection, Control, Blackstart and Restoration







#### Frequency Management and Control, Ramping and Inertia



AEMO

# **Outage Management and Reporting** AEMO Why What How

### **Key Dependencies and Challenges**

OT Tool	External Dependencies	Internal Project Dependencies	Challenges
EMS SCADA and Monitoring	Future DER Operating Model Decision Links to NSP operational data	P1920 High Speed Monitoring, Future State Architecture P1523 RTNET upgrade	Available vendor solutions to requirements
Constraints and DSA	Up-to-date network asset limits, generator dynamic models	P1845 SSAT Uplift	Dynamic model availability and accuracy, compute power and complexity Integration challenges
Voltage and Reactive Power Management	Links to NSP and generator operational data and models	VDS Uplift	New asset and resource capability models and data availability Integration with VSA
System Strength and EMT	TNSP data and model availability in real time, industry connections tool	EMT model and real-time simulator development	Dynamic model availability and accuracy, compute power for fast solutions Software development resources
Protection, Control, Blackstart and Restoration	TNSP data and model availability in real time	Future State Architecture Project	Available vendor solutions to requirements or software development resources Capability of DER, VRE
Outage Planning and Reporting	TNSP and generator data and model availability	P1548 NOS Improvements	Uncertainty in outage planning and system variability Resource intensive
Frequency Management Control, Ramping and Inertia	NEM2025 Reforms, Future DER Operating Model Decision	P1942 Frequency Performance Management System	Roles and responsibility definition Span of control from AEMO
EMMS	NEM2025 Reforms, Future DER Operating Model Decision	P1608 ST-PASA Uplift	Maintaining system reliability while upgrading Regular rule changes
Compliance Monitoring	Dynamic model availability	P1920 High-Speed Monitoring	Lack of high-speed recorders and PMUs
Operational Forecasting		P2046 Ops Forecasting, Fusion platform	Vendor forecast and DER data availability
Operational Data and Models	DER Operating Model Decision	Future State Architecture, Digital Strategy, CoDMaStR	Resourcing for centralised data management initiative

### Acronyms

AEMO	Australian Energy Market Operator	
AUD	Australian dollar	
BCM	Business Capability Model	
BESS	battery energy storage system	
CROF	Control Room of the Future	
CSIRO	Commonwealth Scientific and Industrial Research Organisation	
DER	distributed energy resource	
DNSP	distribution network service provider	
DPV	distributed photovoltaic	
DSA	dynamic stability assessment	
DSO	distribution system operator	
EF	Engineering Framework	
EFCS	emergency frequency control schemes	
EMMS	Electricity Market Management System	
EMS	energy management system	
EMT	electro-magnetic transient	
EPRI	Electric Research Power Institute	
ESB	Energy Security Board	
EV	electric vehicle	
Facts	flexible alternating current transmission systems	
FSA	frequency stability assessment	
G-PST	Global Power System Transformation	
GW	gigawatt	
IBR	inverter-based resource	
LV	low voltage	
MV	medium voltage	
MVAR	megavolt amp reactive	

MW	megawatt	
NEM	National Electricity Market	
NEMDE	National Electricity Market Dispatch Engine	
NMM	network model management	
NSP	network service provider	
OT	operations technology	
OTR	Operations Technology Roadmap	
PASA	Projected Assessment of System Adequacy	
PMU	phasor measurement unit	
pscad	Power Systems Computer Aided Design	
RoCoF	rate of change of frequency	
RTFS	real-time frequency stability	
Scada	supervisory control and data acquisition	
SPS	special protection scheme	
SSAT	small-signal stability assessment	
SWIS	Southwest Interconnected System	
TNSP	transmission network service provider	
TSA	transient security assessment	
UFLS	under frequency load shedding	
VDS	voltage dispatch system	
VPP	virtual power plant	
VRE	variable renewable energy	
VSA	voltage security assessment	
WAMS	wide area monitoring system	
WEM	Wholesale Electricity Market	
WS	workstream	

#### **Key References**



AEMO Engineering Framework: https://aemo.com. au/en/initiatives/major-programs/engineering-framework

AEMO WA WEM Market Reform: https://www.aemo.com. au/initiatives/major-programs/wem-reform-program/ market-design

AEMO Integrated System Plan 2022: https://aemo.com.au/en/ energy-systems/major-publications/integrated-system-planisp/2022-integrated-system-plan-isp

Energy Security Board (ESB) Post 2025 Electricity Market Design: https://esb-post2025-market-design.aemc.gov.au/

AEMO Project EDGE: https://aemo.com.au/en/initiatives/majorprograms/nem-distributed-energy-resources-der-program/derdemonstrations/project-edge

AEMO WA Project Symphony: https://aemo.com.au/initiatives/ major-programs/wa-der-program/project-symphony

Australia's Global Power System Transformation (G-PST) Research Roadmap: https://www.csiro.au/en/research/technology-space/ energy/g-pst-research-roadmap



For more information visit

aemo.com.au