

# NATIONAL ELECTRICITY MARKET

# **CREDIT LIMIT PROCEDURES**

PREPARED BY:	AEMO Markets
DOCUMENT REF:	LEGAL-7-183
VERSION:	<mark>3.0</mark>
EFFECTIVE DATE:	dd month yyyy
STATUS:	DRAFT

Approved for distribution and use by:		
APPROVED BY:	Peter Geers	
TITLE:	Executive General Manager, Markets	

DATE:

<mark>/ / 20</mark>



 Australian Energy Market Operator Ltd
 ABN 94 072 010 327
 www.aemo.com.au
 info@aemo.com.au

 NEW SOUTH WALES
 QUEENSLAND
 SOUTH AUSTRALIA
 VICTORIA
 AUSTRALIAN CAPITAL TERRITORY
 TASMANIA
 WESTERN AUSTRALIA

Australian Energy Market Operator Ltd ABN 94 072 010 327 NE Australian Energy Market Operator Ltd ABN 94 072 010 327 www.aemo.com.au info@aemo.com.au www.aemo.com.au info@aemo.com.au

NEW SOUTH WALES QUEENSLAND SOUTH AUSTRALIA VICTORIA AUSTRALIAN CAPITAL TERRITORY TASMANIA



# VERSION RELEASE HISTORY

Version	Effective Date	Summary of Changes / Comments
1.0	29 January 2013	Initial Version
2.0	1 August 2014	<ul> <li>Amendments to:</li> <li>addressAddress any repeal of the Clean Energy Act 2011.</li> <li>updateUpdate section 10.2 for new entrants and inactive participants to improve consistency with standard determination of credit support.</li> <li>referRefer to the current version of the Rules.</li> </ul>
<u>3.0</u>	<u>Xx June 2017</u>	<ul> <li><u>Amendments to:</u></li> <li>include calculation of the PM with full offsets between reallocation and energy amounts, effective for <i>prudential settings</i> applicable to periods commencing on or after 30 November 2017</li> <li>add a section for determination of an MCL for MNSPs</li> <li>add a section for managing prudential risk during transition from one season to the next</li> <li>update the process for estimation of reallocation and generation amounts</li> <li>update the section on the impact of the repealed Clean Energy Act 2011</li> </ul>

© 20142017 - Australian Energy Market Operator Limited

Doc Ref: LEGAL-7-183

dd <mark>month yyyy</mark>



# CONTENTS

I

1.	INTRODUCTION	<u>4</u> 5	
2.	CREDIT SUPPORT IN THE NEM	5	
<b>3.</b> 3.1. 3.2. 3.3. 3.4.	PURPOSE AND REQUIREMENTS OF PRUDENTIAL SETTINGS Maximum Credit Limit Outstandings Limit Prudential Margin NER Requirements for Prudential Settings	<b>6</b> 6 6 6	
<b>4.</b> 4.1. 4.2. 4.3.	MEETING THE PRUDENTIAL STANDARD Approach to Calculating the MCL Statistical Approach to the Development of these Procedures Parameters used in these Procedures	7 7 <u>9</u> 8 <u>10</u> 9	
5.	THE OUTSTANDINGS LIMIT CALCULATION	<u>14</u> 12	
6.	THE PRUDENTIAL MARGIN CALCULATION	<u>16</u> 14	
7.	THE TYPICAL ACCRUAL	<u>19</u> 16	
8.	CALCULATION OF PARTICIPANT RISK ADJUSTMENT FACTOR	<u>20</u> 17	
<b>9.</b> 9.1. 9.2. 9.3. 9.4.	DETAILS OF THE OSL AND PM COMPONENTS OF THE MCL Adjustment for the Introduction and Repeal of a Carbon Price Regional Level Factors Regional Level Factors Used in Calculating OSL and PM Market Participant Specific Calculations	2219 2219 2219 2320 2623	
10.2.	MAXIMUM CREDIT LIMIT DETERMINATION Rounding Maximum Credit Limit for New Entrants and Inactive Market Participants Maximum Credit Limit for Market Network Service Providers	<u>30</u> 26 3026 3026 3127	
	REVIEW OF PROCEDURES AND PRUDENTIAL SETTINGS Methodology and calculation factors Market Participant Prudential Settings	<u>31</u> 27 <u>31</u> 27 <u>31</u> 27	
12.	TRADING LIMIT	<u>31</u> 27	

# TABLES

No table of contents entries found.			
FIGURE	ES		
Figure 1	Settlement of NEM transactions:	5	

Doc Ref: LEGAL-7-183

dd <mark>month yyyy</mark>

Page 3 of 32

Credit Limit Procedures

I



Drafting note – to be deleted on final version: This draft version has been updated to AEMO's latest format for procedures. The structure of the introductory section has been changed accordingly, and now incorporates the glossary. For ease of reading, only substantive changes to this section have been marked up. Throughout the rest of the document there are also a number of formatting, heading, punctuation and style changes. Again, for ease of reading these have not been marked up.

# 1. INTRODUCTION

# 1.1. Purpose and scope

These are the *credit limit procedures* (**Procedures**) made under clause 3.3.8 of the National Electricity Rules (**NER**). These Procedures have effect only for the purposes set out in the NER. The NER and the National Electricity Law prevail over these Procedures to the extent of any inconsistency.

These Procedures establish the methodology by which the Australian Energy Market Operator (*AEMO*) will determine the *prudential settings* for each *Market Participant* so that the *prudential standard* is met for the *National Electricity Market* (*NEM*).

The *prudential settings* for a *Market Participant* comprise its *maximum credit limit* (MCL), *outstandings* limit (OSL) and *prudential margin* (PM). The MCL is the sum of the OSL and the PM.

These Procedures apply to the determination of prundetial settings effective from 28 November 2013.

The *prudential standard* means the value of the prudential probability of exceedance (POE), expressed as a percentage. The POE means the probability of a *Market Participant's* MCL being exceeded by its *outstandings* at the end of the *reaction period* following the *Market Participant* exceeding its OSL on any day and failing to rectify this breach. Clause 3.3.4A of the NER defines the *prudential standard* as 2%.

# 1.2. Definitions and interpretation

#### 1.2.1. Glossary

Terms defined in the National Electricity Law or the NER have the same meanings in these Procedures unless otherwise specified in this clause. Those terms are intended to be identified in these Procedures by italicising them, but failure to italicise a defined term does not affect its meaning.

The words, phrases and abbreviations set out below have the meanings set out opposite them when used in these Procedures.

TERM	MEANING	
CEA	Clean Energy Act 2011	
<u>ex ante</u>	Describes a <i>reallocation transaction</i> that occurs in or after the earliest <i>trading interval</i> which it may be processed as an 'ex ante reallocation' based on the time of registration of the applicable <i>reallocation request</i> in accordance with the <i>reallocation</i> timetable	
GST	Goods and Services Tax	
LWPR	load weighted price ratio	
OSL	outstandings limit	
MCL	maximum credit limit	
MLF	marginal loss factor	
MNSP	Market network service provider_Market Network Service Provider	
NER	National Electricity Rules	
PM	prudential margin	
PM Full Offset	As described in clause 4.3.3	
PM Limited Offset	As described in clause 4.3.3	
POE	prudential probability of exceedance	
PRAF	Participant Risk Adjustment Factor specific to Market Participant	
Procedures	credit limit procedures	
RRP	regional reference price	

Doc Ref: LEGAL-7-183

I



TERM	MEANING	
<u>SGA</u>	Market Small Generation Aggregator	
VF	volatility factor	
ТА	typical accrual	

#### 1.2.2. Interpretation

These Procedures are subject to the principles of interpretation set out in Schedule 2 of the National Electricity Law.

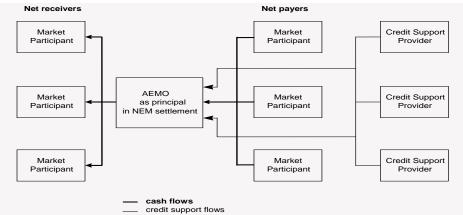
These Procedures apply to the determination of prudential settings effective from 28 November 2013.

These Procedures may only be amended in accordance with clause 3.3.8 of the NER.

# 2. CREDIT SUPPORT IN THE NEM

AEMO's obligation to settle payments due to Market Participants in relation to a billing period is limited to the extent of funds received from Market Participants in respect of that billing period or provided under credit support arrangements. The relationship between AEMO and the Market Participants is illustrated in the following diagram:

# Figure 1 Settlement of NEM transactions:



If a *Market Participant* cannot satisfy the *acceptable credit criteria*, that *Market Participant* must provide *AEMO* with an unconditional guarantee in the form specified by *AEMO* from a *credit support* provider that meets the *acceptable credit criteria* for an amount that is greater than or equal to the *Market Participant*'s MCL. *AEMO* may draw on the guarantee if payment is not cleared in time to meet a settlement deadline.

Any shortfall in *AEMO*'s recovery from any *Market Participant* in relation to a *billing period* is shared proportionally by *Market Participants* due payments in that billing cycle in accordance with clauses 3.15.22 and 3.15.23 of the NER.



# 3. PURPOSE AND REQUIREMENTS OF PRUDENTIAL SETTINGS

# 3.1. Maximum Credit Limit

- (a) Confidence of the Market Participants in the financial settlement of spot electricity transactions is critical to the operation of the NEM and setting the spot market price (regional reference price or RRP).
- (b) The NER require Market Participants to provide credit support in the form of an unconditional guarantee from an approved financial institution to pay AEMO an amount up to a pre-determined value, which is the MCL.
- (c) The MCL is that amount which results in a 2% likelihood of a *Market Participant's credit* support being exceeded by its *outstandings* at the end of the *reaction period* following the *Market Participant* exceeding its OSL on any day, and failing to rectify this breach.
- (d) AEMO's processes for determining the MCL have been designed to take account of seasonal differences in RRPs, volatility and *Market Participants'* particular characteristics.

# 3.2. Outstandings Limit

The purpose of the OSL is to ensure that the NEM is not exposed to a prudential risk inconsistent with the *prudential standard* during the OSL time period ( $T_{OSL}$ ), which is 35 days.

# 3.3. Prudential Margin

The purpose of the PM is to ensure that the NEM is not exposed to a prudential risk inconsistent with the *prudential standard* during the period of suspending a defaulting *Market Participant* from the *NEM* (the *reaction period*, T<sub>RP</sub>, which is seven days).

# 3.4. NER Requirements for Prudential Settings

These Procedures are based on a number of components that *AEMO* must consider in determining *prudential settings*, as set out in clause 3.3.8(d) of the NER:

- (a) the RRP for the region for which the *prudential settings* are being calculated;
- (b) the time of year;
- (c) the volatility of *load* and RRP for the regions;
- (d) AEMO's estimate of the generation and load for each Market Participant,
- (e) the relationship between average load and peak load for each Market Participant,
- (f) any prospective<u>ex ante</u> reallocations for the period being assessed;
- (g) the correlation between energy, reallocations, and the RRP;
- (h) the statistical distribution of any accrued amounts that may be owed to AEMO;
- (i) the relevant time period for which the *prudential settings* are being calculated; and
- (j) any other factors AEMO considers relevant having regard to the objective of the Procedures.

1

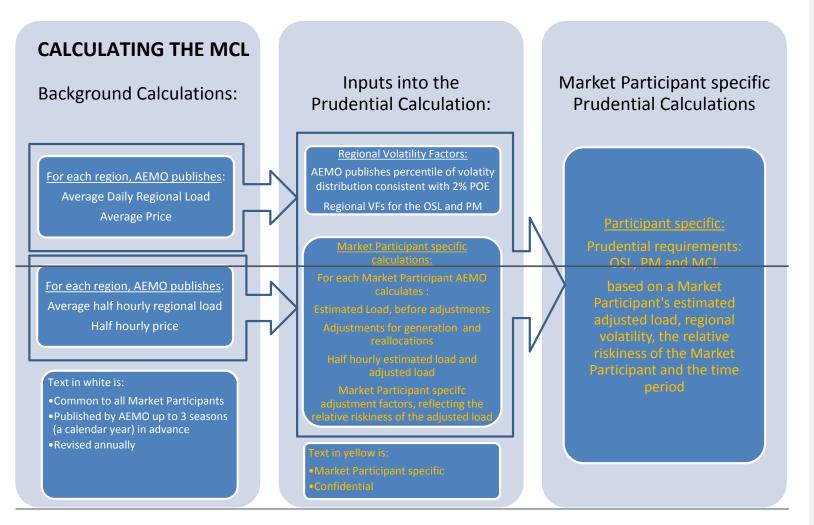


# 4. MEETING THE PRUDENTIAL STANDARD

# 4.1. Approach to Calculating the MCL

- (a) The MCL calculation takes into account:
  - (i) expected regional load and RRPs;
  - (ii) a measure of regional volatility consistent with the 2% POE target;
  - (iii) Market Participants' expected load, generation, and reallocations;
  - (iv) a *Market Participant's* load-weighted price applicable to their *load, generation* and *reallocations*; and
  - (v) the relevant time period, in days.
- (b) In undertaking these calculations, there are <u>a number of</u>:
  - A number of regional calculations that establish the regional inputs into the calculation of a Market Participant's OSL and PM;
  - A number of regional calculations, common to all Market Participants, that are used in the calculation of an individual Market Participant's OSL and PM; and
  - (iii) A number of Market Participant specific calculations that result in a Market Participant's OSL and PM.
- (c) The diagram below provides a high-level schematic of the relationship between the *regional* calculations and the calculation of a *Market Participant's* OSL and PM.
- (d) There are also a number of elements common to the calculation for all-Market Participants in all regions, which include:
  - the seasonal calendar used for the three identified seasons summer, winter, and shoulder;
  - (ii) the time periods used in the OSL and the PM; and
  - (iii) where appropriate, goods and services tax (GST).
- (e) This <u>sectionclause</u> 4 lists the elements in each part of the MCL calculation <u>for Market</u> <u>Participants other than MNSPs</u>, while the specific equations are discussed in <u>sectionsclauses</u> <u>O</u>5 to 9 of these Procedures.



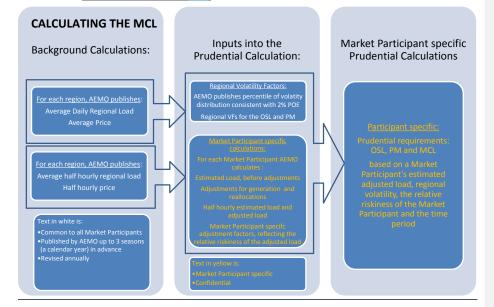


Page 8 of 32



CREDIT LIMIT PROCEDURES

(f) Many of the inputs and calculations described in this clause cannot be readily applied to the determination of prudential settings for Market Network Service Providers (MNSPs). In order to meet the prudential standard, the MCL for MNSPs will be determined in accordance with clause 10.3.



# 4.2. Statistical Approach to the Development of these Procedures

# 4.2.1. Overview

(a) The Procedures have been designed to:

- take account of all the available data, using all the RRP and *load* data available for each of the *regions* of the *NEM*;
- smooth changes in *Market Participants'* required MCLs from one season to the corresponding season in the following year resulting from one-off changes to average RRPs and *regional* volatility, while responding to longer-term trend changes; and
- (iii) provide for *Market Participant* specific factors to be taken into account where these characteristics differ from those of the *region*.
- (b) AEMO intends that the application of the Procedures will meet the prudential standard on average over time, with no systematic or persistent bias in the estimated MCL for any category of Market Participants. Given the nature of the estimation process and the information used in calculating these Procedures both of which are backwards-looking from time to time it can be expected that the prudential standard may not be met or may be exceeded. While AEMO is required to publish an annual report of the performance of these Procedures in meeting the prudential standard (Clause 3.3.8(f) of the NER), several years' experience of operating the Procedures will be required before a detailed evaluation of their performance can be undertaken.

CREDIT LIMIT PROCEDURES



- (a) Regional inputs used in the volatility factor calculation
  - (i) The historical regional load, RRP and the relevant time period are used to calculate the level of total outstandings for a given region, without adjusting for generation or reallocations.
  - (ii) Estimated regional load and estimated RRP are calculated on a seasonal basis, using an exponential weighted moving average process that considers all available data for the relevant season. This approach considers the seasonal data as a continuous series over the entire period for which data is available.
  - (iii) The level of OSL and PM required to meet a 2% POE for each *region* is assessed against the historical *regional outstandings*. The OSL and PM requirements are determined with regard to estimated *regional loads*, estimated *regional* RRPs, estimated volatility factors (VFs) for the PM and OSL and the appropriate time periods (T<sub>OSL</sub>,T<sub>RP</sub>).
  - (b) Calculating the appropriate level of volatility
    - (i) The distribution from one day to the next in the level of *outstandings* (volatility) is used to establish the point on that distribution consistent with a 2% POE for a given *region*. The point on the distribution consistent with a 2% POE differs by *region*.
    - (ii) AEMO publishes its calculation of the percentile of the volatility distribution consistent with a 2% POE for each region annually in advance.

#### 4.2.3. Approach to calculating OSL and PM

- (a) The approach to calculating a Market Participant's OSL and PM considers:
  - (i) *regional* parameters such as estimated RRP and estimated volatility;
  - (ii) an estimate of a Market Participant's future load, generation and reallocations; and
  - (iii) a *Market Participant's* specific characteristics, through the use of a load-weighted price ratio (LWPR) for *load, generation* and *reallocations*.
- (b) The LWPR is:
  - based on the Market Participant's expected half hourly-profile for load (adjusted for MLFs), generation (adjusted for MLFs), or reallocations as appropriate, as well as expected regional half-hourly RRPs; and
  - (ii) The LWPR is expressed as an index relative to the expected half hourly RRP, where a value greater than one indicates that a *Market Participant's* load-weighted price is higher than that for the *region*.

# 4.3. Parameters used in these Procedures

# 4.3.1. Elements common to all regions

(a) Season definitions

There are three seasons used for all regions:

- (i) Summer, which is the period beginning 1 December and ending 31 March;
- (ii) Winter, which is the period beginning 1 May and ending 31 August; and
- (iii) Shoulder, which is the month of April; and the period from 1 September to 30 November.

Unless explicitly stated, all factors and calculated items are performed for each season.

#### CREDIT LIMIT PROCEDURES



- (b) Outstandings Limit Time Period (T<sub>OSL</sub>) and Reaction Period Time Period (T<sub>RP</sub>) The OSL time period (T<sub>OSL</sub>) is the typical number of trading days used to calculate a Market Participant's OSL. It has two components, namely:
  - (i) the *billing period*, which is defined as seven days; and
  - (ii) the payment period, which is estimated to be 28 days.
  - Accordingly, the OSL time period (TosL) is 35 days.

The *reaction period* time period  $(T_{RP})$  is seven days.

- (c) Goods and Services Tax rate (GST)
  - (i) The GST rate is the value of the GST which is applicable for the three month period following the date of the OSL and PM calculation.
  - (ii) GST applies to *energy* purchases and sales in the NEM. Accordingly, the OSL and PM calculation allows for the additional liability due to GST on the value of *AEMO*'s estimate of *energy* trading. As *reallocation transaction* amounts do not attract GST, it is not applied to the *reallocation* elements of the calculation.

## 4.3.2. Regional level calculations

- (a) The parameters resulting from the *regional* level calculations are identical for all *Market Participants. AEMO* publishes the seasonal parameters in advance for all *regions.*
- (b) Calculations used in determining VF for the OSL (VFOSL<sub>R</sub>) and the PM (VFPM<sub>R</sub>)
  - Regional level parameters are calculated for each season:
    - (A) estimated average RRP for the region (P<sub>R</sub>); and
    - (B) estimated average daily regional load (ERL<sub>R</sub>).
  - (ii) These parameters are used to derive the Outstandings Limit Volatility Factor (VFOSL<sub>R</sub>) and the Prudential Margin Volatility Factor (VFPM<sub>R</sub>). The VFOSL<sub>R</sub> and the VFPM<sub>R</sub> are derived from the distribution of the estimated *load* (ERL<sub>R</sub>) and estimated RRP (P<sub>R</sub>) and are set at a level to ensure that, for each *region*, the *prudential standard* is met.
- (c) Calculations used in determining a Market Participant's OSL and PM
  - (i) Regional level parameters calculated for each season:
    - (A) estimated half-hourly RRP (P<sub>HH,R</sub>) for the region;
    - (B) estimated capped average half-hourly RRP for the *region* for cap value C (P<sub>HH,R,C</sub>); and
    - (C) estimated average half-hourly regional load (ERL<sub>HH,R</sub>).
  - (ii) These parameters are used to adjust a *Market Participant's* characteristics for its behaviour relative to that of the relevant *region*. These parameters are the same for all *Market Participants* in a given *region*.

#### 4.3.3. Market Participant specific calculations

- (a) The calculation of a Market Participant's OSL considers:
  - the Market Participant's trading behaviour in the NEM, including energy purchases (ELR), generation sales (EGR) and reallocation (RCR, RCSR, RCCR, C where the Market Participant is the credit party and RDR, RDSR, RDCR, c where the Market Participant is the debit party) (refer to sectionclause 9.4.5);
  - swap *reallocations*, valued at the difference between the strike price (PCS<sub>R</sub>) and the VF adjusted average RRP;
  - (iii) cap reallocations (. Ffloor reallocations are not included in the calculation);



#### CREDIT LIMIT PROCEDURES

- (iv) the relationship between regional load and the Market Participant's MLF adjusted load, expressed in a Participant Risk Adjustment Factor (PRAFLR) that adjusts the OSL and PM to reflect the Market Participant's relative risk of their load;
- the relationship between *regional load* and the *Market Participant's* MLF adjusted generation, expressed in a Participant Risk Adjustment Factor (PRAF<sub>G,R</sub>) that adjusts the OSL and PM to reflect the *Market Participant's* relative risk of their generation;
- (vi) the relationship between *regional load* and the *Market Participant's* net energy and swap *reallocations*, expressed in a Participant Risk Adjustment Factor (PRAF<sub>R,R</sub>) that adjusts the OSL and PM to reflect the *Market Participant's* relative risk of their swap and energy *reallocations*;
- (vii) the relationship between regional load and the Market Participant's net cap reallocations, expressed in a Participant Risk Adjustment Factor (PRAF<sub>R,R,C</sub>) that adjusts the OSL and PM to reflect the Market Participant's relative risk of their cap reallocations; and
- (viii) the distribution of credit and debit amounts across *regions*. In cases where there is more credit amount than debit amount in a given region, the OSL reduction attributable to the credit in excess of the debit amount (up to the amount of the total of debit amount in excess of credit amount in each of the other *regions*) is calculated without the VF. This approach is based on an assumption that high prices are not correlated across *regions*.
- (b) The methodology to determine In calculating a PM for eacha Market Participant, AEMO applies one of two methodologies:
  - (ix)(i) PM Full Offset (applicable to a Market Participant that has opted to apply PM Full Offset under clause 4.3.5 for the period to which the calculation applies). The calculation methodology for PM Full Offset is based on similar components to the OSL,that correspond with the following key differences:OSL calculation described above, with reallocation amounts taken into account in accordance with clause 9.4.5.
  - (x)(ii) In determining PM Limited Offset (applicable in all other cases). The calculation methodology for PM Limited Offset is based on components that correspond with the PM,OSL calculation, but excluding the procedure excludes a Market Participant's:
    - (A) quantity and pattern of *trading amounts* where the estimate of the aggregate of all *trading amounts* for the period being assessed is a positive amount; and
    - (B) quantity and pattern of *reallocation amounts* where the estimate of the aggregate of all *reallocation* amounts for the period being assessed is a positive amount.

(b)(c) The PM is always assessed over a period equal to the *reaction period* (T<sub>RP</sub>, defined as seven days).

# 4.3.4. General calculation principles for OSL and PM

- (a) A scaling factor is used to account for GST.
- (b) After adjustments to a *Market Participant's* estimated *load, generation* and *reallocations,* a *Market Participant's* OSL is calculated as a function of:
  - (i) The Market Participant's estimated load, generation, and reallocations;
  - (ii) the estimated RRP, adjusted by a PRAF specific to that *Market Participant*, and
  - (iii) the VF for the OSL applicable to the relevant region (VFOSL<sub>R</sub>);
  - (iv) GST; and

TBA Page 20 of 29Doc Ref: LEGAL-7-183

dd month yyyy

Page 12 of 32

CREDIT LIMIT PROCEDURES



- (v) the OSL time period (TosL), which is 35 days.
- (c) A *Market Participant's* PM is calculated on a similar basis, using parameters specific to the *reaction period*, T<sub>RP</sub>.
- (d) The OSL may be negative but no less so than the absolute value of the PM. The PM may not be less than zero.
- (e) Rounding is applied to the OSL and PM to eliminate insignificant changes and to simplify the management of credit support.

## 4.3.5. Application of Full Offset

- (a) PM Full Offset can be applied in determining a Market Participant's PM if:
  - (i) the PM is to apply for a period commencing on or after 30 November 2017; and
    - (ii) the Market Participant has opted to apply PM Full Offset under this clause for the period to which the PM calculation applies, and that option has been recorded in AEMO's prudential systems.
- (b) A Market Participant may at any time opt to:
  - (i) apply PM Full Offset; or
  - (ii) disable PM Full Offset (in which case PM Limited Offset will apply),

using the request form specified by AEMO for that purpose, with an effective date not less than 10 *business days* after submitting the form.

(c) After successful validation of an application, the option will be recorded in AEMO's prudential systems and confirmation will be sent to the *Market Participant*.

**Commented [DJ1]:** Additional change inserted for 2<sup>nd</sup> stage consultation

CREDIT LIMIT PROCEDURES



# 5. THE OUTSTANDINGS LIMIT CALCULATION

The OSL Calculation is represented by:  $OSL = \Sigma_R MAX(OSL_{R,I}, OSL_{R,U})$ 

OSL <sub>R,U</sub> = OSL <sub>R,I</sub> =	– (VEG <sub>R</sub> + VRC <sub>R</sub> + RC\$ <sub>R</sub> ) x T <sub>OSL</sub> (VEL <sub>R</sub> + VRD <sub>R</sub> ) x T <sub>OSL</sub> / VFOSL <sub>R</sub> – (VEG <sub>R</sub> + VRC <sub>R</sub> ) x T <sub>OSL</sub> / VFOSL <sub>R</sub>	(OSL increased by debit) (OSL decreased by credit)
	+ (RD\$ <sub>R</sub> - RC\$ <sub>R</sub> ) x T <sub>OSL</sub>	
VEL <sub>R</sub> =	EL <sub>R</sub> x P <sub>R</sub> x PRAF <sub>L,R</sub> x VFOSL <sub>R</sub> x (GST + 1)	(value of energy load)
VEG <sub>R</sub> =	EG <sub>R</sub> x P <sub>R</sub> x PRAF <sub>G,R</sub> x VFOSL <sub>R</sub> x (GST + 1)	(value of energy generation)
VRD <sub>R</sub> =	RD <sub>R</sub> x P <sub>R</sub> x PRAF <sub>R,R</sub> x VFOSL <sub>R</sub>	(value of debit energy reallocations)
	+ RDS <sub>R</sub> x (P <sub>R</sub> x PRAF <sub>R,R</sub> x VFOSL <sub>R</sub> – PDS <sub>R</sub> )	(value of debit swap reallocations)
	+ Σc [RDC <sub>R,C</sub> x	
	(PR x PRAFR,R x VFOSLR – PR x PRAFR,R,C x VFOSLR)	] (value of debit cap <i>reallocations</i> )
VRC <sub>R</sub> =	RC <sub>R</sub> x P <sub>R</sub> x PRAF <sub>R,R</sub> x VFOSL <sub>R</sub>	(value of credit energy reallocations)
	+ RCS <sub>R</sub> x (P <sub>R</sub> x PRAF <sub>R,R</sub> x VFOSL <sub>R</sub> – PCS <sub>R</sub> )	(value of credit swap reallocations)
	+ Σc [RCC <sub>R,C</sub> x	
	(PR x PRAFR,R x VFOSLR – PR x PRAFR,R,C x VFOSLR)	] (value of credit cap reallocations)

#### where:

# Regional Parameters: GST Represents the applicable rate for the Goods and Services Tax. PR Represents AEMO's estimate of the average future RRP for each region R. TosL Is the OSL time period, which is 35 days. VFOSLR Is a volatility factor, which is a scaling factor specific to the OSL used to achieve the prudential standard for each region R. Market Participant Specific Parameters:

Represents the regional OSL with full allowance for regional volatility. OSL<sub>R,U</sub> OSL<sub>R,I</sub> Represents the regional OSL with no allowance for regional volatility. VELR Represents the value of load for a Market Participant in region R. VEGR Represents the value of generation for a Market Participant in region R. VRD<sub>R</sub> Represents the value of debit energy reallocations for a Market Participant in region R. VRCR Represents the value of credit energy reallocations for a Market Participant in region R. Is a Participant Risk Adjustment Factor (Ioad) used to adjust the OSL and PM for a Market PRAF<sub>L,R</sub> Participant to reflect their relative load risk and achieve the prudential standard in region R for the Market Participant.

Page 14 of 32

# CREDIT LIMIT PROCEDURES



PRAF <sub>G,R</sub>	Is a Participant Risk Adjustment Factor (generation) used to adjust the OSL and PM for a participant to reflect their relative generation risk and achieve the prudential standard in region R for the Market Participant.
PRAF <sub>R,R</sub>	Is a Participant Risk Adjustment Factor (energy and swap reallocations) used to adjust the OSL and PM for a <i>Market Participant</i> to reflect their relative energy and swap reallocation risk and achieve the <i>prudential standard</i> in <i>region</i> R for the <i>Market Participant</i> .
PRAF <sub>R,R,C</sub>	Is a Participant Risk Adjustment Factor (cap reallocations) for a cap value of C used to adjust the OSL and <i>PM</i> for a <i>Market Participant</i> to reflect their relative risk of cap <i>reallocations</i> and achieve the <i>prudential standard</i> in <i>region</i> R for the <i>Market Participant</i> .
ELR	Represents AEMO's estimate of the Market Participant's average daily load in region R.
EGR	Represents AEMO's estimate of the Market Participant's average daily generation in region R.
RC <sub>R</sub>	Represents the average daily energy of prospective (ex ante) energy reallocation transactions, for which the Market Participant is the credit party in region R.
RD <sub>R</sub>	Represents the average daily <i>energy</i> of prospective (ex ante) energy reallocation transactions for which the Market Participant is the debit party in region R.
RCS <sub>R</sub>	Represents the average daily <i>energy</i> of prospective (ex ante) swap <i>reallocation transactions</i> , for which the <i>Market Participant</i> is the credit party in <i>region</i> R.
RDS <sub>R</sub>	Represents the average daily <i>energy</i> of prospective (ex ante) swap reallocation transactions for which the Market Participant is the debit party in region R.
PCS <sub>R</sub>	Represents the swap energy-weighted average strike price for prospective (ex ante) swap reallocation transactions for which the Market Participant is the credit party in region R.
PDS <sub>R</sub>	Represents the swap energy-weighted average strike price for prospective (ex ante) swap reallocation transactions for which the Market Participant is the debit party in region R.
RCC <sub>R,C</sub>	Represents the average daily <i>energy</i> of <u>prospective</u> (ex ante) cap <i>reallocation transactions</i> for which the <i>Market Participant</i> is the credit party, for a cap value C in <i>region</i> R.
RDC <sub>R,C</sub>	Represents the average daily <i>energy</i> of prospective (ex ante) cap reallocation transactions for which the <i>Market Participant</i> is the debit party, for a cap value C in <i>region</i> R.
RC\$ <sub>R</sub>	Represents the average daily dollar amount of prospective (ex ante) dollar reallocation transactions for which the Market Participant is the credit party, in region R.
RD\$ <sub>R</sub>	Represents the average daily dollar amount of prospective (ex ante) dollar reallocation transactions for which the Market Participant is the debit party, in region R.
The calcul	ated value is rounded in accordance with sectionclause 10.1.
Detailed de	efinitions of each term are provided in section clause 9.

CREDIT LIMIT PROCEDURES



# 6. THE PRUDENTIAL MARGIN CALCULATION

The PM calculation is represented by:

PM =	=	PM <sub>L</sub> or
<u>РМ</u> ғ (е	either PM Limited Offset (PML) or PM Full Offset (PMF))	
DM		
<u>PM<sub>L</sub> =</u>		(DM Limited Offert)
+	— <u>+</u> MAX[Σ <sub>R</sub> (PM <sub>R,R</sub> ),0]	
<u>PM<sub>F</sub> =</u>	<u>MAX [ ∑<sub>R</sub>MAX(PM<sub>R,U</sub> , PM<sub>R,I</sub>), 0 ]</u>	(PM Full Offset)
PM <sub>R.E</sub> =	MAX [ (VEL <sub>R</sub> – VEG <sub>R</sub> ) x T <sub>RP</sub> , (VEL <sub>R</sub> – VEG <sub>R</sub> ) x T <sub>RP</sub> / \	VFPM <sub>R</sub> ]
PM <sub>R,R</sub> =		
	$(VRD_R - VRC_R) / VFPM_R \times T_{RP} + (RD_{R} - RC_{R})$	\$r) x Trp ]
<u>PM<sub>R,U</sub> =</u>	(VEL <sub>R</sub> + VRD <sub>R</sub> + RD\$ <sub>R</sub> ) x T <sub>RP</sub>	(PM increased by debit)
	<u>– (VEGr + VRCr + RC\$r) х Тгр</u>	(PM decreased by credit)
<u>PM<sub>R,I</sub> =</u>	(VEL <sub>R</sub> + VRD <sub>R</sub> ) x T <sub>RP</sub> / VFPM <sub>R</sub>	
	– (VEG <sub>R</sub> + VRC <sub>R</sub> ) x T <sub>RP</sub> / VFPM <sub>R</sub>	
	+ (RD\$ <sub>R</sub> – RC\$ <sub>R</sub> ) x T <sub>RP</sub>	
VEG <sub>R</sub> = VRD <sub>R</sub> = VRC <sub>R</sub> =	$\begin{split} & EG_{R} \ge P_{R} \ge PRAF_{G,R} \ge VFPM_{R} \ge (GST+1) \\ & RD_{R} \ge P_{R} \ge PRAF_{R,R} \ge VFPM_{R} \\ & + RDS_{R} \ge (P_{R} \ge PRAF_{R,R} \ge VFPM_{R} - PDS_{R}) \\ & + \Sigma_{C} [RDC_{R,C} \ge \\ & (P_{R} \ge PRAF_{R,R} \ge VFPM_{R} - P_{R} \ge PRAF_{R,R,C} \ge VFPM_{R})] \\ & RC_{R} \ge P_{R} \ge PRAF_{R,R} \ge VFPM_{R} \end{split}$	(value of energy generation) (value of debit energy reallocations) (value of debit swap reallocations) (value of debit cap reallocations) (value of credit energy reallocations)
	+ RCS <sub>R</sub> x (P <sub>R</sub> x PRAF <sub>R,R</sub> x VFPM <sub>R</sub> – PCS <sub>R</sub> ) + $\Sigma_C$ [RCC <sub>R,C</sub> x (P <sub>R</sub> x PRAF <sub>R,R</sub> x VFPM <sub>R</sub> – P <sub>R</sub> x PRAF <sub>R,R,C</sub> x VFPM <sub>R</sub> )]	(value of credit swap <i>reallocations</i> )
Where:	Parameters:	
GST	Represents the applicable rate for the Goods and Se	rvices Tax
PR		
гк T <sub>RP</sub>	Represents <i>AEMO</i> 's estimate of the average future RRP for each <i>region</i> R.	
VFPMR	Is the <i>reaction period</i> , which is seven days. Is a volatility factor, which is a scaling factor specific t <i>prudential standard</i> for each <i>region</i> R.	to the PM used to achieve the

# Market Participant Specific Parameters:

dd month yyyy

Page 16 of 32



PM <sub>R,E</sub>	Represents the value of <i>energy</i> in the <i>regional</i> PM with no allowance for <i>regional volatility</i> on net credit amounts.
PM <sub>R,R</sub>	Represents the value of <i>reallocations</i> in the <i>regional</i> PM with no allowance for <i>regional volatility</i> on net credit amounts.
PM <sub>R,U</sub>	Represents the regional PM (full offset) with full allowance for regional volatility.
PM <sub>R,I</sub>	Represents the regional PM with no allowance for regional volatility.
VEL <sub>R</sub>	Represents the value of load for a Market Participant in region R.
VEG <sub>R</sub>	Represents the value of generation for a Market Participant in region R.
VRD <sub>R</sub>	Represents the value of debit energy reallocations for a Market Participant in region R.
VRC <sub>R</sub>	Represents the value of credit energy reallocations for a Market Participant in region R.
PRAF <sub>L,R</sub>	Is a Participant Risk Adjustment Factor ( <i>load</i> ) used to adjust the OSL and PM for a <i>Market Participant</i> to reflect their relative <i>load</i> risk and achieve the <i>prudential standard</i> in <i>region</i> R for the <i>Market Participant</i> .
PRAF <sub>G,R</sub>	is a Participant Risk Adjustment Factor (generation) used to adjust the OSL and PM for a <i>Market Participant</i> to reflect their relative generation risk and achieve the <i>prudential standard</i> in <i>region</i> R for the <i>Market Participant</i> .
PRAF <sub>R,R</sub>	is a Participant Risk Adjustment Factor (energy and swap reallocations) used to adjust the OSL and PM for a <i>Market Participant</i> to reflect their relative energy and swap reallocation risk and achieve the <i>prudential standard</i> in <i>region</i> R for the <i>Market Participant</i> .
PRAF <sub>R,R,C</sub>	is a Participant Risk Adjustment Factor (cap reallocations) for a cap value of C used to adjust the OSL and PM for a <i>Market Participant</i> to reflect their relative risk of cap <i>reallocations</i> and achieve the <i>prudential standard</i> in <i>region</i> R for the <i>Market Participant</i> .
ELR	represents AEMO's estimate of the Market Participant's average daily load in region R.
EGR	represents AEMO's estimate of the Market Participant's average daily generation in region R.
RC <sub>R</sub>	represents the average daily <i>energy</i> of prospective (ex ante) energy <i>reallocation transactions</i> , for which the <i>Market Participant</i> is the credit party in <i>region</i> R.
RD <sub>R</sub>	represents the average daily <i>energy</i> of prospective (ex ante) energy reallocation transactions for which the Market Participant is the debit party in region R.
RCS <sub>R</sub>	represents the average daily <i>energy</i> of prospective (ex ante) swap <i>reallocation transactions</i> , for which the <i>Market Participant</i> is the credit party in <i>region</i> R.
RDS <sub>R</sub>	represents the average daily <i>energy</i> of prospective (ex ante) swap reallocation transactions for which the Market Participant is the debit party in region R.
PCS <sub>R</sub>	represents the swap energy-weighted average strike price for prospective (ex ante) swap reallocation transactions for which the Market Participant is the credit party in region R.
PDS <sub>R</sub>	represents the swap energy-weighted average strike price for prospective (ex ante)-swap reallocation transactions for which the Market Participant is the debit party in region R.
RCC <sub>R,C</sub>	represents the average daily <i>energy</i> of prospective (ex ante) cap <i>reallocation transactions</i> for which the <i>Market Participant</i> is the credit party, for a cap value C in <i>region</i> R.
RDC <sub>R,C</sub>	represents the average daily <i>energy</i> of prospective (ex ante) cap reallocation transactions for which the <i>Market Participant</i> is the debit party, for a cap value C in <i>region</i> R.
RC\$ <sub>R</sub>	represents the average daily dollar amount of prospective (ex ante) dollar reallocation transactions for which the Market Participant is the credit party, in region R.
	represents the average daily dollar amount of prospective (ex ante) dollar reallocation

TBA Page 20 of 29Doc Ref: LEGAL-7-183



CREDIT LIMIT PROCEDURES

Detailed definitions of each term are provided in sectionclause 9.

TBA Page 20 of 29Doc Ref: LEGAL-7-183

CREDIT LIMIT PROCEDURES

# 7. THE TYPICAL ACCRUAL

Determination of a *typical accrual* amount is required for the purposes of determining a *call amount* under NER clause 3.3.11(2).

It is assumed that under typical conditions cap and floor *reallocations* will not take effect. The *typical accrual* calculation is represented by:

TA = DTA x T

 $DTA = \Sigma_R DTA_R$ 

(daily typical accrual)

DTA <sub>R</sub> =	EL <sub>R</sub> x P <sub>R</sub> x (GST + 1)	(typical daily value of energy load)
	- EG <sub>R</sub> x P <sub>R</sub> x (GST + 1)	(typical daily value of energy generation)
	+ RD <sub>R</sub> x P <sub>R</sub>	(typical daily value of debit energy reallocations)
	– RC <sub>R</sub> x P <sub>R</sub>	(typical daily value of credit energy reallocations)
	+ RDSR x (PR- PDSR)	(typical daily value of debit swap reallocations)
	- RCS <sub>R</sub> x (P <sub>R</sub> - PCS <sub>R</sub> )	(typical daily value of credit swap reallocations)
	+ $(RD\$_R - RC\$_R)$	(typical daily net value of dollar reallocations)

# Where:

# **Regional Parameters:**

GST	Represents the applicable rate for the Goods and Services Tax.
PR	Represents AEMO's estimate of the average future RRP for each region R.
т	Is the number of days over which the corresponding <i>outstandings</i> are calculated.

# Market Participant Specific Parameters

ELR	Represents AEMO's estimate of the Market Participant's average daily load in region R.
EGR	Represents <i>AEMO</i> 's estimate of the <i>Market Participant's</i> average daily <i>generation</i> in <i>region</i> R.
RC <sub>R</sub>	Represents the average daily <i>energy</i> of prospective (ex ante) energy reallocation transactions, for which the Market Participant is the credit party in region R.
RD <sub>R</sub>	Represents the average daily <i>energy</i> of prospective (ex ante) energy <i>reallocation transactions</i> for which the <i>Market Participant</i> is the debit party in <i>region</i> R.
RCS <sub>R</sub>	Represents the average daily <i>energy</i> of prospective (ex ante) swap reallocation transactions, for which the Market Participant is the credit party in region R.
RDS <sub>R</sub>	Represents the average daily energy of prospective (ex ante) swap reallocation transactions for which the Market Participant is the debit party in region R.
PCS <sub>R</sub>	Represents the swap energy-weighted average strike price for prospective (ex ante) swap reallocation transactions for which the Market Participant is the credit party in region R.
PDS <sub>R</sub>	Represents the swap energy-weighted average strike price for prospective (ex ante) swap reallocation transactions for which the <i>Market Participant</i> is the debit party in region R.
Detailed d	efinitions of each term are provided in Section 9. clause 9.

TBA Page 20 of 29Doc Ref: LEGAL-7-183





# 8. CALCULATION OF PARTICIPANT RISK ADJUSTMENT FACTOR

Participant Risk Adjustment Factor (PRAF) is a *Market Participant* specific factor calculated by *AEMO* and used to adjust the PM and OSL for a *Market Participant* to reflect their relative risk. A separate PRAF is calculated for a *Market Participant's load, generation,* energy and swap *reallocations* and cap *reallocations*.

The PRAFs are based on the following calculations:

THEF	The PRAPS are based on the following calculations.			
PRAF <sub>L,R</sub> =	MAX[LWPR <sub>L,R</sub> ,(LWPR <sub>L,R</sub> ) <sup>2</sup> ]	(PRAF - <i>load</i> )		
PRAF <sub>G,R</sub> =	MAX[LWPR <sub>G,R</sub> ,(LWPR <sub>G,R</sub> ) <sup>2</sup> ]	(PRAF - generation))		
PRAF <sub>R,R</sub> =	MAX[LWPR <sub>R,R</sub> ,(LWPR <sub>R,R</sub> ) <sup>2</sup> ]	(PRAF - energy and swap reallocations)		
PRAF <sub>R,R,C</sub> =	$MAX[LWPR_{R,R,C},(LWPR_{R,R,C})^2]$	(PRAF cap reallocations for a cap value of C)		
		<i>.</i>		
LWPR <sub>L,R</sub> =		(Load-weighted price ratio - load)		
$LWPR_{G,R} =$	PGWP <sub>R</sub> / RLWP <sub>R</sub>	(Load-weighted price ratio - generation)		
$LWPR_{R,R} =$		ghted price ratio - energy and swap <i>reallocations</i> )		
$LWPR_{R,R,C} =$	PLWP <sub>R,C</sub> / RLWP <sub>R,C</sub>	(Load-weighted price ratio - cap reallocations)		
PLWP <sub>R</sub> = PGWP <sub>R</sub> =	Σнн (Рнн,r x ELнн,м,r) / (Σнн ELнн,r) Σнн (Рнн,r x EGнн,м,r) / (Σнн EGнн,r)	(Market Participant load-weighted price) (Market Participant generation-weighted price)		
PRWP <sub>R</sub> = reallocation-	Σнн (Рнн,  x  Rнн,  r) / (Σнн  Rнн,  r)	( <i>Market Participant</i> energy and swap weighted price)		
PLWP <sub>R,C</sub> =	Σнн (Phh,r,c x Rhh,r,c) / (Σнн Rhh,r,c)	(Market Participant load-weighted price		
		cap reallocations)		
RLWP <sub>R</sub> =	Σ <sub>HH</sub> (P <sub>HH,R</sub> x ERL <sub>HH,R</sub> ) / (Σ <sub>HH</sub> ERL <sub>HH,R</sub> )	(Regional load-weighted price)		
Rhh,r =		ospective-half-hourly energy reallocation position)		
position)	+ (RDS <sub>HH,R</sub> – RCS <sub>HH,R</sub> ) (Net $p$	rospective (ex-ante) half-hourly swap reallocation		
RHH,R,C =	(RDCuu P c – RCCuu P c) (Net-prospec	tive (ex-ante) half-hourly cap reallocation position		
Кпп,к,с –		for a Cap Value of C)		
where:				
Regional Pa	rameters:			
-		f-hourly expected load for each region R		
	Represents <i>AEMO</i> 's estimate of a capped half-hourly future RRP for each <i>region</i> R for a cap value of C.			
RLWP <sub>R</sub>	Represents AEMO's estimate of the regional load-weighted price in each region R.			
	Represents AEMO's estimate of the reg R.	jional load-weighted capped price in each region		

# Market Participant Specific Parameters:

EL <sub>HH,M,R</sub>	Represents AEMO's estimate of the Market Participant's half hourly-load adjusted for
	marginal loss factors in each region R.



# CREDIT LIMIT PROCEDURES

EG <sub>HH,M,R</sub>	Represents AEMO's estimate of the Market Participant's half-hourly generation adjusted for marginal loss factors in each region R.
EL <sub>HH,R</sub>	Represents AEMO's estimate of the Market Participant's half-hourly load in each region R.
EG <sub>HH,R</sub>	Represents <i>AEMO</i> 's estimate of the <i>Market Participant's</i> half-hourly generation in each <i>region</i> R.
LWPR <sub>L,R</sub>	Represents AEMO's estimate of the Market Participant's Load-Weighted Price Ratio ( <i>load</i> ) in region R.
LWPR <sub>G,R</sub>	Represents <i>AEMO's</i> estimate of the <i>Market Participant's</i> Load-Weighted Price Ratio ( <i>generation</i> ) in <i>region</i> R.
LWPR <sub>R,R</sub>	Represents <i>AEMO's</i> estimate of the <i>Market Participant's</i> (Load-Weighted Price Ratio (energy and swap <i>reallocations</i> ) in <i>region</i> R.
LWPR <sub>R,R,C</sub>	Represents <i>AEMO's</i> estimate of the <i>Market Participant's</i> Load-Weighted Price Ratio (cap reallocations) in <i>region</i> R.
PLWP <sub>R</sub>	Represents AEMO's estimate of the Market Participant's Participant Load-Weighted Price in region R.
PGWP <sub>R</sub>	Represents AEMO's estimate of the Market Participant's Participant Generation- Weighted Price in region R.
PRWP <sub>R</sub>	Represents <i>AEMO's</i> estimate of the <i>Market Participant's</i> Participant Energy and Swap Reallocation-Weighted Price in region R.
PLWP <sub>R,C</sub>	Represents AEMO's estimate of the Market Participant's Participant Load-Weighted Price Cap Reallocations in region R.
R <sub>HH,R</sub>	Represents <i>AEMO</i> 's estimate of the <i>Market Participant's</i> net half-hourly energy and swap reallocation in each <i>region</i> R.
R <sub>HH,R,C</sub>	Represents <i>AEMO</i> 's estimate of the <i>Market Participant's</i> net half-hourly prospective cap <i>reallocation</i> position for each <i>region</i> R for a cap value of C.
RC <sub>HH,R</sub>	Represents the half-hourly energy of prospective (ex ante) energy reallocation transactions for which the Market Participant is the credit party of region R.
RD <sub>HH,R</sub>	Represents the half-hourly energy of prospective (ex ante) energy reallocation transactions for which the Market Participant is the debit party in region R.
RCS <sub>HH,R</sub>	Represents the half-hourly energy of prospective (ex ante) swap reallocation transactions, for which the Market Participant is the credit party in region R.
RDS <sub>HH,R</sub>	Represents the half-hourly <i>energy</i> of prospective (ex ante) swap reallocation transactions for which the Market Participant is the debit party in region R.
RCC <sub>HH,R,C</sub>	Represents the half-hourly <i>energy</i> of prospective (ex ante) cap <i>reallocation transactions</i> for which the <i>Market Participant</i> is the credit party, for a cap value C in <i>region</i> R.
RDC <sub>HH,R,C</sub>	Represents the half-hourly <i>energy</i> of prospective (ex ante) cap reallocation transactions for which the <i>Market Participant</i> is the debit party, for a cap value C in region R.

CREDIT LIMIT PROCEDURES



# 9. DETAILS OF THE OSL AND PM COMPONENTS OF THE MCL

# 9.1. Adjustment for the Introduction and Repeal of a Carbon Price

On 1 July 2012, as a result of the introduction of the <u>the</u> Clean Energy Act 2011 (C<u>ommonwealth)EA</u>), the RRP in each region was estimated to have been increased by approximately \$20 per MWh in the medium term.

Historical prices used in calculating these Procedures have been adjusted by increasing the historical RRPs by \$20 per MWh for each trading interval prior to 1 July 2012.

In accordance with Australian Government policy, the CEA may beintroduced and was subsequently repealed with effect on or after. Following the effective repeal of the CEA and evidence of carbon price-exempt NEM wholesale spot prices AEMO will, as soon as practical, conduct an MCL review.

This from 1 July 2014, To reflect the impact on pricing in of these changes between 1 July 2012 and future MCL reviews will include adjustments to:

Remove the \$20 per MWh-30 June 2014 an adjustment on historical RRPs for each trading interval prior to 1 July 2012.

was applied to decrease historical RRPs by \$21 per MWh<sup>1</sup> for regions on the mainland and \$12 per MWh<sup>1</sup> for Tasmania for each trading interval from 1 July 2012 to 30 June 2014 (or a later date from which AEMO determines the direct carbon price impact is effectively removed from the RRP).-

Retrospective removal of the carbon price will not impact retrospective MCL levels.

# 9.2. Regional Level Factors

The following factors are calculated at the regional level.

# 9.2.1. Average Daily Regional Load (ERL<sub>R</sub>)

- (a) The average daily regional load for the region (ERL<sub>R</sub>) is AEMO's estimate of the average daily regional load for a region R to be used as an input for the purposes of achieving the desired prudential standard at a regional level.
- (b) The ERL<sub>R</sub> is calculated by season, using an exponential weighted moving average approach based on the previous value ERL<sub>R(previous)</sub> and the most recent regional loads for that season. The calculation is outlined below:
  - For each season calculate last year's actual average daily regional load (AERL<sub>R</sub>) using actual daily regional loads.
  - (ii) Calculate the current ERLR

 $ERL_R = ERL_{R(previous)} \times (1 - W_{L,R}) + AERL_R \times W_{L,R}$ Where:

. . . . .

 $\mathsf{ERL}_{\mathsf{R}(\mathsf{previous})}$  is the previously calculated value of the relevant seasons  $\mathsf{ERL}_{\mathsf{R}}.$ 

 $W_{L,R}$  is the weighting factor for average *regional loads*.

(c) The current value of W<sub>L,R</sub> is 70%. This weighting factor value is derived based on historic analysis of actual *regional loads* and chosen to best fit average *regional loads* with the exponential moving average approach. The weighting factor will be periodically reviewed by *AEMO* and adjusted following consultation with *Market Participants*.

TBA Page 20 of 29Doc Ref: LEGAL-7-183

<sup>&</sup>lt;sup>1</sup> These values may change if AEMO calculates a different<u>This is AEMO's</u> estimate of the direct impact of the carbon price from 1 July 2012 until the effective date of its removal from the RRP<u>30 June 2014</u>.

CREDIT LIMIT PROCEDURES

# 9.2.2. Average Price for the Region (P<sub>R</sub>)

- (a) The average price for the region (P<sub>R</sub>) is AEMO's estimate of the average seasonal RRP expected to prevail for a region R for the purposes of the OSL and PM calculation only. The estimated RRP will be the same for all Market Participants in that region.
- (b) The P<sub>R</sub> is calculated by season using an exponential weighted moving average approach based on the previous value P<sub>R(previous)</sub> and the most recent half-hourly RRPs for that season. The calculation is outlined below:
  - For each season calculate last year's actual average price (APR) using actual halfhourly RRP.
  - (ii) Calculate the current P<sub>R</sub>:
    - $P_R = P_{R(previous)} \times (1 W_{P,R}) + AP_R \times W_{P,R}$

Where:

P<sub>R(previous)</sub> is the previously calculated value of the relevant season's P<sub>R</sub>.

W<sub>P,R</sub> is the weighting factor for average prices.

- (iii) Where the change in the  $P_R$  from one season to the corresponding season in the following year is more than 10%, then the change in the value of  $P_R$  is restricted to an increase/decrease of +/- 10%.
- (iv) The current value of the W<sub>P,R</sub> is 10%. The weighting factor value is derived based on historic analysis of actual RRP and chosen to best fit average prices with the exponential moving average approach. The weighting factor will be periodically reviewed by AEMO and adjusted following consultation with Market Participants.
- (c) The change constraint in P<sub>R</sub> is designed to increase the stability in the MCL whilst maintaining the 2% POE *prudential standard*.
- (d) Where a new region is created, the historical RRPs will be taken from a proxy region as outlined in sectionclause 9.3.6.

# 9.3. Regional Level Factors Used in Calculating OSL and PM

# 9.3.1. Half-hourly Regional Load (ERL<sub>HH,R</sub>) Profile

- (a) The calculation of average half hourly regional loads (ERL<sub>HH,R</sub>) for the region is required to determine a regional load profile as an input into the PRAF calculation only. The average half-hourly regional load profile will be the same for all Market Participants in that region.
- (b) The ERL<sub>HH,R</sub> is calculated per half-hour by season using an exponential weighted moving average approach based on the previous value ERL<sub>HH,R</sub> (previous) and the most recent regional loads for that half-hour and season. The calculation is outlined below and repeated for each half-hour in a day (i.e. 48 times):
  - (i) For each season calculate last year's actual average regional load for the half-hour (AERLHH,R) using actual half-hourly regional loads.
  - (ii) Calculate the current ERLHH,R:

ERL<sub>HH,R</sub> = ERL<sub>HH,R</sub>(previous) x (1 – W<sub>L,R</sub>) + AERL<sub>HH,R</sub> x W<sub>L,R</sub>.

Where:

 $\mathsf{ERL}_{\mathsf{HH},\mathsf{R}(\mathsf{previous})}$  is the previously calculated value of the relevant seasons  $\mathsf{ERL}_{\mathsf{HH},\mathsf{R}}$ . W<sub>L,R</sub> is the weighting factor for average *regional loads* (see 9.2.1).





CREDIT LIMIT PROCEDURES

# 9.3.2. Half Hourly Regional Price (P<sub>HH,R</sub>) Profile

- (a) The calculation of average half-hourly prices for the *region* (P<sub>HH,R</sub>) is required to determine a regional price profile as an input into the PRAF calculations only. The average half-hourly *regional* price profile will be the same for all *Market Participants* in that *region*.
- (b) The P<sub>HH,R</sub> is calculated per half-hour by season using an exponential weighted moving average approach based on the previous value P<sub>HH,R(previous)</sub> and the most recent halfhourly RRPs for that half-hour and season. The calculation is outlined below and repeated for each half hour in a day (i.e. 48 times):
  - For each season, calculate last year's actual average regional price for the half hour (AP<sub>HH,R</sub>) using actual half-hourly RRP.
  - (ii) Calculate the current PHH,R:

PHH,R = PHH,R(previous) X (1 – WP,R) + APHH,R X WP,R.

Where:

 $P_{\text{HH},\text{R}(\text{previous})}$  is the previously calculated value of the relevant seasons  $P_{\text{HH},\text{R}}$ 

W<sub>P,R</sub> is the same as the weighting factor for average prices (see 9.2.2).9.2.2).

- (iii) Where the change in the  $P_{HH,R}$  from one season to the corresponding season in the following year is more than 10%, then the change in the value of  $P_{HH,R}$  is restricted to an increase/decrease of +/- 10%.
- (c) The change constraint in P<sub>HH,R</sub> is designed to increase the stability in the PRAF.
- (d) Where a new region is created, the historical RRPs will be taken from a proxy region as outlined in sectionclause 9.3.6.

#### 9.3.3. Half-hourly Regional Price (P<sub>HH,R,C</sub>) profile for cap value C

- (a) The calculation of average half-hourly capped prices for the region (P<sub>HH,R,C</sub>) is required to determine a regional price profile as an input into the PRAF calculations for cap reallocations only. The average half-hourly regional capped price profile will be the same for all Market Participants in that region.
- (b) The P<sub>HH,R,C</sub> is calculated per half-hour by season using an exponential weighted moving average approach based on the previous value P<sub>HH,R,C</sub>(previous) and the most recent capped half-hourly RRPs for that half-hour and season. The calculation is outlined below and repeated for each half-hour in a day (i.e. 48 times).
  - (i) For each season calculate last year's actual average price for the half-hour (AP<sub>HH,R,C</sub>) using actual half hourly RRP, but limiting any actual half-hourly RRP to the cap value C.
  - (ii) Calculate the current PHH,R,C

 $P_{HH,R,C} = P_{HH,R,C(previous)} x (1 - W_{P,R}) + AP_{HH,R,C} x W_{P,R}$ 

Where:

P<sub>HH,R,C</sub>(previous) is the previously calculated value of the relevant seasons P<sub>HH,R,C</sub>

 $W_{P,R}$  is the same as the weighting factor for average prices (see 9.2.2).

- (iii) Where the change in the P<sub>HH,R,C</sub> from one season to the corresponding season in the following year is more than 10%, then the change in the value of P<sub>HH,R,C</sub> is restricted to an increase of +/- 10%.
- (c) The change constraint in P<sub>HH,R,C</sub> is designed to increase the stability in the PRAF.
- (d) Where a new region is created, the historical RRPs will be taken from a proxy region as outlined in sectionclause 9.3.6.

CREDIT LIMIT PROCEDURES



# 9.3.4. Outstandings Limit Volatility Factor (VFOSL<sub>R</sub>)

- (a) The outstandings limit volatility factor (VFOSL<sub>R</sub>) is a number derived from the distribution of estimated *load* by estimated price and is used as an input to a *Market Participant's* OSL. The VFOSL<sub>R</sub> is calculated on a *regional* basis.
- (b) The VFOSL<sub>R</sub> is calculated by season using an exponential weighted moving average approach based on the previous value VFOSL<sub>R(previous)</sub> and the most recent half-hourly RRPs and *regional loads* for the season. The calculation is outlined below:
  - (i) For each season calculate last year's actual volatility factor (AVFOSLR) using actual half hourly RRP and *regional load*.
    - (A) For the relevant season, calculate half-hourly values of the product of RRP and total *load* in the *region*.
    - (B) Calculate the sum of these half-hourly values on a daily basis.
    - (C) Using the results of step b, calculate a rolling 35-day average payment for each day within the relevant season. This gives a distribution of the rolling 35-day average daily purchase (RADP).
    - (D) Calculate the mean (M) of the distribution RADP.
    - (E) Use the relevant percentile value (X) of the distribution RADP required to calibrate the regional level MCL to meet the *prudential standard*.
    - (F) Calculate the AVFOSL<sub>R</sub> to 1 decimal place, as:
    - (G)  $AVFOSL_R = X / M$
  - (ii) Calculate the current VFOSL<sub>R</sub>:

VFOSL<sub>R</sub> = VFOSL<sub>R(previous)</sub> x (1 – W<sub>VF,R</sub>) + AVFOSL<sub>R</sub> x W<sub>VF,R</sub>

Where:

 $\mathsf{VFOSL}_{\mathsf{R}(\mathsf{previous})}$  is the previously calculated value of the relevant season's  $\mathsf{VFOSL}_{\mathsf{R}}.$ 

 $W_{\text{VF,R}}$  is the weighting factor for volatility factors.

- (iii) Where the change in the VFOSL<sub>R</sub> from one season to the corresponding season in the following year is more than 10%, then the change in the value of VFOSL<sub>R</sub> is restricted to an increase/decrease of +/- 10%.
- (c) The current value of the W<sub>VF,R</sub> is 10%. The weighting factor value is derived based on historic analysis of actual VFs and chosen to best fit VFs with the exponential moving average approach. The weighting factor will be periodically reviewed by AEMO and adjusted following consultation with Market Participants
- (d) The change constraint in VFOSL<sub>R</sub> is designed to increase stability in the OSL.
- (e) Where a new region is created, the historical RRPs and loads will be taken from a proxy region as outlined in sectionclause 9.3.6.

## 9.3.5. Prudential Margin Volatility Factor (VFPM<sub>R</sub>)

- (a) The prudential margin volatility factor VFPM<sub>R</sub> is a number derived from the distribution of estimated load by estimated price and is used as an input to a *Market Participant's* PM. The VFPM<sub>R</sub> is calculated on a *regional* basis.
- (b) The VFPM<sub>R</sub> is calculated by season using an exponential weighted moving average approach based on the previous value VFPM<sub>R(previous)</sub> and the most recent half-hourly RRPs and *regional loads* for the season. The calculation is outlined below:
  - (i) For each season calculate last year's actual volatility factor (AVFPM<sub>R</sub>) using actual half-hourly RRP and *regional load*.

(ii)

CREDIT LIMIT PROCEDURES



- (A) For the relevant season, calculate half-hourly values of the product of RRP and total customer *load* in the *region*.
- (B) Calculate the sum of these half-hourly values on a daily basis.
- (C) Using the results of step b, calculate a rolling seven-day average payment for each day within the relevant season. This gives a distribution of the rolling seven-day average daily purchase (RADP).
- (D) Calculate the mean (M) of the distribution RADP.
- (E) Use the relevant percentile value (X) of the distribution RADP that has been chosen by AEMO to calibrate the regional level MCL to achieve the desired *prudential standard*.
- (F) Calculate the AVFPM<sub>R</sub> to 1 decimal place, as:
- (G)  $AVFPM_R = X / M$
- Calculate the current VFPMR:

VFPM<sub>R</sub> = VFPM<sub>R(previous)</sub> x (1 - W<sub>VF,R</sub>) + AVFPM<sub>R</sub> x W<sub>VF,R</sub>

#### Where:

 $VFPM_{R(previous)}$  is the previously calculated value of the relevant season's  $VFPM_R$ .  $W_{VF,R}$  is the weighting factor for volatility factors.

- (iii) Where the change in the VFPM<sub>R</sub> from one season to the corresponding season in the following year is more than 10%, then the change in the value of VFPM<sub>R</sub> is restricted to an increase/decrease of +/- 10%.
- (c) The current value of the weighting factor is 10%. The weighting factor value is derived based on historic analysis of actual VFs and chosen to best fit VFs with the exponential moving average approach. The weighting factor will be periodically reviewed by AEMO and adjusted following consultation with Market Participants.
- (d) The change constraint in  $VFPM_R$  is designed to increase stability in the PM.
- (e) Where a new region is created, the historical RRPs and *loads* will be taken from a proxy region as outlined in sectionclause 9.3.6.

#### 9.3.6. Regions with insufficient historical data

- (a) The approach for determining the VFOSL<sub>R</sub> and VFPM<sub>R</sub> for a *region* with less than 12 months historical data or less than an entire historical like season is to reference the VFOSL<sub>R</sub> and VFPM<sub>R</sub> for a *region* selected by *AEMO* that has sufficient historical data.
- (b) The selected proxy region would be:
  - For existing regions that have been modified by the addition or removal of connection points, the existing region.
  - (ii) For new *regions* with no *interconnection* history, a *region* with similar electrical size;
  - (iii) For new *regions* with *interconnection* for more than 12 months, the *interconnected region*.
  - (iv) For new regions created by the division of an existing region, the existing region.

Once there is sufficient historical data for a new *region*, (i) is to be applied. The second approach, (ii), would apply to any boundary change that affects *regions*.

# 9.4. Market Participant Specific Calculations

The following factors are calculated by AEMO for each Market Participant and are specific to that Market Participant.

CREDIT LIMIT PROCEDURES

# 9.4.1. Estimated Load (EL<sub>R</sub>)

The Estimated *Load* (EL<sub>R</sub>) for each *Market Participant* is a positive *energy* amount that represents the estimated value of the *Market Participant's* average daily *load* within *region* R for each season. The average daily *load* is estimated by reference to historical *loads* and evident trends in the *Market Participant's* usage patterns. AEMO may take into consideration information from the Market Participant when estimating this value. For new *Market Participant* using any relevant information available.

MNSPs operate so that energy is dispatched in a direction and at times leading to surplus settlement residue accruing and a credit in the MNSP's settlement account. The dispatched flow varies according to current market conditions, bears a low correlation with historical values and, therefore, cannot be reliably forecast into the future. Accordingly, the estimated *load* and estimated *generation* for a MNSP is zero.

# 9.4.2. Estimated Half-hourly Load (EL<sub>HH,R</sub>), (EL<sub>HH,M,R</sub>)

The estimated *load* (EL<sub>HH,R</sub>) and the *estimated load* (EL<sub>HH,M,R</sub>) adjusted for marginal loss factors for each *Market Participant* is a positive *energy* amount that represents the estimated value of the *Market Participant*'s half-hourly *load* within *region* R for each season. The half-hourly *load* is estimated by reference to historical *load patterns*. For new *Market Participant*s, the estimate will be agreed between *AEMO* and the *Market Participant* using any relevant information available.

# 9.4.3. Estimated Generation (EG<sub>R</sub>)

- (a) The estimated generation (EG<sub>R</sub>) for each Market Participant is a positive energy amount that represents the estimated value of average daily sent-out generation within region R for each season. The average daily sent-out generation is estimated based on historical generation patterns. AEMO may take into consideration information from the Market Participant when estimating this value. For new Market Participants, the estimate will be agreed between AEMO and the Market Participant using any relevant information available.
- (b) To maintain the *prudential standard*, where a *Market Participant's generating units* exhibit material variations in *generation* levels between two or more 35 day OSL time periods (Tost) in the previous twelve months, AEMO may estimate daily generation commensurate with a Tost period corresponding to a lower generation level.
- (c) In selecting the T<sub>OSL</sub> period for estimation purposes under paragraph (b), AEMO must take into account any clear seasonal patterns in the levels of generation from the relevant generating units.

# 9.4.4. Estimated Half-hourly Generation (EG<sub>HH,R</sub>), (EG<sub>HH,M,R</sub>)

The estimated generation (EGHH,R) and the estimated generation (EGHH,M,R) adjusted for marginal loss factors for each *Market Participant* is a positive energy amount that represents the estimated value of half-hourly sent-out generation within region R for each season. The half-hourly sent-out generation is estimated based on historical generation patterns. For new *Market Participant*, the estimate will be agreed between *AEMO* and the *Market Participant* using any relevant information available

# 9.4.5. Reallocation Amounts (RC<sub>R</sub>/RD<sub>R</sub>), (RCS<sub>R</sub>/RDS<sub>R</sub>), (PCS<sub>R</sub>/PCS<sub>R</sub>), (RCC<sub>R,C</sub>/RDC<sub>R,C</sub>), (RCS<sub>R</sub>/RDS<sub>R</sub>)

- (a) Clause 3.3.8 of the NER requires that OSLs and PMs are determined after taking into account the effect of *reallocations*. Substantial *reallocation, load* or both by a *Market Generator* (at a level approaching the estimated value of *energy* sales) can lead to its MCL being assessed at a value greater than zero.
- (b) The reallocation energy credit/debit (RC<sub>R</sub>/RD<sub>R</sub>) for each Market Participant is a positive energy amount that represents the estimated average daily energy of prospective (ex



Commented [DJ2]: Additional change inserted for 2<sup>nd</sup> stage consultation





CREDIT LIMIT PROCEDURES

ante) energy *reallocation* requests (i.e. do not specify a strike price) in the immediate future for which the *Market Participant* is the credit/debit party respectively, for *region* R.

- (c) The reallocation swap energy credit/debit (RCS<sub>R</sub>/RDS<sub>R</sub>) for each Market Participant is a positive energy amount that represents the estimated average daily energy of prospective (ex ante) swap reallocation requests in the immediate future for which the Market Participant is the credit/debit party respectively, for region R.
- (d) The reallocation swap price credit/debit (PCS<sub>R</sub>/PDS<sub>R</sub>) for each *Market Participant* is a positive dollar amount that represents the estimated swap energy-weighted average strike price of prospective (ex ante) swap *reallocation* requests in the immediate future for which the *Market Participant* is the credit/debit party respectively, for *region* R.
- (e) The reallocation cap energy credit/debit (RCC<sub>R,C</sub>/RDC<sub>R,C</sub>) for each Market Participant is a positive energy amount that represents the estimated average daily energy of prospective (ex ante) cap reallocation requests in the immediate future for which the Market Participant is the credit/debit party respectively, for region R and a cap value C.
- (f) For the purposes of simplifying the calculation, a number of predefined cap values will be chosen, aligned with the cap values of cap *reallocations* that have been registered (initially these will be \$100, \$200 and \$300). If a cap *reallocation request* has a strike price that does not align with a predefined cap value, it will be included in the next largest cap value. For example, a cap *reallocation* with an average strike price of \$290 would be included in the \$300 cap value. The predefined cap values will be reviewed during the annual review of the performance of these Procedures against the *prudential standard* detailed in sectionclause 11.
- (g) The reallocation dollar credit/debit (RC\$<sub>R</sub>/RD\$<sub>R</sub>) for each Market Participant is a positive dollar amount that represents the estimated average daily dollar value of all prospective (ex ante) dollar reallocation requests in the immediate future for which the Market Participant is the credit/debit party respectively, for region R.
- (h) AEMO estimates these average values according to one or more of following:

The quantity and type of reallocations accepted over the previous three months.

- (i) The quantity and type of *reallocations* proposed for up to three months<u>4 weeks</u> in the future from the effective date of the review. Credit *reallocation amounts* will be assessed where they meet the requirements in the ex ante time table for either the PM Full Offset or PM Limited Offset calculation. All prospective debit *reallocation amounts* will be assessed.
- (ii) Any sudden changes in *reallocation* patterns for periods in the immediate future. including lower credit *reallocation amounts*, higher debit *reallocation amounts*, or changes in the timing of lodgement and authorisation of *reallocation requests*.
- (iii) AEMO may consider written advice from Market Participants intending to commence regular prospective (ex ante) reallocations in determining the values. where the lodgement and authorisation of such-reallocation transactions do not occur according to <u>amounts would increase</u> the reallocation timetable, AEMO may immediately review the Market Participant's OSL and PM.MCL.
- (i) *Reallocation requests* based on floor offsets are not considered in the OSL and PM calculations.
- (j) The reallocation PRAFs have been designed to take account of the average daily profile and do not distinguish business and non-business days. Consequently, reallocation requests that AEMO considerconsiders inconsistent with the average daily valuation approach in these Procedures, for example, where the total of all reallocations cover in large part non-business days, may be ignored for the purpose of AEMO's estimation of the average daily energy and energy-weighted prices.
- (k) Ex post reallocations are not considered in the OSL and PM calculations. A demonstrated history of ex post reallocations does not give sufficient confidence that the practice will continue during periods of extreme RRPs. Ex post reallocations can assist

#### CREDIT LIMIT PROCEDURES



in management of total outstandings, but not in reducing OSLs. <u>Any large changes in</u> <u>reallocations at start of seasons may lead to an MCL transitional issue which will be</u> managed in accordance with clause 9.4.9.

#### 9.4.6. Half-hourly Reallocation Amounts (RC<sub>HH,R</sub>/RD<sub>HH,R</sub>), (RCS<sub>HH,R</sub>/RDS<sub>HH,R</sub>), (RCC<sub>HH,R,C</sub>/RDC<sub>HH,R,C</sub>)

- (a) The half-hourly *reallocation* amounts are estimated using an approach consistent with the average daily *reallocation* amounts.
- (b) The half-hourly reallocation energy credit/debit (RC<sub>HH,R</sub>/RD<sub>HH,R</sub>) for each Market Participant is a positive energy amount that represents the estimated half-hourly energy of prospective (ex ante) energy reallocation requests (i.e. do not specify a strike price) in the immediate future for which the Market Participant is the credit/debit party respectively, for region R.
- (c) The half-hourly reallocation swap energy credit/debit (RCS<sub>HH,R</sub>/RDS<sub>HH,R</sub>) for each Market Participant is a positive energy amount that represents the estimated half-hourly energy of prospective (ex ante) swap reallocation requests in the immediate future for which the Market Participant is the credit/debit party respectively, for region R.
- (d) The reallocation cap energy credit/debit (RCC<sub>HH,R,C</sub>/RDC<sub>HH,R,C</sub>) for each Market Participant is a positive energy amount that represents the estimated half-hourly energy of prospective (ex ante) cap reallocation requests in the immediate future for which the Market Participant is the credit/debit party respectively, for region R and a cap value C.

# 9.4.7. Participant Risk Adjustment Factors (PRAF<sub>L,R</sub>, PRAF<sub>G,R</sub>, PRAF<sub>R,R</sub>)

- (a) The Participant Risk Adjustment Factors (PRAF<sub>L,R</sub> or PRAF<sub>G,R</sub> or PRAF<sub>R,R</sub>) are factors derived by *AEMO* using historical data. They are used to reflect the relative risk of *Market Participants*' estimated *load*, *generation* and energy and swap *reallocations* respectively.
- (b) These PRAFs are based on an analysis of the relationship between half-hourly *regional load / generation / energy* and swap *reallocation* profiles, half-hourly *regional* prices and historic POE.
- (c) In determining of a Market Participant's PRAFs MLF-adjusted load and generation amounts are used to account for the impact of this variable on each Market Participant's prudential settings. Details of the calculation of the PRAFs are given in sectionclause 8.
- (d) The PRAF for each MCL review will be based on data from the previous like season where available and is determined to be representative of the *Market Participant's* current trading behaviour. Where insufficient historical data is available or the *Market Participant's* trading behaviour has changed significantly since the previous like season then a more representative range of historical data may be used. Where no data is available a default PRAF value of 1.05 for load (PRAF<sub>L,R</sub>) and 0.95 for generation (PRAF<sub>G,R</sub>) will be applied.

#### 9.4.8. Participant Capped Risk Adjustment Factor (PRAF<sub>R,R,C</sub>)

- (a) The Participant Risk Adjustment Factor (PRAF<sub>R,R,C</sub>) is a factor derived by *AEMO* using historical data. It is used to reflect the relative risk of *Market Participants*' cap reallocations with capped price.
- (b) The PRAF<sub>R,R,C</sub> is based on analysis of the relationship between half-hourly *regional* cap *reallocation* profiles, capped half-hourly *regional* prices and historic POE. Details of the calculation of the PRAF<sub>R,R,C</sub> are given in sectionclause 8.

# 9.4.9. Managing MCL season transition

The potential for OSL breaches is higher than normal where a *Market Participant's* MCL reduces at the start of a new season. Changes in trading activity or high *spot prices* at the end of the previous season can lead to the *Market Participant's outstandings* exceeding its OSL at

CREDIT LIMIT PROCEDURES



the start of the new season. If this situation is anticipated, AEMO will seek to discuss options with the *Market Participant* in advance for reducing the risk of a *trading limit* breach on the MCL effective date. If the *Market Participant* cannot prospectively manage its prudential position, AEMO will exercise its discretion to revise the MCL to reflect estimated *outstandings* over the season transition.

# 10. MAXIMUM CREDIT LIMIT DETERMINATION

The MCL determination for a *Market Participant* is the sum of the OSL and the PM. The MCL is the minimum value of *credit support* that must be lodged with *AEMO* by the *Market Participant*.

# 10.1. Rounding

- (a) The value of the MCL is determined as the sum of the *Market Participant's* OSL and the *Market Participant's* PM. The MCL and PM can never be less than zero.
- (b) The value of the MCL is then rounded up to the next multiple of \$10,000 for values up to \$250,000 and to the next multiple of \$100,000 for values above \$250,000 so that minor changes in a *Market Participant*'s average purchased *energy*, typically through contestable customer transfers, is unlikely to affect the end result of the MCL determination.
- (c) The value of the PM is rounded up to the nearest \$1,000. The value of the OSL is rounded up to the nearest \$1,000. This is performed to simplify the management of prudential requirements by *Market Participants*.

# 10.2. Maximum Credit Limit for New Entrants and Inactive Market Participants

- (a) Where a new Market Participant registers as a Market Customer, Market Generator or Market Small Generation Aggregator (SGA), AEMO will assess the OSL and PM that are to apply from the effective date of registration. AEMO's preference is that this calculation is based on information provided by the applicant, including:
  - expected *load* during the relevant period based on expected customer acquisition and transfer activity;
  - (ii) for Market Generators and SGASGAS, the expected capacity and output of generating units being registered, and projected load to be consumed during construction and commissioning; and
  - (iii) intention to utilise reallocations to cover part or all of traded energy.
- (b) Where an existing *Market Participant* has been inactive in the *market* for six months or more, for example, because they might be planning to exit the *market*, AEMO may determine both OSL and PM to be zero.
- (c) The following table has been provided as a guide to the nominal OSL and PM values that *AEMO* may determine as part of the assessment of a new *Market Participant* or an inactive *Market Participant*. Individual *Market Participant* calculations may vary.

Participant TYPE	REQUirement	OSL <sup>2</sup>	PM <sup>2</sup>
New <i>Market Generator</i> and SGA - not yet generating	Auxiliary/ commissioning load coverage	\$2,000 per 1 MW	\$500 per 1 MW
New <i>Market Customer</i> – planning to acquire customers	3 month growth estimates available	As per <del>section<u>clause 05,</u> \$8,000 minimum</del>	As per Sectionclause 06, \$2,000 minimum

<sup>2</sup> For *Market Generators* and <del>SGASGAS</del>, OSL assumes 2% house *load*, 24 hours per day for 35 days with a VFOSL<sub>R</sub> x P<sub>R</sub> of \$75/MWh and PM assumes 2% house *load*, 24 hours per day for 7 days with a VFPM<sub>R</sub> x P<sub>R</sub> of \$90/MWh for each 1 MW of generating capacity rounded up to the nearest 1 MW.

TBA Page 20 of 29Doc Ref: LEGAL-7-183

Formatted: Font: 10 pt Formatted: Font: 10 pt

CREDIT LIMIT PROCEDURES



Participant TYPE	REQUirement	OSL <sup>2</sup>	PM <sup>2</sup>
Existing <i>Market Participant</i> – inactive	6 months inactive trading history available	\$0	\$0

- (d) Where a new active *Market Customer* is not able to provide any data on their expected *load* a default OSL of \$80,000 and PM of \$20,000 may be applied.
- (e) Any new *Market Participant* wishing to have *reallocations* taken into account in its MCL calculation must consult with *AEMO* on its expected *generation* and *load*.
- (f) Where a Market Participant's actual load appears to be significantly greater than that assumed upon registration, an MCL review will be undertaken at the earliest opportunity and a revised MCL issued.

# 10.3. Maximum Credit Limit for Market Network Service Providers

The MCL for a Market Network Service Provider (MNSP) is OSL + PM, where:

- (a) OSL (for T<sub>OSL</sub>) is set at the value of the highest unpaid liability accrued by the MNSP in the 12 month period preceding the time of calculation; and
- (b) PM (for  $T_{RP}$ ) is a value equal to 20% of the OSL.

# 11. REVIEW OF PROCEDURES AND PRUDENTIAL SETTINGS

# 11.1. Methodology and calculation factors

Clause 3.3.8(f) of the NER requires that at least once a year *AEMO* must review, prepare and *publish* a report on the effectiveness of the methodology in achieving the objective of these Procedures to ensure the *prudential standard* is met for the NEM, with any recommendations to enhance the methodology. *AEMO* anticipates that the weighting factors and the adjustment factors used in the calculation of *Market Participants'* OSL and PM will be reviewed around every three years under normal market conditions.

# 11.2. Market Participant Prudential Settings

- (a) Clause 3.3.8(l) states that AEMO must review the prudential settings that apply to each Market Participant no later than a year after the last determination or review of the Market Participant's prudential settings.
- (b) Clause 3.3.8(m) of the NER allows AEMO at any time, and for any reason that is consistent with the objective of these Procedures in meeting the *prudential standard, to* change the *prudential settings* that apply to a *Market Participant*, provided that any change to the *Market Participant's prudential settings* applies no earlier than one *business day* after the date AEMO notifies the *Market Participant* of changes to its *prudential settings*.

# 12. TRADING LIMIT

- (a) A Market Participant may provide credit support in excess of that required following application of these Procedures. Clause 3.3.10 of the NER states that the trading limit for the Market Participant will be determined from the difference between the total value of credit support and the PM. Note that where the PM exceeds the total credit support, the trading limit will be negative.
- (b) The following examples illustrate the *trading limit* in different scenarios (rounding has been ignored):
  - (i) For a Market Customer with credit support = \$100 and PM = \$16, then the trading limit = \$84. The Market Customer must always ensure that the total outstandings is less than \$84 (i.e. their debit position must not exceed \$84).



CREDIT LIMIT PROCEDURES

- (ii) For a Market Customer with credit support = \$50 and PM = \$80, then trading limit = \$-30. The Market Customer must always ensure that the total outstandings is more negative than \$-30 (i.e. they must maintain a credit of more than \$30).
- (iii) For a Market Generator with credit support = \$0 and PM = \$10, then trading limit = \$-10. The Market Generator must always ensure that the total outstandings is more negative than \$-10 (i.e. they must maintain a credit of more than \$10).
- (c) Note that in the above examples, a negative *outstandings* is considered to be a net *settlement* amount owed by *AEMO* to the *Market Participant*.