



1

FRC B2M Process Flows Sequence Diagrams

For the SA and WA Gas Retail Markets.

Version: 3.4 Last Update : 15 August 2011

Disclaimer/Preamble:

This document has been modified to comply as closely as possible with the jurisdictional conditions of both the South Australian and Western Australian gas retail markets in place since 1 October 2009. The reader needs to be aware of the following changes.

- (a) Several terms have been changed to a general term where possible with a market specific definition; and
- (b) in the interests of keeping new terms and acronyms to a minimum, the original word has been italicised where possible to indicate that its definition again depends on its location.

This approach is to promote interchange-ability in these documents for the benefit of stakeholders from both states

The terms and there relevant definitions are as follows:

Term:	South Australian Market Definition:	Western Australian Market Definition:
Market Operator	AEMO	REMCo
Retail Market Rules (RMR)	Retail Market Procedures	Retail Market Rules

For more information please contact the Market Operator in your state:

	AEMO	REMCo
Website:	http://www.aemo.com.au	http://www.remco.net.au

Version History

Versio n	Date	Author(s)	Changes and Comments
0.1	30/9/03	D Bone	Create shell
0.2	1/10/03	S. Jovanoski	Updated with Process Maps and Sequence Diagrams
0.3	2/10/03	S. Jovanoski	Updated with feedback from LogicaCMG
1.0	3/10/03	S. Jovanoski	Update with feedback from LogicaCMG and consistency checks
2.0	19/11/03	S Jovanoski, Z Gemmell, M Decker	 Updated to incorporate: Amendments included in 24 October 2003 version of <i>RMR</i>; Amendments included in BS C1.5 and ICD V1.5 Internal review; Participant feedback on version 1.0. Added process flows for Balancing, Allocation and Reconciliation (BAR)
2.01	1/12/03	Z Gemmell	Updated to incorporate comments received from Alinta Sales and Alinta Networks in response to v2.0
2.9	19/1/04	Z Gemmell	 Updated to incorporate: Comments received at the Quality Workshop (held 4&5 December 2003); Participant feedback on version 2.01 Amendments included in version 3.0 of the <i>RMR</i>; and Internal review.
3.0	7/5/04	Z Gemmell	 Updated to incorporate: Amendments included in version 4.0C of the <i>RMR</i>; and Amendments included in version 3.0 of the Interface Control Document
3.1	1/6/05	REMCo	Updated to reflect amendments incorporated in RMR V5.0.
3.2	15/11/05	REMCo	Updated to reflect amendments incorporated in <i>RMR</i> V5.2: - update of number of business days for processing permanent removal requests (R6); and - new flow chart for BAR calculation suspension process.
3.3	17/11/05	REMCo	Addition of RF(B2M)- BAR 14 Recalculation of Gas Day Results
3.4	15/08/2011	Z Gemmell	Generic documentation changes, including the addition of a preamble for the document to be applicable in the SA and WA gas retail markets.

REMCO



4

1. Table of Contents

1.	. TABLE OF CONTENTS	
2.	. INTRODUCTION	6
3.	. MARKET OPERATOR REGISTRY	
	PF(B2M) - R1.1 TRANSFER (MOVE-IN)	9
	PF(B2M) - R1.2: TRANSFER (NON MOVE-IN) (OBJECTION PROCESS NOT SHOWN)	
	PF(B2M) - R1.3: TRANSFER (NON-MOVE-IN) OBJECTION	
	PF(B2M) - R1.4: TRANSFER (NON-MOVE-IN) OBJECTION WITHDRAWAL	
	PF(B2M) - R2: CHANGE OF STANDING DATA	
	PF(B2M) - R3: New Connection	
	PF(B2M) - R4: DISCONNECTION	
	PF(B2M) - R5: RECONNECTION	
	PF(B2M) - R6: PERMANENT REMOVAL.	17
	PF(B2M) - R7: ERROR CORRECTION OF TRANSFER (NO OBJECTION)	
	PF(B2M) - R8: ERROR CORRECTION FOR PERMANENT REMOVAL OR NEW CONNECTION	
4.	. BALANCING AND RECONCILIATION (BAR)	
	PF(B2M) - BAR1: Shipper Register	
	PF(B2M) – BAR2: ALLOCATION INSTRUCTIONS	
	PF(B2M) – BAR3: BEFORE THE START OF THE GAS DAY (WESTERN AUSTRALIA)	
	PF(B2M) – BAR4: BEFORE THE START OF THE GAS DAY (SOUTH AUSTRALIA)	
	PF(B2M) – BAR5: DURING THE GAS DAY (WESTERN AUSTRALIA) (HOURLY)	
	PF(B2M) – BAR6: DURING THE GAS DAY (SOUTH AUSTRALIA) (HOURLY)	
	PF(B2M) – BAR7: ALLOCATION	
	PF(B2M) – BAR8: RECONCILIATION	
	PF(B2M) – BAR9: DEEMED INJECTIONS	
	PF(B2M) - BAR10: DELIVERY POINT APPORTIONMENT (WESTERN AUSTRALIA)	
	PF(B2M) - BAR11: CALCULATING SWING SERVICE	
	PF(B2M) - BAR12: OFF-MARKET SWING SERVICE PROCUREMENT	
	PF(B2M) - BAR13: ALLOCATING SWING SERVICE	
	PF(B2M) - BAR14: BAR (Suspension and) Recalculation of Gas Day Results	34
5.	. DATABASES	
	PF(B2M) - DB1: REQUEST FOR BULK STANDING DATA (BY CURRENT USER)	39
	PF(B2M) - DB2: MARKET OPERATOR TO PROVIDE HISTORICAL MARKET OPERATOR STANDING DATA	
	PF(B2M) - DB3: KEEPING NETWORK OPERATOR DATABASES ACCURATE	
6.	. METERING	42
	PF(B2M) - M1: PROVISION OF METERING DATA FOR BASIC-METERED DELIVERY POINTS	12
	PF(B2M) - M1. PROVISION OF METERING DATA FOR BASIC-METERED DELIVERY FOINTS PF(B2M) - M2: PROVISION OF METERING DATA FOR INTERVAL-METERED DELIVERY POINTS	
	PF(B2M) - M2: PROVISION OF METERING DATA FOR INTERVAL-METERED DELIVERY POINTS PF(B2M) - M3: PROVISION OF GATE-POINT METERING DATA	
	PF(B2M) - MS: PROVISION OF GATE-POINT METERING DATA PF(B2M) - M4: DETERMINATION OF WHETHER INTERVAL-METER SHOULD BE AT SITE	
	PF(B2M) - M4. DETERMINATION OF WHETHER INTERVAL-METER SHOULD BE AT SITE PF(B2M) - M5: DETERMINATION OF WHETHER DELIVERY POINT CAN BE CONVERTED TO BASIC-METERED DEL	
	POINT	
7.	. APPENDIX A SEQUENCE DIAGRAMS	
	SD(B2M) - R1: Transfer (Move-In) Clean End To End	
	SD(B2M) - R3: TRANSFER (NON-MOVE-IN) OBJECTION	
	SD(B2M) - R4: TRANSFER (NON-MOVE-IN) OBJECTION WITHDRAWAL	
	SD(B2M) - R5: TRANSFER (NON-MOVE-IN) OBJECTION MULTIPLE WITHDRAWALS	
	SD(B2M) - R6: CHANGE OF STANDING DATA (SINGLE/BULK)	
	SD(B2M) - R7: New Connection	
	SD(B2M) - R8: DISCONNECTION (CLEAN)	
	SD(B2M) - R9: RECONNECTION (CLEAN)	
	SD(B2M) - R10: PERMANENT REMOVAL (CLEAN)	

SD(B2M) - R11: PERMANENT REMOVAL (FAIL TO GET READ)	59
SD(B2M) - R12: Error Correction For Permanent Removal	60
SD(B2M) - R13: ERROR CORRECTION FOR NEW CONNECTION	61
SD(B2M) - R14: ERROR CORRECTION OF TRANSFER WITH OBJECTION RECEIVED FROM NETWORK OPERATOR	62
SD(B2M) - BAR2: ALLOCATION INSTRUCTIONS	63
SD(B2M) - BAR3: Shipper Register	64
SD(B2M) - DB1: KEEPING NETWORK OPERATOR DATABASES ACCURATE	65
SD(B2M) - DB2: PROVISION OF METERING DATA FOR BASIC-METERED DELIVERY POINTS	66
SD(B2M) - DB3: PROVISION OF METERING DATA FOR INTERVAL-METERED DELIVERY POINTS	67
SD(B2M) - DB4: PROVISION OF GATE-POINT METERING DATA	68
SD(B2M) - DB5: Above 10 TJ Determination	69
SD(B2M) - DB6: BELOW 10 TJ DETERMINATION	70
SD(B2M) – DB7: REQUEST FOR BULK STANDING DATA	71
SD(B2M) – DB8: REQUEST FOR HISTORICAL STANDING DATA (CLEAN)	

2. Introduction

The Business-to-Market (B2M) process flow charts contained in this document have been developed and updated as a working aid to assist the implementation of the South Australia and Western Australia Gas Retail Markets (SA/WA markets). They use the 'swimming lane' style and show the business process flow(s) between market participants, including links to and from B2B process flows.

When reading and using this document, please note the following:

- 1. The process flow charts are designed to complement, but not replace, the following source documents:
 - Retail Market Rules (RMR);
 - Market Operator Business Specification;
 - Interface Control Document (ICD).

The latest approved versions of these documents are published on the Market Operator website (see the preamble at the beginning of this document for the relevant Market Operator address).

- 2. While a reasonable effort has been made to ensure that these process flow charts are consistent with the *RMR* and the ICD, there may be differences between the process flow charts and the source reference documents. If there is a difference, the *RMR* and the ICD take precedence.
- 3. The process flow charts are not designed to aid the development of the B2B requirements for the SA/WA markets. The B2B process flows are provided separately in the Market Operator Information Pack and cross reference the B2M process flows.
- 4. The process flow charts are designed to, where possible, aid the identification of the necessary transactions between market participants. The following information is provided, where known:
 - Victorian Gas Market physical transaction name;
 - ICD logical transaction name;
 - Medium type eg aseXML, manual notice;
 - *RMR* rule reference(s).
- 5. The process steps within individual businesses are indicative only and do not necessarily identify all required process steps nor do they mandate the use of a particular process.
- 6. The drawing conventions used for these diagrams are as follows:
 - a. Multiple flow arrows exiting from a process step indicate two or more independent process flows that occur following the step. If a flow is conditional that condition will be noted on the flow arrow.
 - b. Alternative flows are indicated by a decision box containing a question.
- 7. The process flow charts are supported by sequence diagrams in Appendix A; where applicable.

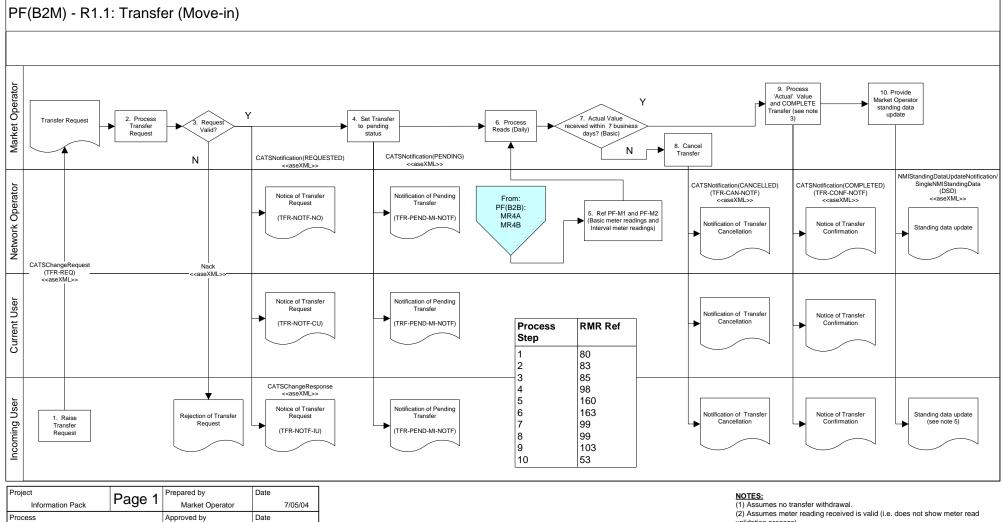
B2M Process Flows Sequence Diagrams

- 8. The document has been divided into logical components reflecting the *RMR* and ICD structures:
 - The Market Operator Registry
 - Balancing and Reconciliation (BAR)
 - Databases
 - Metering
 - Appendix A Sequence Diagrams.
- 9. Related Documents are listed in the table below (the latest versions are available on the Market Operator website):

Ref	Artefact Name	Responsible Party or Authors
1	Retail Market Rules	Market Operator
3	Market Operator Business Specification	Market Operator
3	Market Operator Interface Control Document	Market Operator

3. Market Operator Registry

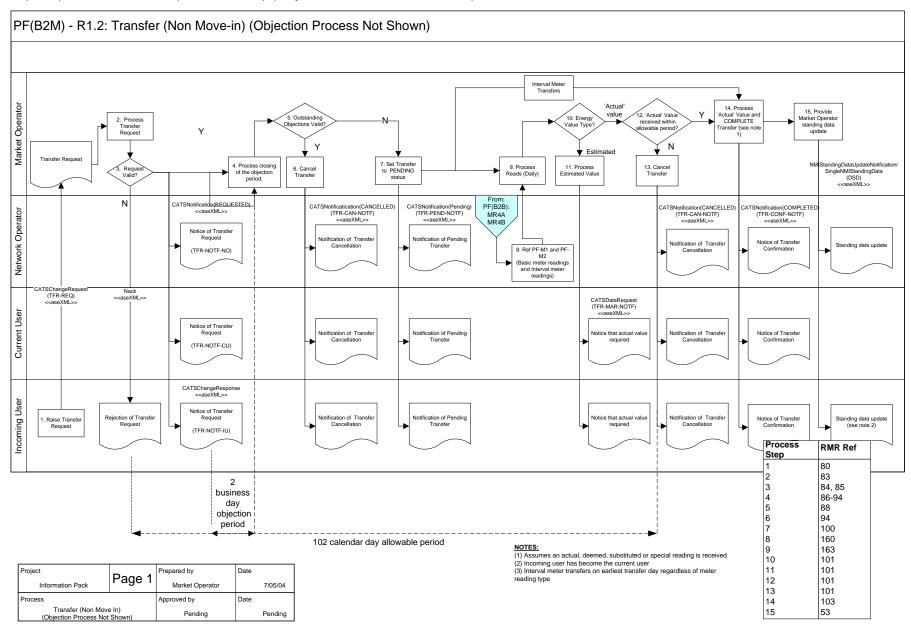
Market Operator Registry

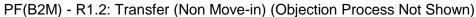


Transfer (Move In) Pending Pending

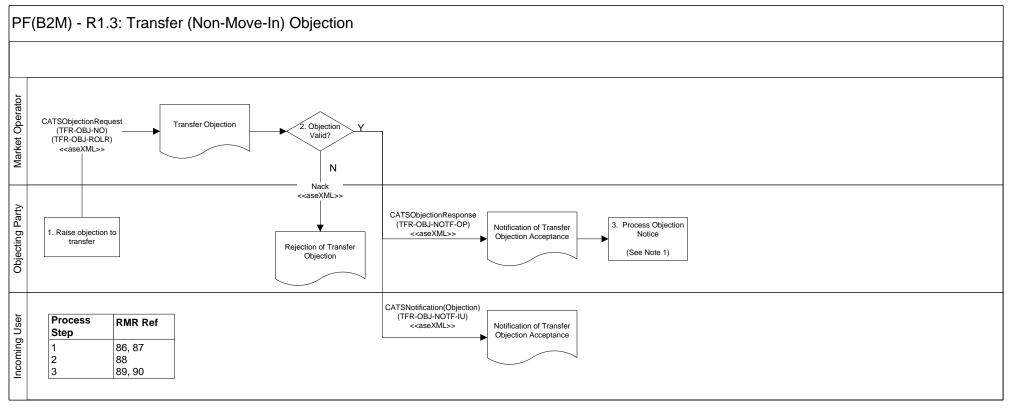
validation process)

(3) Assumes an actual, deemed, substituted or special reading is received (4) Assumes Network Operator does not send a NACK on CATSNotification (5) Incoming user has become the current user





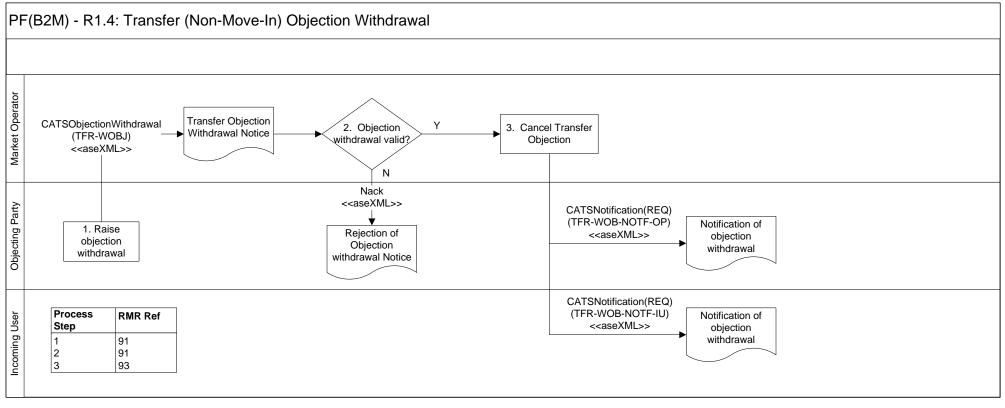
PF(B2M) - R1.3: Transfer (Non-Move-In) Objection



Project	Dogo 1	Prepared by	Date
Information Pack	Page 1	Market Operator	7/05/04
Process		Approved by	Date
Transfer (Non-Move-In)	Transfer (Non-Move-In) Objection		Pending

NOTES: (1) "Process Objection Notice" leads into the "Transfer Objection Withdrawal" process.

PF(B2M) - R1.4: Transfer (Non-Move-In) Objection Withdrawal

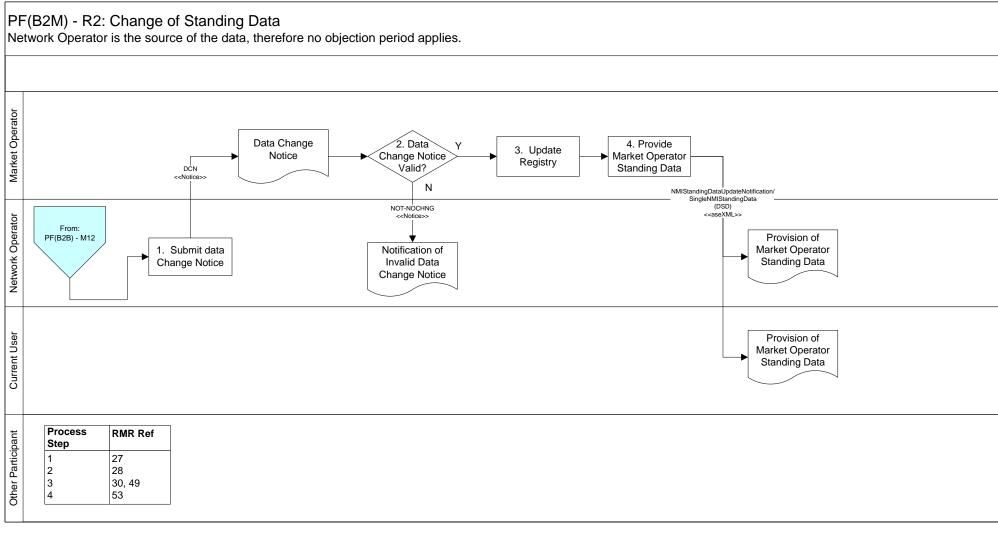


Project	Dogo 1	Prepared by	Date
Information Pack	Page 1	Market Operator	7/05/04
Process		Approved by	Date
Transfer (Non-Move-In) Objection Withdrawal		Pending	Pending

NOTES:

(1) In the event of multiple objections, the physical transaction at Step 3 may be CATSNotification(OBJ) or CATSNotification(PEN)

PF(B2M) - R2: Change of Standing Data

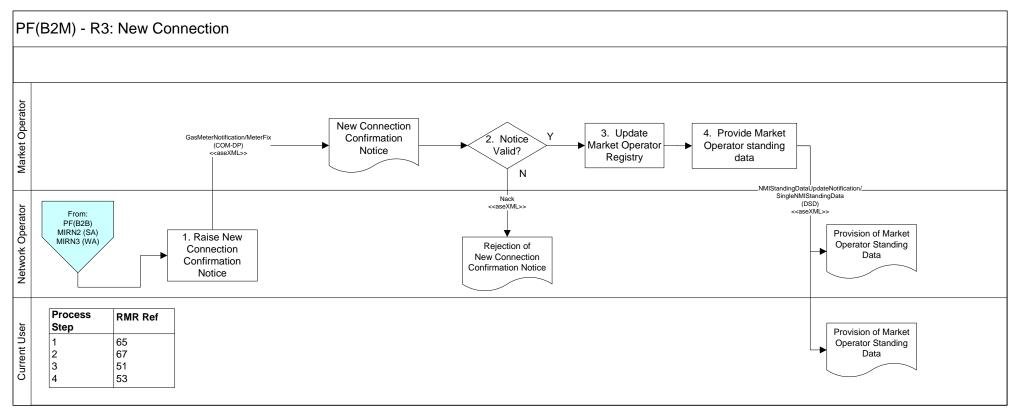


Project	Dogo 1	Prepared by	Date	
Information Pack	Page 1	Market Operator		7/05/04
Process Change of Standing Data (Initiated by Network Operator)		Approved by	Date	
		Pending		Pending

NOTES:

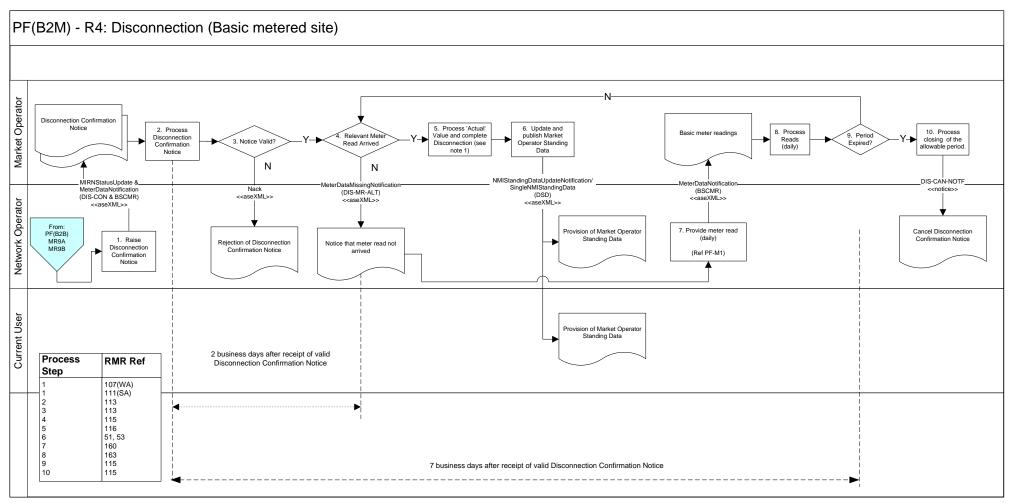
(1) Process flow does not show the process for multiple data change transactions.

PF(B2M) - R3: New Connection



Project	Dogo 1	Prepared by	Date
Information Pack	Page 1	Market Operator	7/05/04
Process		Approved by	Date
New Connection		Pending	Pending

PF(B2M) - R4: Disconnection

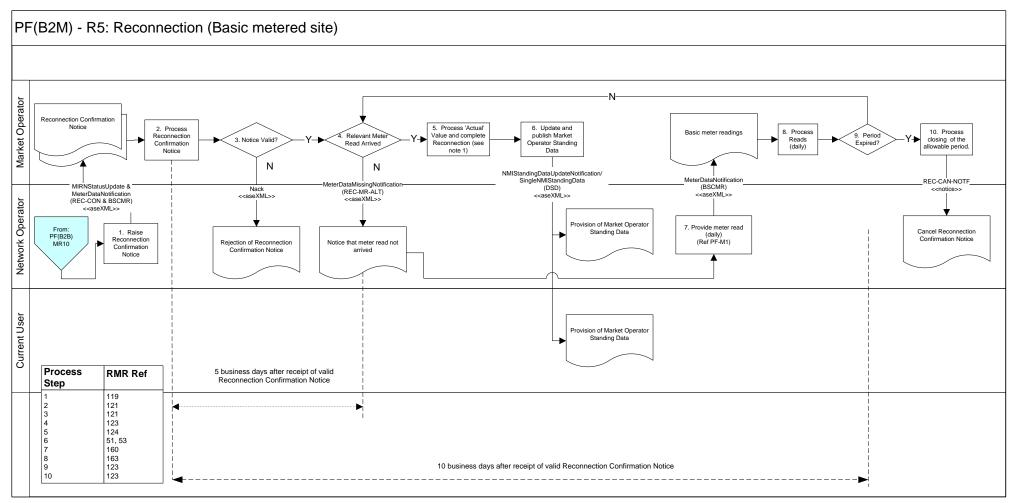


Project	Dogo 1	Prepared by	Date
Information Pack	Page 1	Market Operator	7/05/04
Process		Approved by	Date
Disconnection (Basic Metered Site)		Pending	Pending

NOTES:

 Assumes an actual, estimated, or subtituted meter reading is received.
 Same process applies for interval meters, where the only change is the type of meter reading provided at step 7.
 Assumes no other transactions (e.g. reconnection) are in progress

PF(B2M) - R5: Reconnection

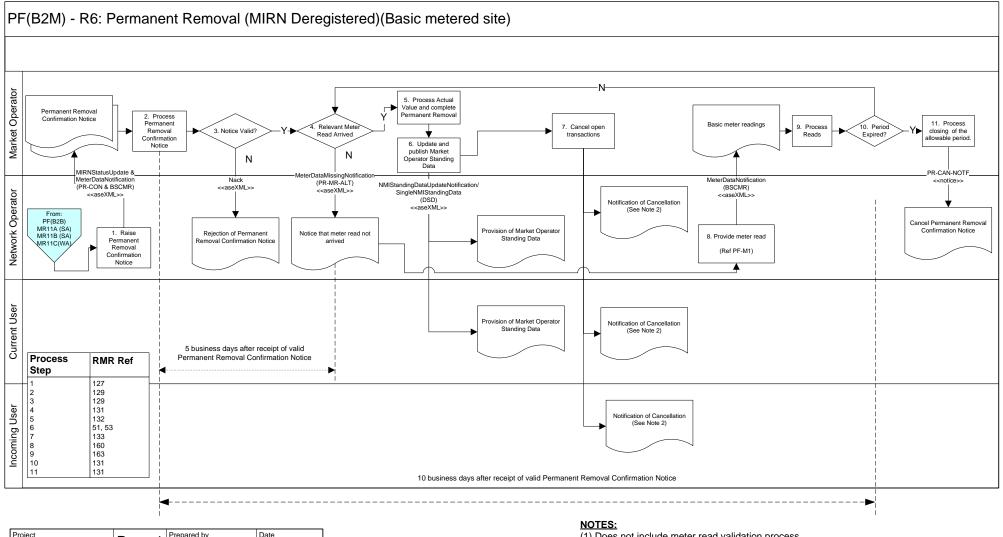


Project	Dogo 1	Prepared by	Date
Information Pack	Page 1	Market Operator	7/05/04
Process		Approved by	Date
Reconnection (Basic Metered Site)		Pending	Pending

NOTES:

 Assumes an actual, estimated, or subtituted meter reading is received.
 Same process applies for interval meters, where the only change is the type of meter reading provided at step 7.
 Assumes no other transactions (e.g. disconnection) are in progress.

PF(B2M) - R6: Permanent Removal

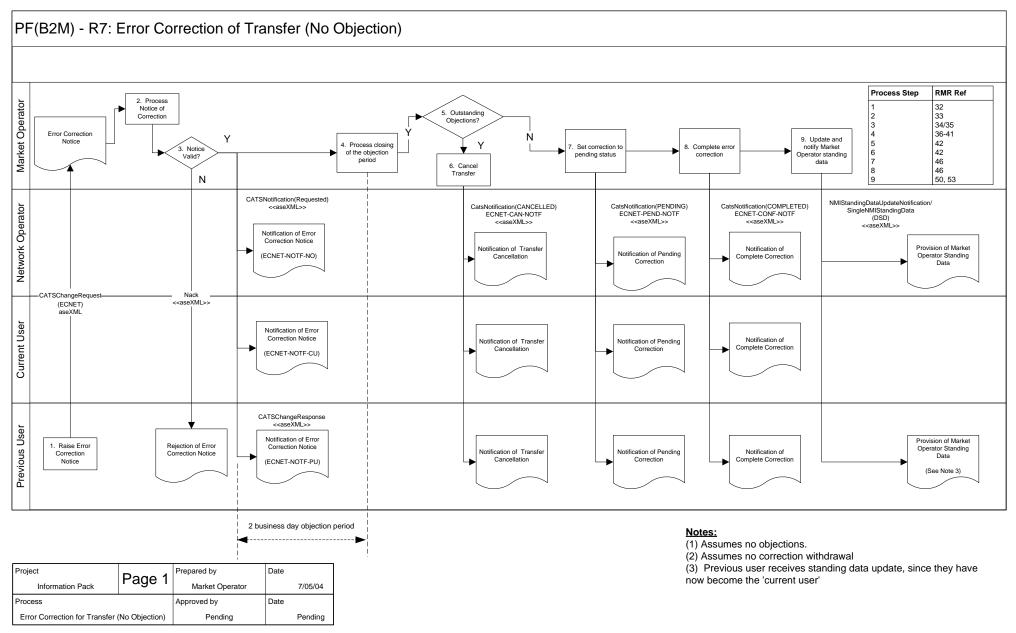


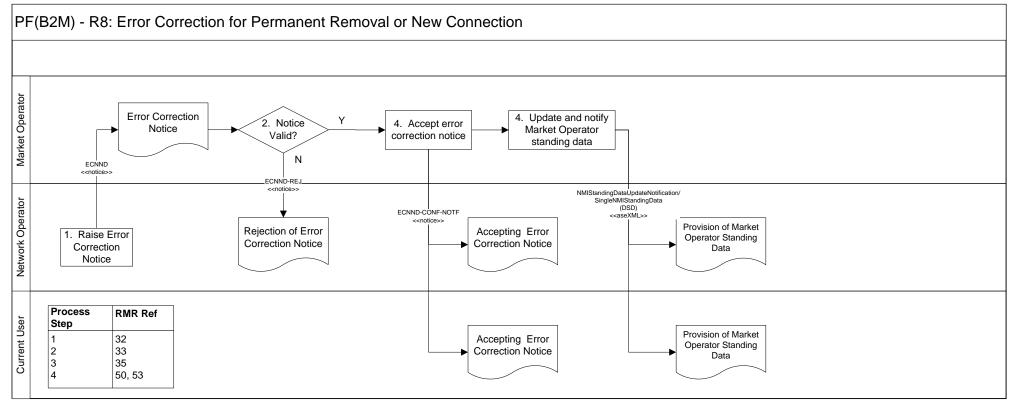
10,000	Dogo 1	r repared by	Duic		
Information Pack	Page 1	Market Operator		14/09/2005	
Process		Approved by	Date		
Permanent Removal (Basic I	Metered Site)	Pending		Pending	

Does not include meter read validation process.
 Four cancellation types:

 CATSNotification(CANCELLED); TFR-CAN-NOTF; aseXML;
 CATSNotification(CANCELLED); ECNET-CAN-NOTF; aseXML;
 DIS-CAN-NOTF; Notice;
 REC-CAN-NOTF; Notice.

PF(B2M) - R7: Error Correction of Transfer (No Objection)





PF(B2M) - R8: Error Correction for Permanent Removal or New Connection

 Project Information Pack
 Page 1
 Prepared by Market Operator
 Date

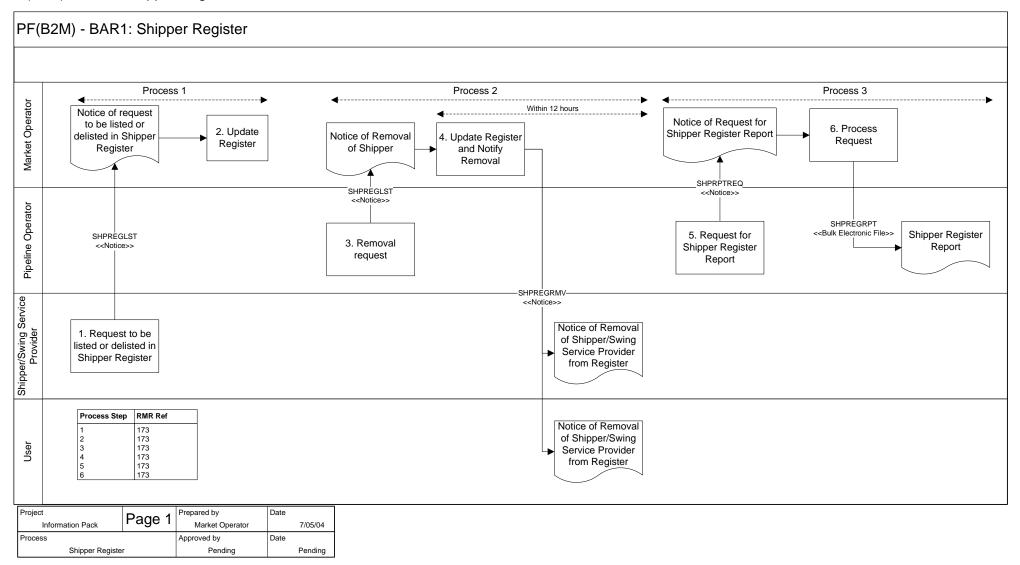
 Process Error Correction for Permanent Removal or New Connection
 Approved by Pending
 Date

NOTES:

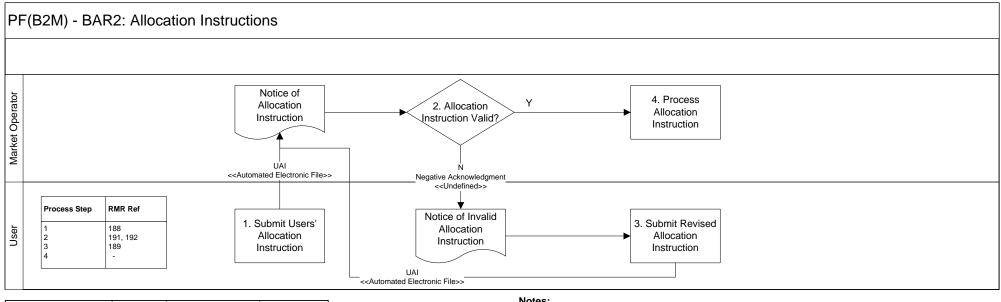
 Initiated by Network Operator via GRMS Operations Staff.
 Correction withdrawal process not shown. 4. Balancing And Reconciliation (BAR)

Balancing And Reconciliation

PF(B2M) - BAR1: Shipper Register



PF(B2M) – BAR2: Allocation Instructions



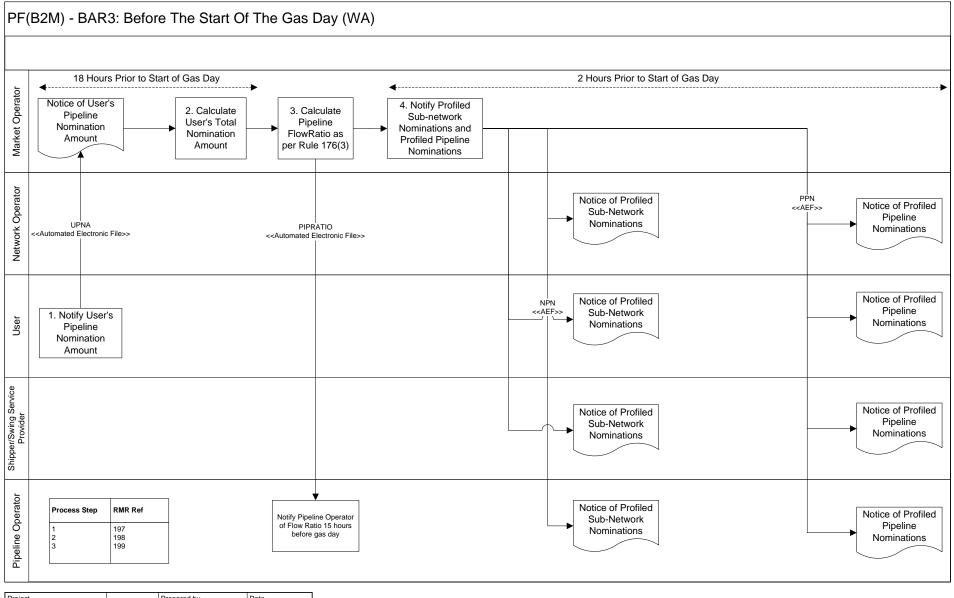
Project	Dogo 1	Prepared by	Date
Information Pack	Page 1	Market Operator	7/05/04
Process		Approved by	Date
Allocation Instructions		Pending	Pending

Notes:

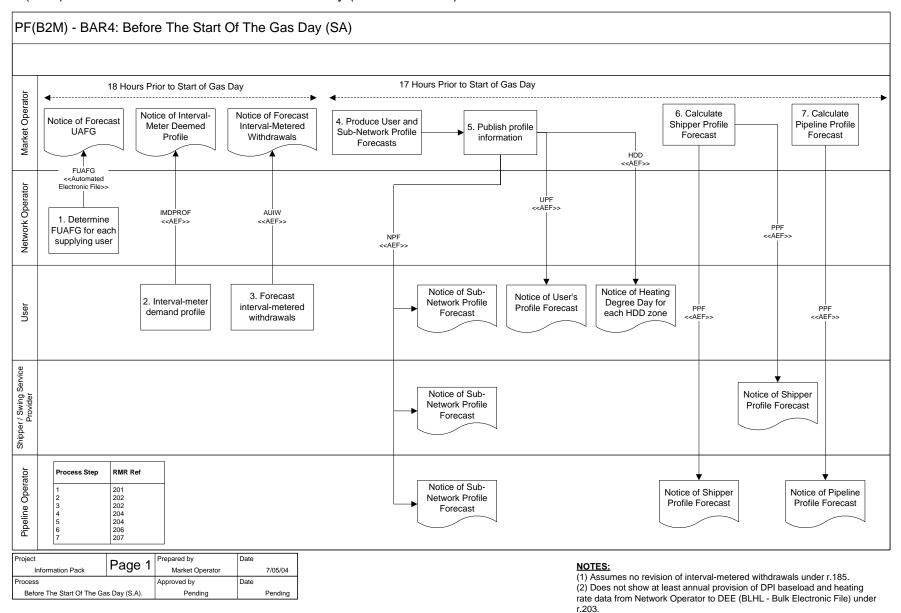
(1) Users may submit revised Allocation Instructions up to 9 hours after the start of the gas day. (2) If no valid Allocation Instruction received, REMCo to determine User's Allocation Instruction and advise of this value (as per Rule 192). The relevant transactions are UA-SHP, UAI-SUBS and NOT-UAI-USR.

(3) If REMCo determines a user's allocation instruction in accordance with Rule 192 (note (2) above), a user may still submit a revised allocation instruction subject to (note (1)) Rule189(2).

PF(B2M) – BAR3: Before The Start Of The Gas Day (Western Australia)

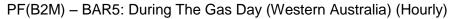


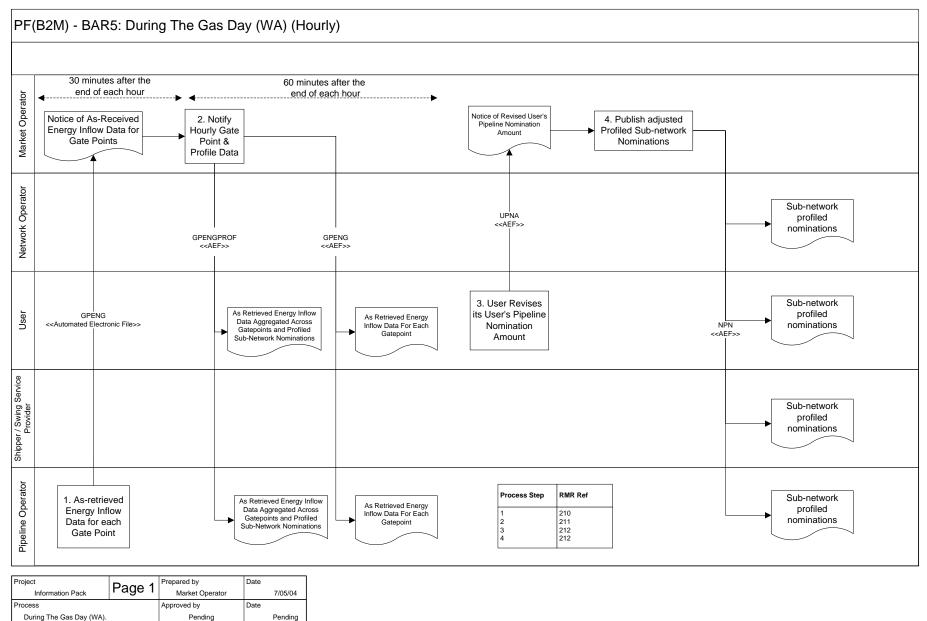
Project	Daga 1	Prepared by	Date
Information Pack	Page 1	Market Operator	7/05/04
Process		Approved by	Date
Before The Start Of The Gas Day (W.A).		Pending	Pending

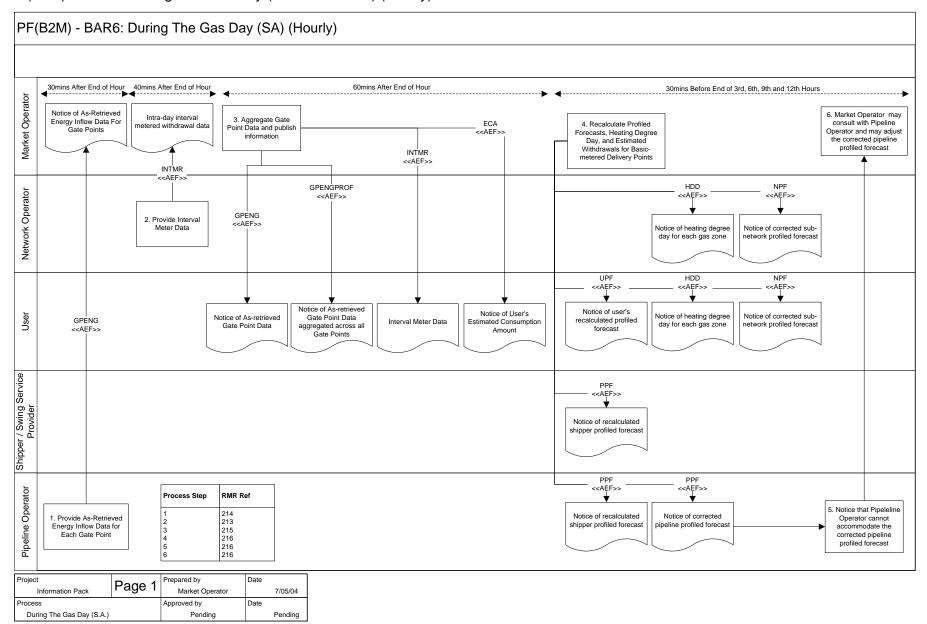


PF(B2M) – BAR4: Before The Start Of The Gas Day (South Australia)

FRC B2M Process Flows Sequence Diagrams v3.4.docx

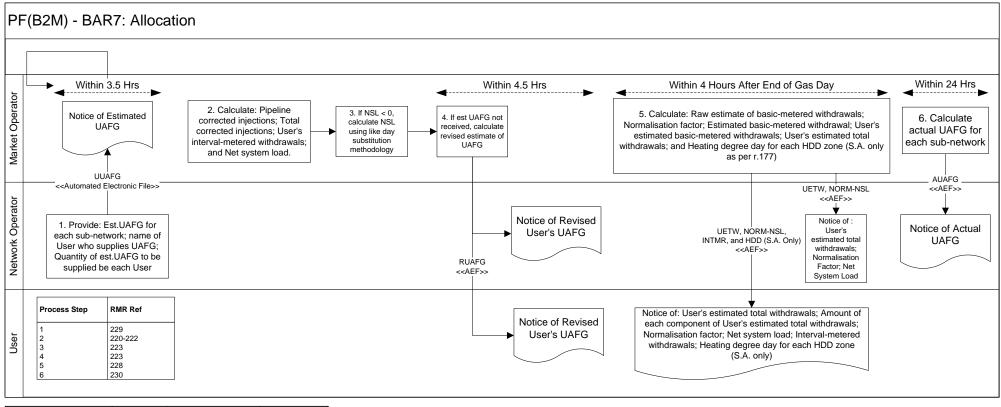






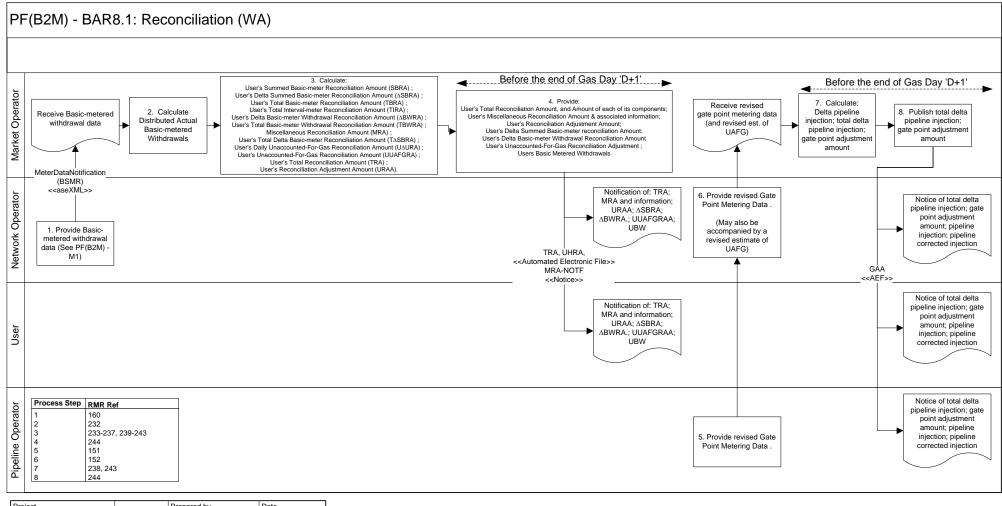
PF(B2M) - BAR6: During The Gas Day (South Australia) (Hourly)

PF(B2M) – BAR7: Allocation Allocation



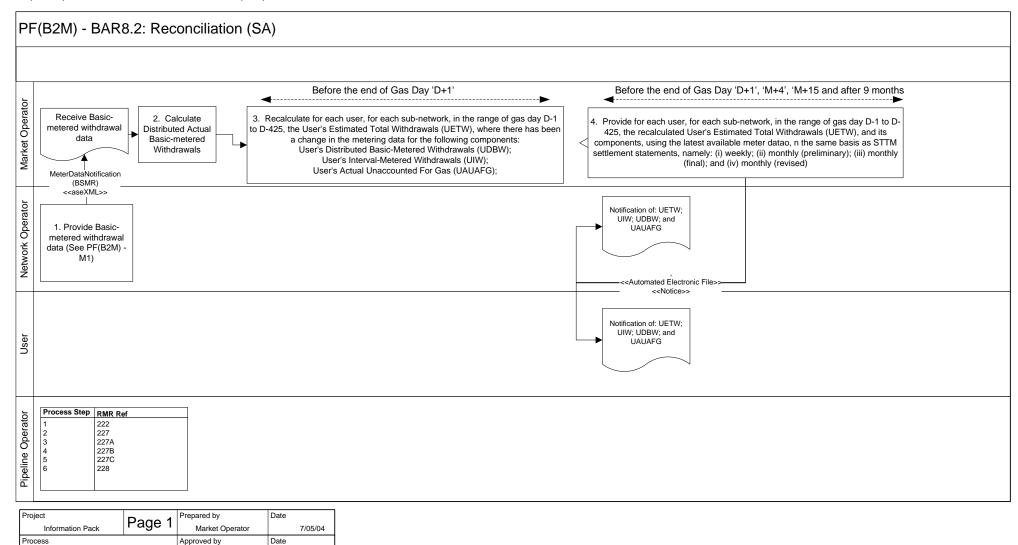
Project	Dogo 1	Prepared by	Date
Information Pack	Page 1	Market Operator	7/05/04
Process		Approved by	Date
Allocation		Pending	Pending

PF(B2M) – BAR8.1: Reconciliation (WA)



Project	Dogo 1	Prepared by	Date
Information Pack	Page 1	Market Operator	7/05/04
Process		Approved by	Date
Reconciliation		Pending	Pending

PF(B2M) – BAR8.2: Reconciliation (SA)

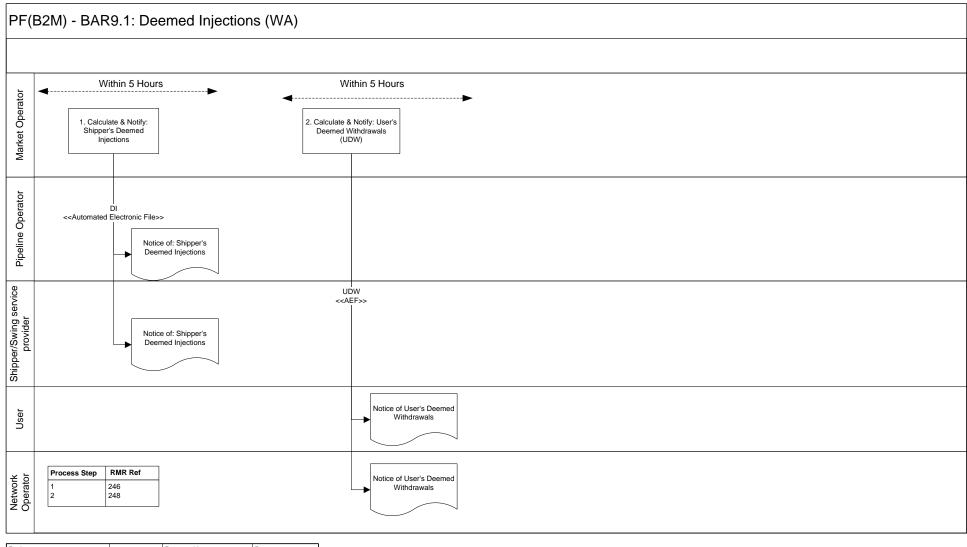


Pending

Pending

Reconciliation

PF(B2M) – BAR9.1: Deemed Injections (WA)



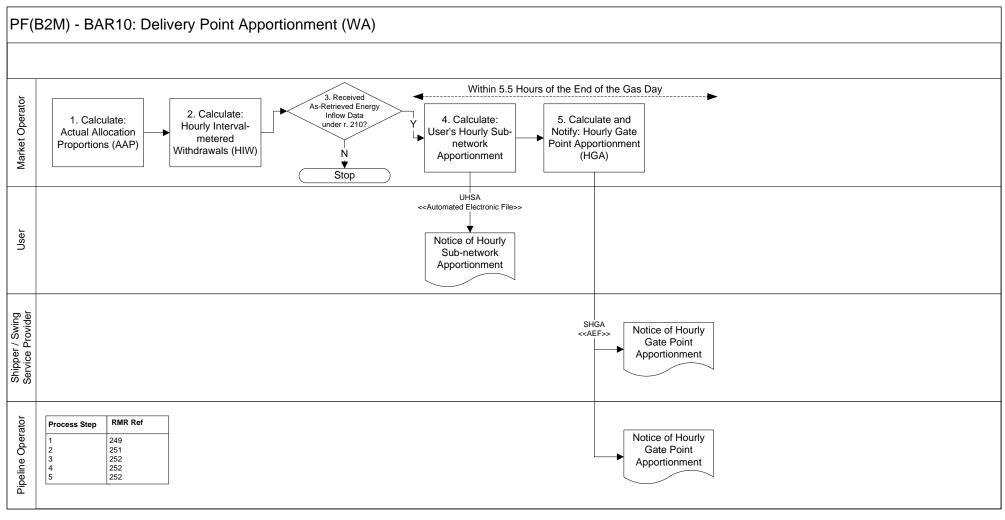
Project	Daga 1	Prepared by	Date
Information Pack	Page 1	Market Operator	7/05/04
Process		Approved by	Date
Deemed Injections		Pending	Pending

PF(B2M) – BAR9.2: Deemed Injections (SA)



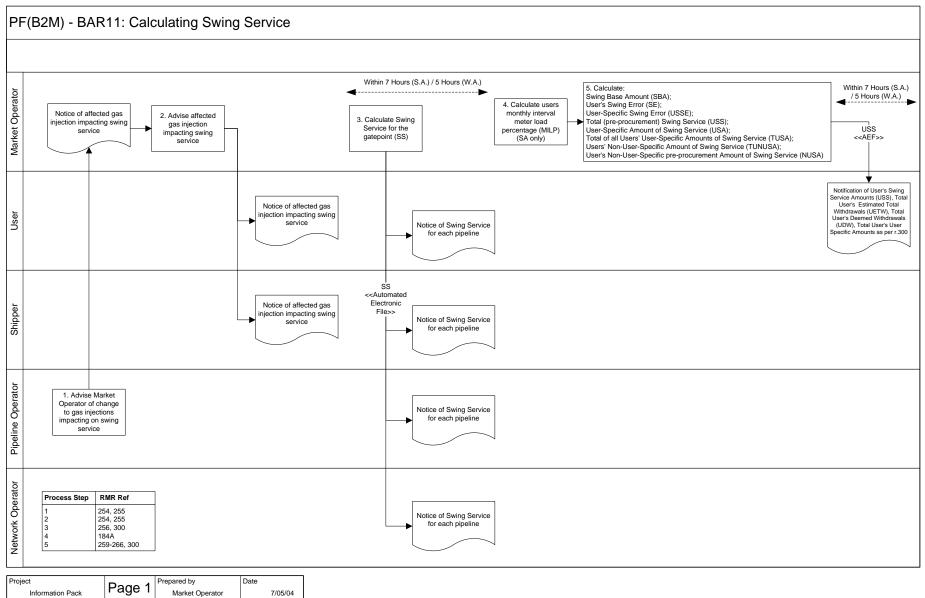
Project	Dogo 1	Prepared by	Date
Information Pack	Page 1	Market Operator	7/05/04
Process		Approved by	Date
Deemed Injections		Pending	Pending

PF(B2M) - BAR10: Delivery Point Apportionment (WA)



Project	Dogo 1	Prepared by	Date
Information Pack	Page 1	Market Operator	7/05/04
Process		Approved by	Date
Delivery Point Apportionment (WA)		Pending	Pending

PF(B2M) - BAR11: Calculating Swing Service (WA)



Approved by

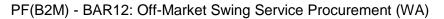
Pending

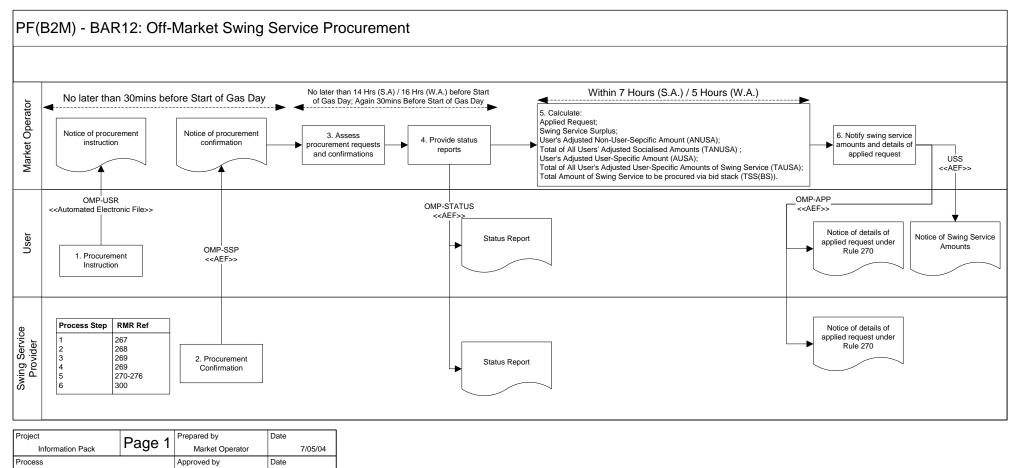
Date

Pending

Process

Calculating Swing Service



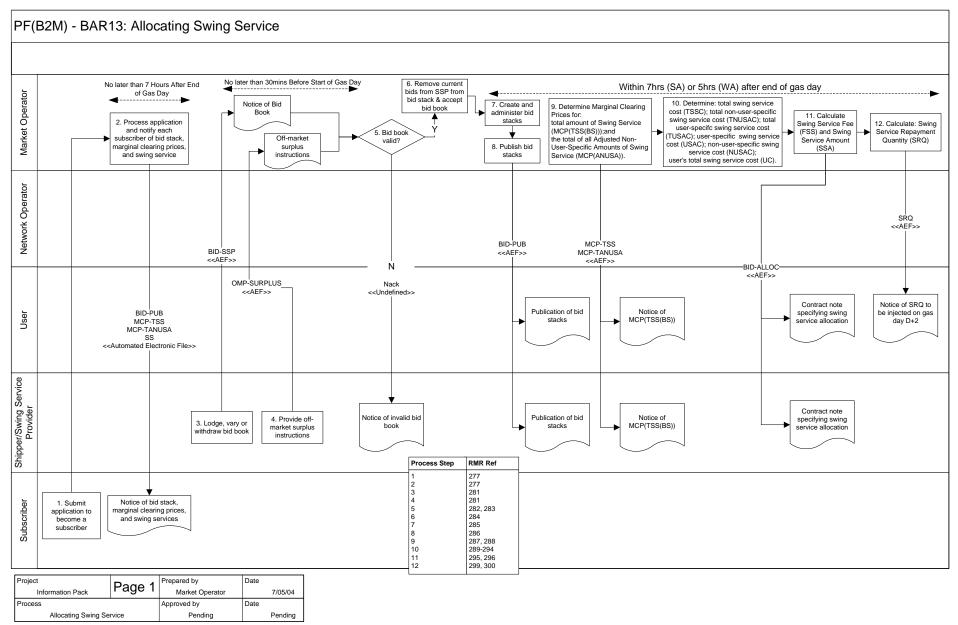


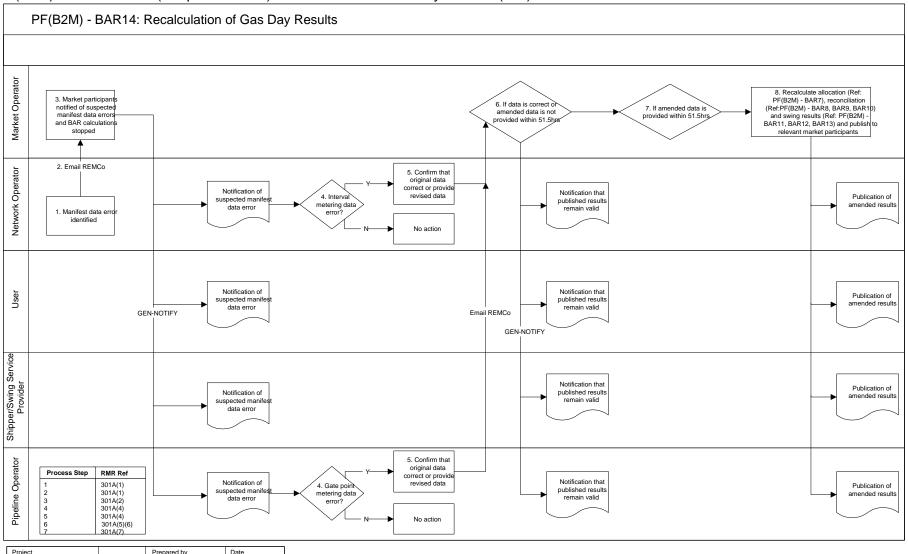
Pending

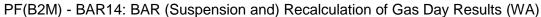
Pending

Off-Market Swing Service Procurement

PF(B2M) - BAR13: Allocating Swing Service (WA)





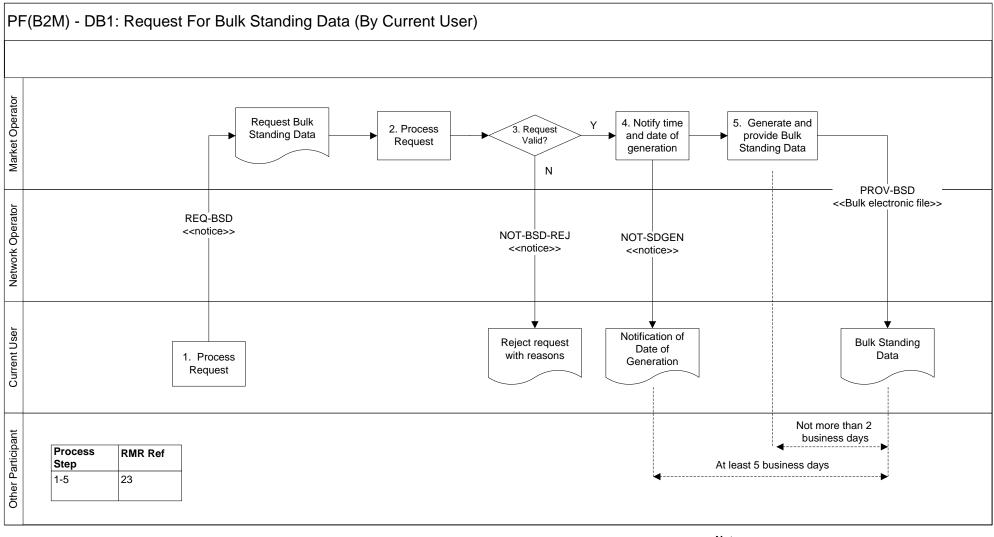


Project	Page1	Prepared by	Date	
Information Pack		Market Operator		3/11/05
Process		Approved by	Date	
Recalculation of Gas Day Results		Pending		Pending

5. Databases



PF(B2M) - DB1: Request for Bulk Standing Data (By Current User)

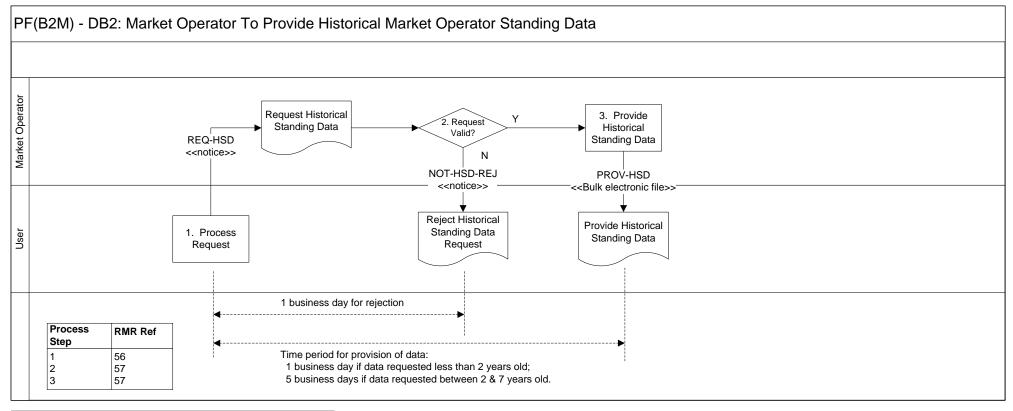


Project	Daga 1	Prepared by	Date
Information Pack	Page 1	Market Operator	7/05/04
Process		Approved by	Date
Request for Bulk Standing Data		Pending	Pending

Notes:

(1) This process applies for any participant (i.e. network operator, user) who requests standing data

PF(B2M) - DB2: Market Operator To Provide Historical Standing Data

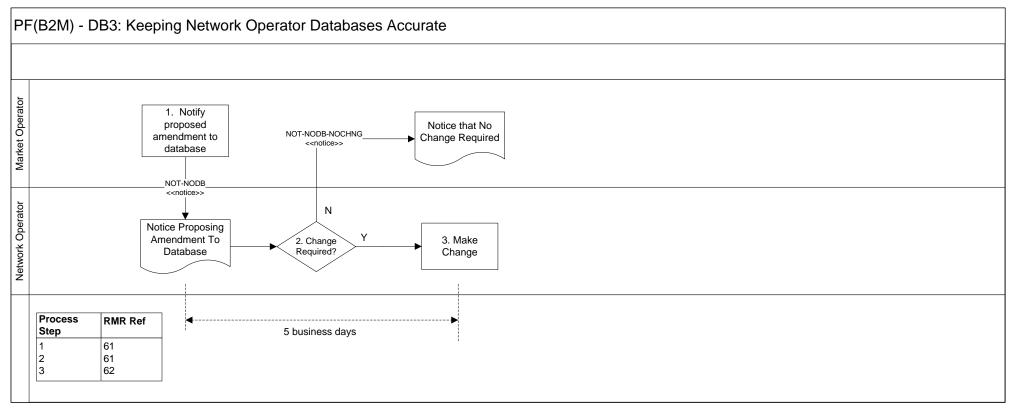


Project	Page 1	Prepared by	Date
Information Pack		Market Operator	7/05/04
Process		Approved by	Date
Market Operator To Provide Historical Market Operator Standing Data		Pending	Pending

Notes:


(1) This process applies for any participant (i.e. network operator, user) who requests standing data

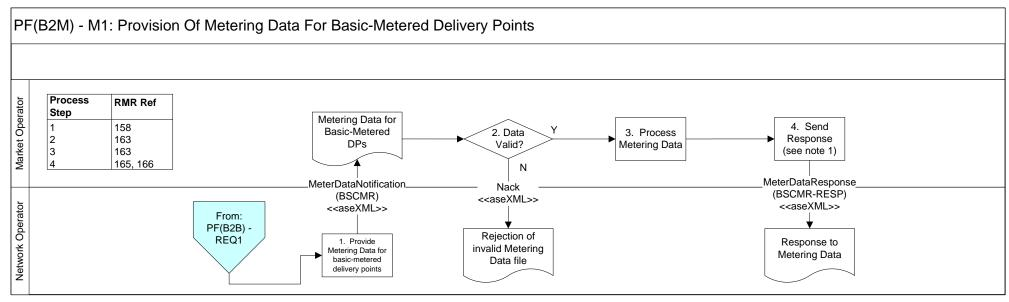
PF(B2M) - DB3: Keeping Network Operator Databases Accurate



Project	Page 1	Prepared by	Date
Information Pack		Market Operator	7/05/04
Process		Approved by	Date
Keeping Network Operator Databases Accurate		Pending	Pending

Notes: (1) Refer to PF(B2B) - DB1 6. Metering

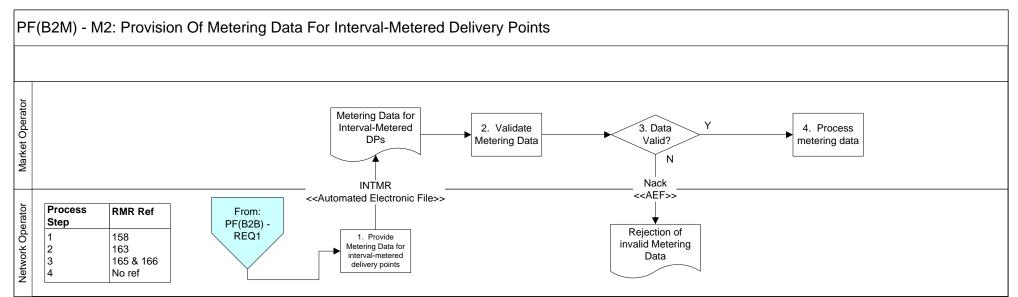




PF(B2M) - M1: Provision of Metering Data for Basic-Metered Delivery Points

Project	Page 1	Prepared by	Date
Information Pack		Market Operator	7/05/04
Process		Approved by	Date
Provision of Metering Data for Basic- Metered Delivery Points		Pending	Pending


NOTES: (1) MeterDataResponse may include entries for invalid meter readings.



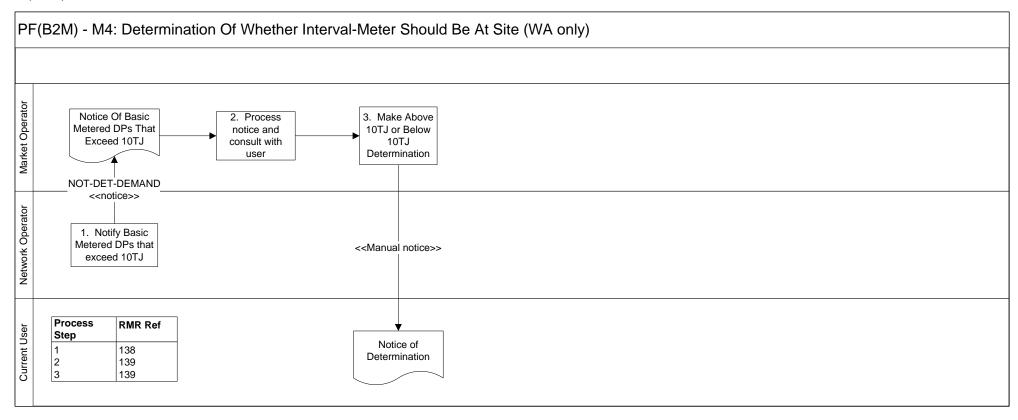
PF(B2M) - M2: Provision of Metering Data for Interval-Metered Delivery Points

Project	Page 1	Prepared by	Date
Information Pack		Market Operator	7/05/04
Process		Approved by	Date
Provision of Metering Data for Interval- Metered Delivery Points		Pending	Pending

PF(B2M) - M3: Provision Of Gate-Point Metering Data

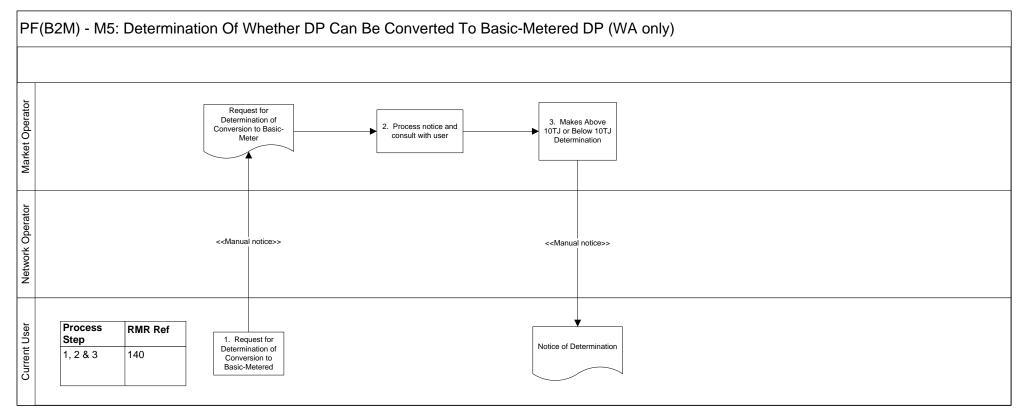


Flojeci	Page 1	Prepared by	Date
Information Pack	i uge i	Market Operator	7/05/04
Process		Approved by	Date
Provision of Gate-Point Metering Data		Pending	Pending



PF(B2M) - M4: Determination of Whether Interval-Meter Should be at Site

Project	Page 1	Prepared by	Date
Information Pack		Market Operator	7/05/04
Process		Approved by	Date
Determination of whether interval-meter should be at site		Pending	Pending

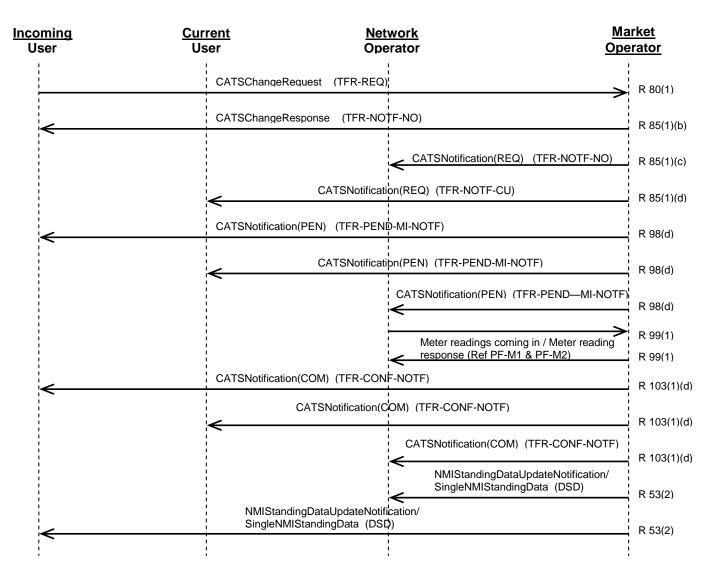


PF(B2M) - M5: Determination of Whether Delivery Point can be Converted to Basic-Metered Delivery Point

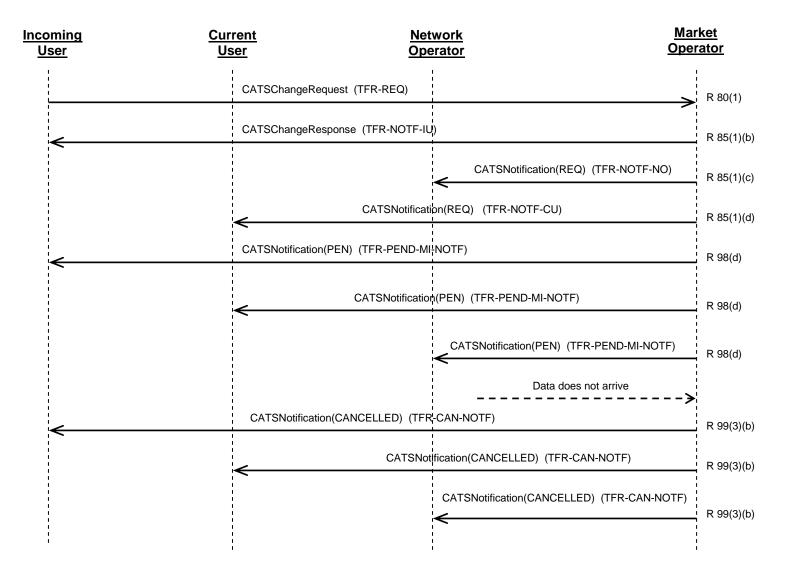
Project	Page 1	Prepared by	Date
Information Pack		Market Operator	7/05/04
Process		Approved by	Date
Determination of whether delivery point can be converted to basic-metered delivery point		Pending	Pending

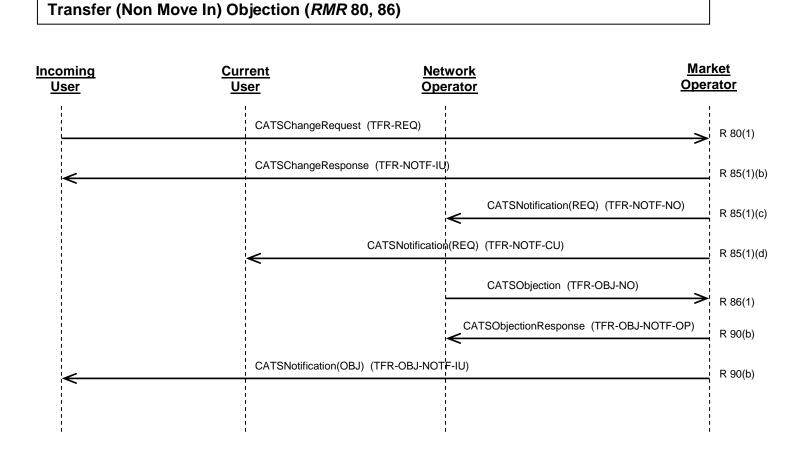
7. Appendix A Sequence Diagrams

Transfer (Move In) Clean end to end (RMR 80)



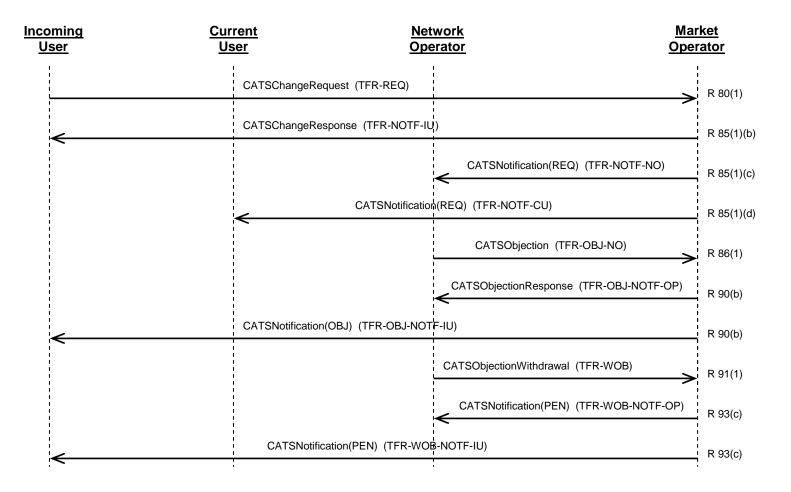
Transfer Cancel (No read/Timeout) (RMR 80, 99(3)(b))





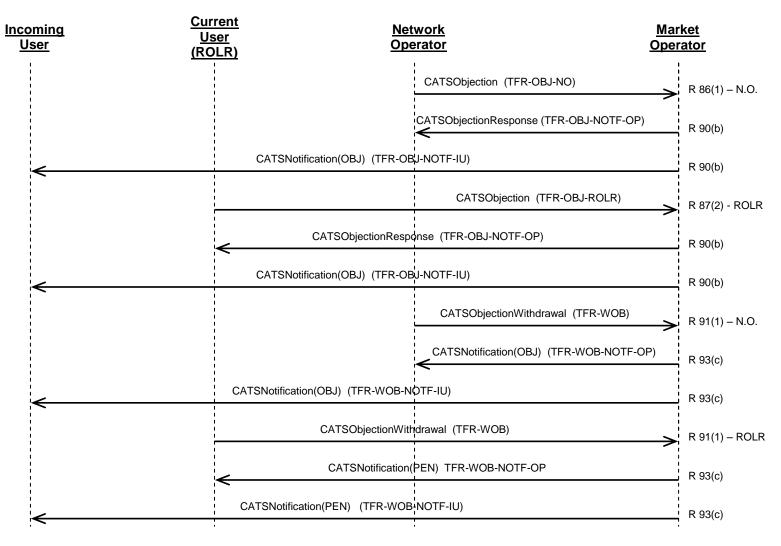
NOTE: TFR-OBJ-NOTF-IU will also contain objection data

Transfer (Non Move In) Objection Withdrawal (RMR 80, 86, 91)



NOTE: TFR-OBJ-NOTF-IU will also contain objection data

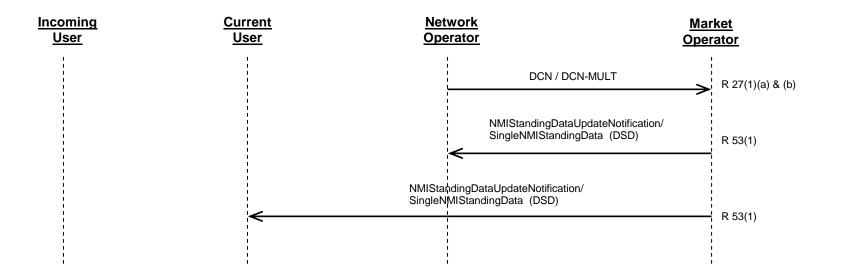
Transfer (Non Move In) Objection Multiple Withdrawals (RMR 86, 87 (ROLR), 91)



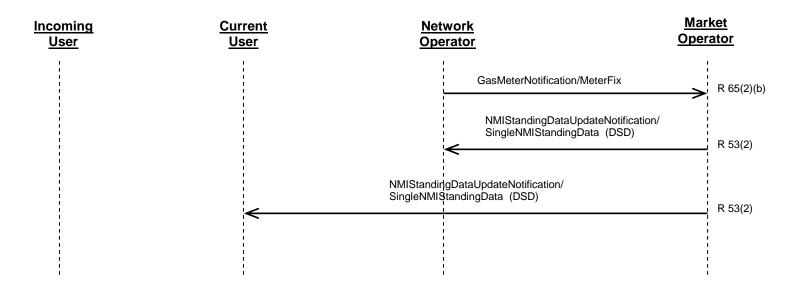
NOTE: TFR-OBJ-NOTF-IU will also contain objection data

SD(B2M) - R6: Change of Standing Data (Single/Bulk)

Change of Standing Data (Single/Bulk) (RMR 27)

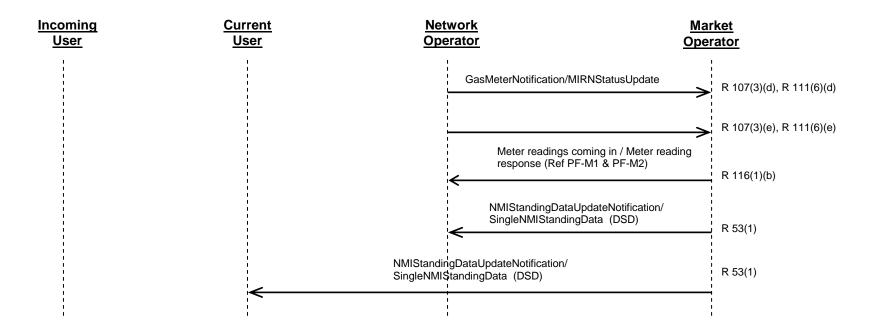


New Connection (RMR 65(2)(b))



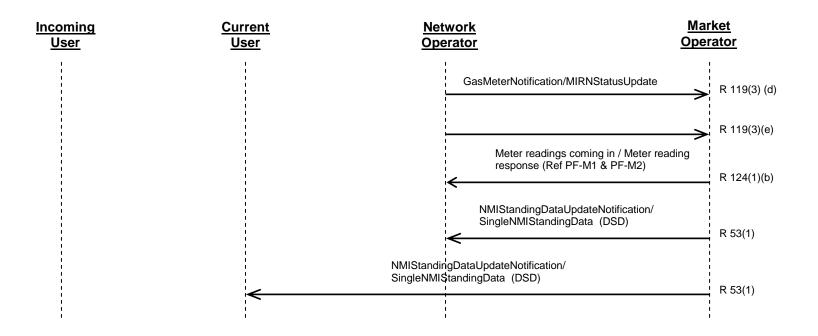
SD(B2M) - R8: Disconnection (Clean)

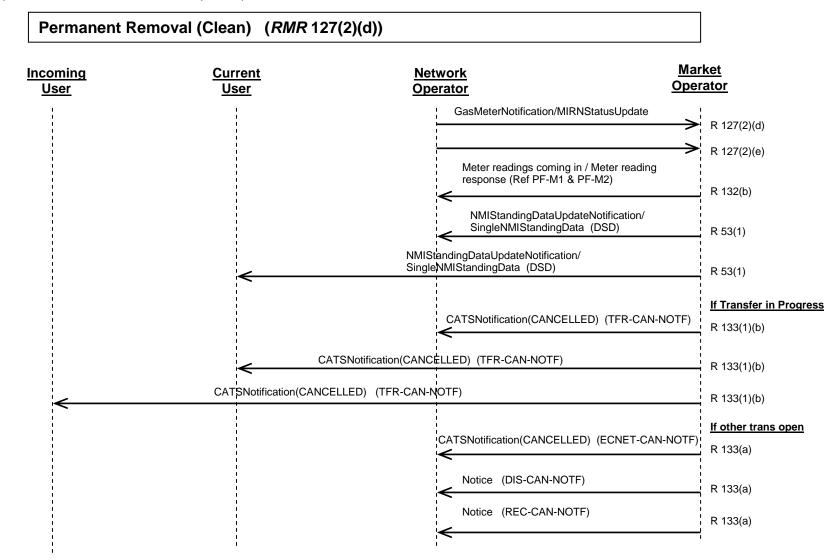




SD(B2M) - R9: Reconnection (Clean)



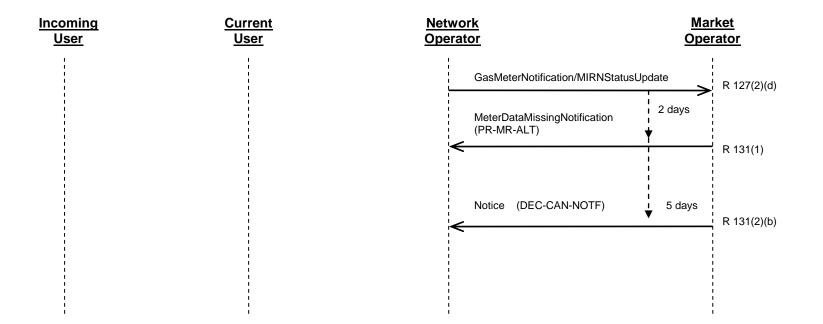




SD(B2M) - R10: Permanent Removal (Clean)

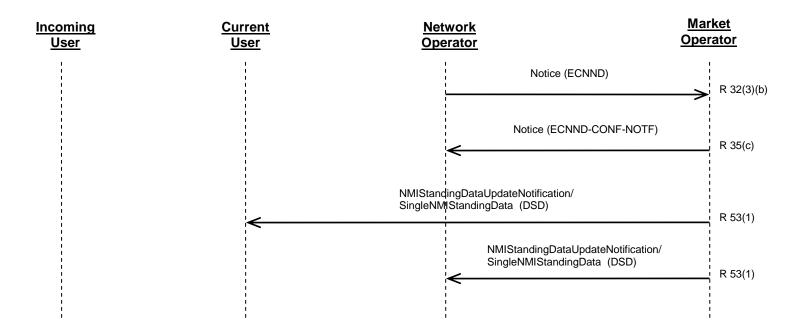
SD(B2M) - R11: Permanent Removal (Fail To Get Read)

Permanent Removal (Fail to get read) (RMR 127(2)(d) & 131(1))



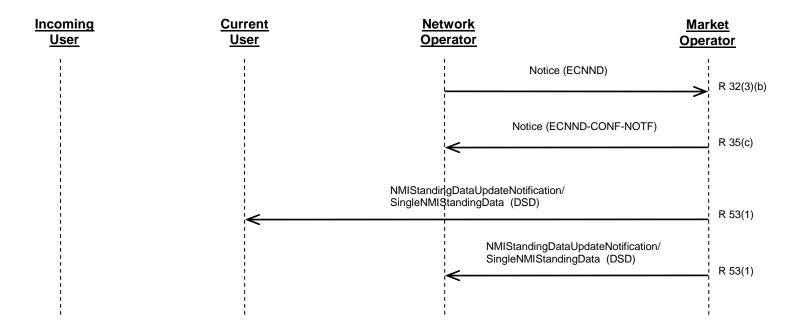
SD(B2M) - R12: Error Correction For Permanent Removal

Error Correction for Permanent Removal (RMR 32, 35 & 53)



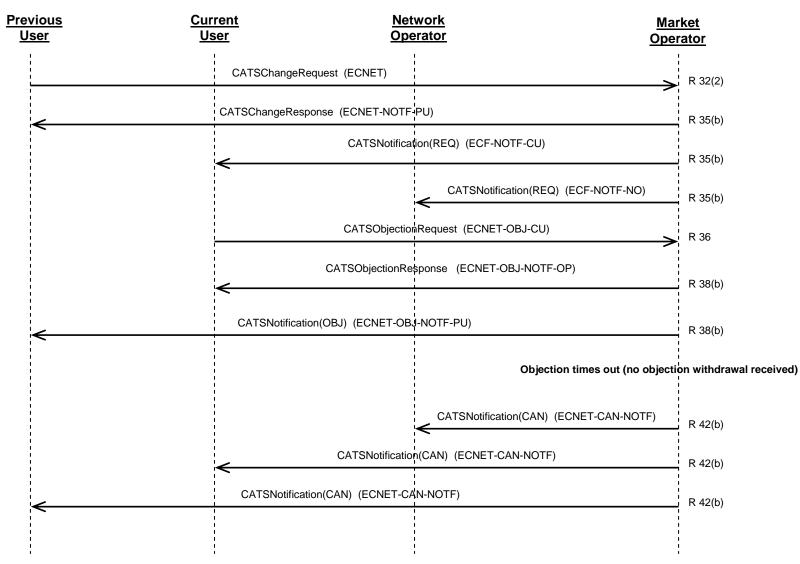
SD(B2M) - R13: Error Correction For New Connection

Error Correction for New Connection



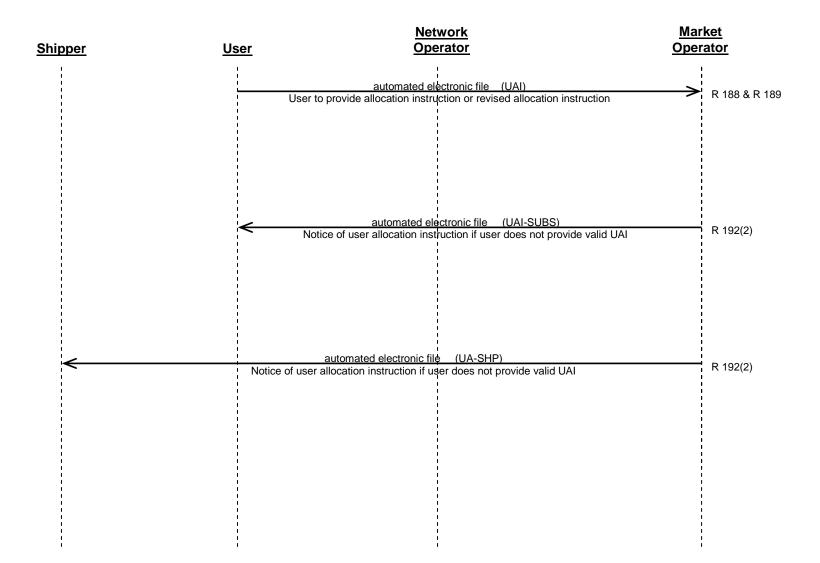
SD(B2M) - R14: Error Correction Of Transfer With Objection Received From Network Operator

Error Correction of transfer (initiated by Previous User) with Objection Received from Current User (with objection timeout)

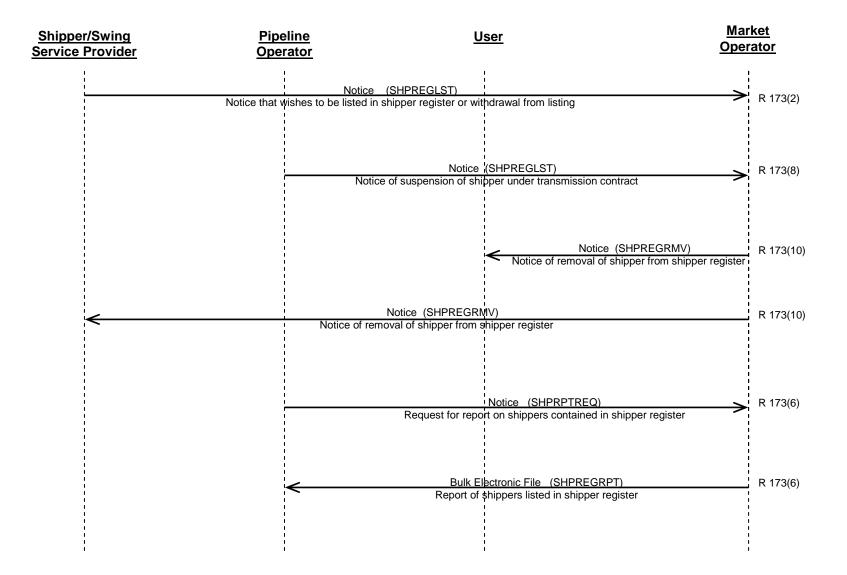


SD(B2M) - BAR2: Allocation Instructions

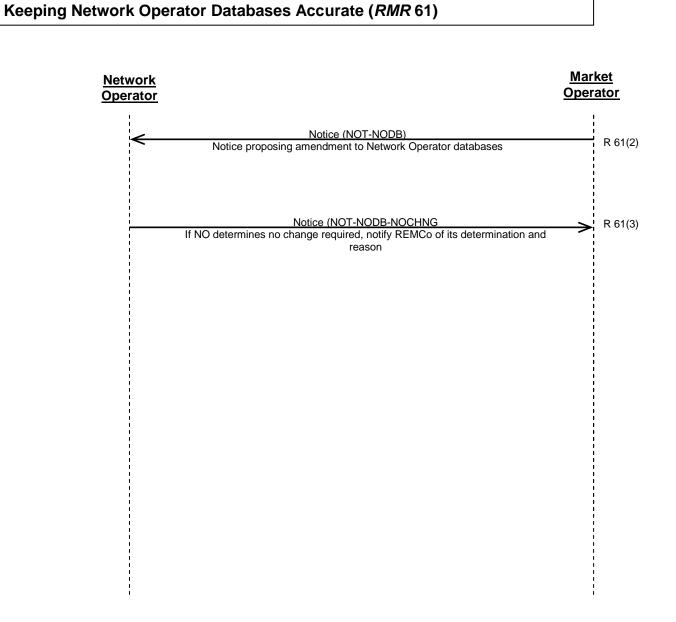
Allocation Instructions (*RMR* 184 & 188)



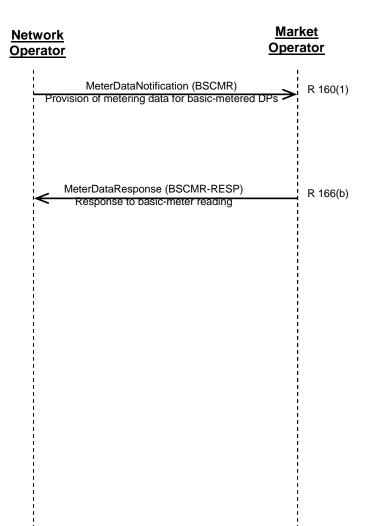
Shipper Register (RMR 173)



SD(B2M) - DB1: Keeping Network Operator Databases Accurate

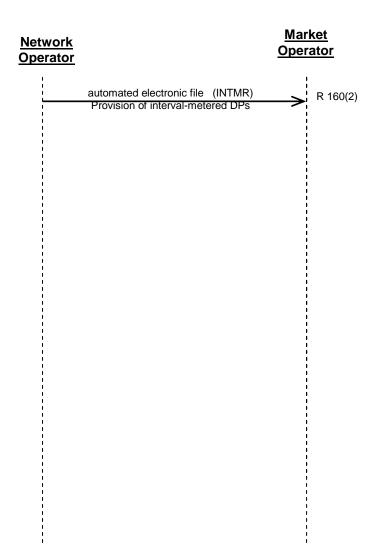






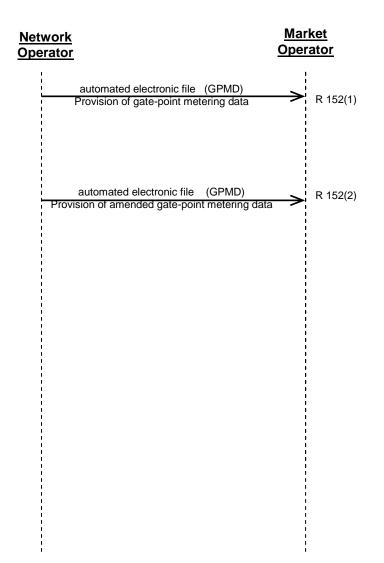
SD(B2M) - DB3: Provision Of Metering Data For Interval-Metered Delivery Points

Provision of Metering Data for Interval-Metered Delivery Points (RMR 160(2))




SD(B2M) - DB4: Provision Of Gate-Point Metering Data

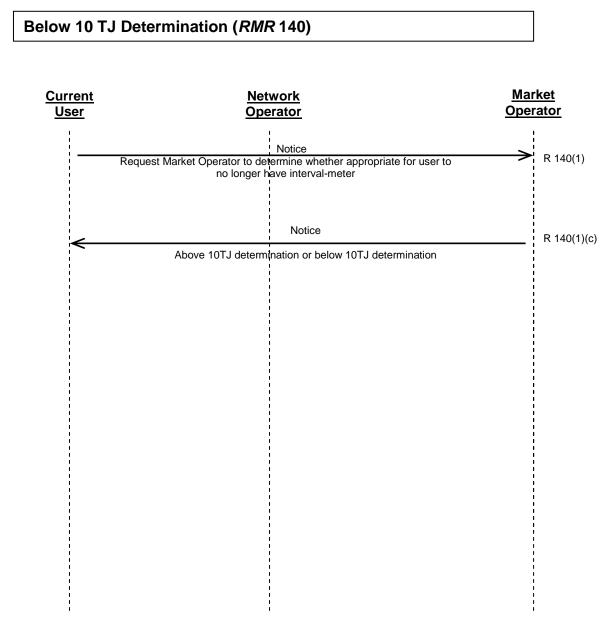
Provision of Gate-Point Metering Data (RMR 152)




SD(B2M) - DB5: Above 10 TJ Determination (WA only)



SD(B2M) - DB6: Below 10 TJ Determination (WA only)



SD(B2M) – DB7: Request For Bulk Standing Data

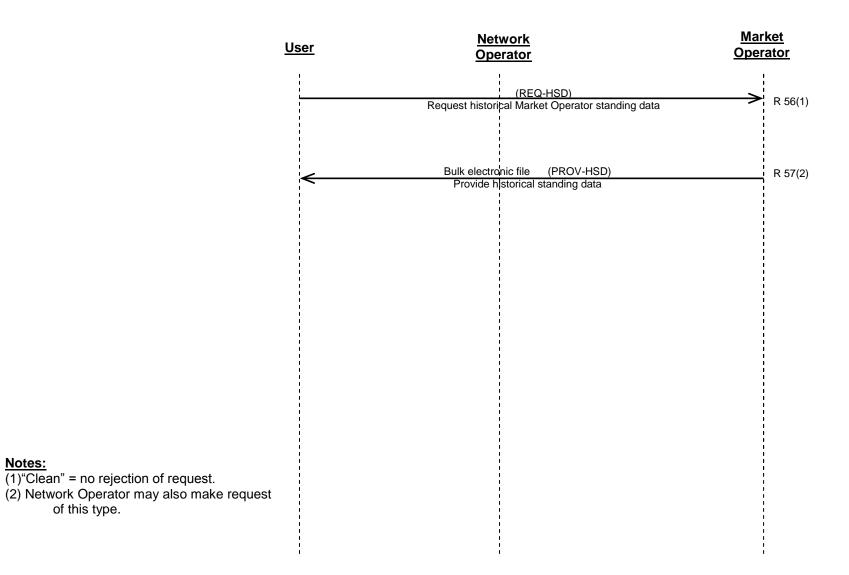


Notes:

Shows participant requested information.
Market Operator also provides quarterly.
Same process followed if Network Operator requests bulk information.

SD(B2M) – DB8: Request For Historical Standing Data (Clean)

Request for Historical Standing Data (Clean) (RMR 56, 57) (1)



of this type.

FRC B2M Process Flows Sequence Diagrams v3.4.docx